Foundations and Pre-Level 1

PL6: Present Continuous/Activities

Student Name:	Student ID Number:
Instructor:	Level: Date:
For listening, go to Tinyurl https://tinyurl.com/SDLA-listening , go to Tinyurl <a a="" href="https://tinyurl.com/SDLA-listening, go to Tinyurl <a href=" https:="" sdla-listening<="" tinyurl.com="">, go to Tinyurl <a a="" href="https://tinyurl.com/SDLA-listening, go to Tinyurl <a href=" https:="" sdla-listening<="" tinyurl.com="">, go to Tinyurl <a a="" href="https://tinyurl.com/SDLA-listening, go to Tinyurl <a href=" https:="" sdla-listening<="" tinyurl.com="">, go to Tinyurl 	

Section 1a: Listening to Activities



Listen and finish the sentences with the correct answers.



- 1. John _____ to music.
- 2. Ann her bicycle.
- 3. Sarah _____ TV.
- 4. Adela her guitar.
- 5. Suzanna and Adam _____ in the pool.

Revised on 2/4/2020

langlab@mtsac.edu

English Self-Directed Learning Activities


Language Learning Center 77-1005, Passport Rewards

PL6. Present Continuous/Activities

- 6. Paul _____ post cards.
- 7. Dmitri on the phone.

Section 1b: Is/Are Review

Directions: Write **is/are** to finish the sentences.



- 1. Sam and Nancy swimming.
- 2. Peter, Tony, and Michael _____ playing soccer.
- 3. Stephanie and Joey building a sand castle.
- 4. Ricky _____ reading a magazine.
- 5. Angel _____ listening to music.
- 6. Wendy and Carol _____ grilling.
- 7. Zoe _____ drinking water.

PL6. Present Continuous/Activities

8. Albert — eating chips.

Section 2: Activities and -ing Verbs

Directions: Write the base form of the verb and **-ing Verb** to describe the activity in the picture

eat	read	play	listen	talk	juggle

Word Bank



paint


painting
















Section 3: Writing



Directions: Use the **–ing Verbs** from Section 2 to write sentences about the people in the picture. What are they doing?

1. Lucas is painting in the park	1.	Lucas	is	painting	in	the	park
----------------------------------	----	-------	----	----------	----	-----	------

7. Rosita and Doris –

2.	Augusto and Fion
3.	Joaquin —
•	oouquin —
1	Sergio and Mara
₹.	Set gio and mara ——————————————————————————————————
5	Edalmina
э.	Edelmira
6.	Don Paco

English Self-Directed Learning Activities

Language Learning Center 77-1005, Passport Rewards

PL6. Present Continuous/Activities



Did you do a good job? Circle a face.



Good job! Now make an appointment with a tutor.

The tutor will call your name when he/she is ready.

Section 5: Practice with a Tutor!

Meet with a tutor. Give this paper to the tutor. The tutor will review your work and do dictations with you.

Dictation 1: Listen to each word or words. Spell the word or words you hear.

1.		
2.		
3.		
4.		
5.		
	ion 2: Write the sentences you hear on the l	
3		

Revised on 2/4/2020

English Self-Directed Learning Activities
Language Learning Center 77-1005, Passport Rewards

PL6. Present Continuous/Activities

Rubric for Pre-Level 1

Area of Focus	Need Practice	Good Job	Excellent Work
	••		
	(1 Point)	(3 Points)	(5 Points)
Skill: Spelling	More than 4 errors	3-4 errors	0-2 errors
Skill: Capitalization and Punctuation	More than 4 errors	3-4 errors	0-2 errors
Skill: Dictation Accuracy	Missing more than 4 words	Misses 1-3 words	0 words missing.

Total	points:	/15

*Students must receive at least 10 points to move on.

☐ Congratulations! Move on Student has successfully completed this SDLA and is ready to continue to the next.	☐ Repeat Student hasn't yet mastered this SDLA. It is recommended that the student complete it again.

Tutor Signature: ______ Date: _____

Revised on 2/4/2020

Tutor Recommendations: