Language Learning Center 77-1005, Passport Rewards

PL13. Breakfast

Foundations and Pre-Level 1

PL13: Breakfast

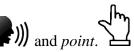
Student Name:	* Student ID Number:		
Instructor:	Level:Date:		
msu uctor.			

For listening, go to Tinyurl https://tinyurl.com/SDLA-Prelevel1. Find your **PL** number on the left and listening and video is on the left.

Section 1: Breakfast Words



Listen to the audio, repear, and point.



Next, say and record RECORD



the words below on your cell phone



Write the names in the spaces below.

- 1. Eggs
- 2. Scrambled Eggs
- 3. Egg Over Easy
- 4. Hard Boiled Eggs
- 5. Omelet

- 6. Toast
- 7. French Toast
- 8. Pancake
- 9. Waffles
- 10. Oatmeal

- 11. Bacon
- 12. Sausage
- 13. Ham
- 14. Hash Browns
- 15. Bagel and Cream Cheese

















Revised on 2/11/2020

English Self-Directed Learning Activities Language Learning Center 77-1005, Passport Rewards

PL13. Breakfast











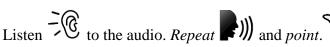
Write the name of the drinks on the lines below. The first one has been done for you

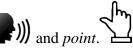
1. 2.	Eggs
3.	
4.	
5.	
6.	
7.	
8.	

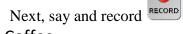
9. 10. 11. 12. 13. 14. 15.

Section 1b: Drinks

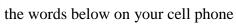














1. Coffee

2. Orange Juice

3. Milk

4. Black Coffee

5. Hot Chocolate

Revised on 2/11/2020

- 6. Tea
- 7. Hot Lemon and Water

8. Water

9. Smoothie

10. Cranberry Juice

- 11. Apple Juice
- 12. Grapefruit Juice
- 13. Coffee and Cream
- 14. Green Tea

15. Tomato Juice































Write the name of the drinks on the lines below. The first one has been done for you.

- 1. Coffee
- 2.
- 3.
- 4.
- 5.

- 6.
- 7.
- 8.
- 9.
- 10. _____

- 11.
 - 12.

- 13.
- 14.
- 15. ____

Section 2: Spelling Breakfast Words

Directions: Look at the picture and spell the word. (Try to remember the spelling. Do not look at the answers.)



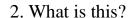
1. What is this?











3. What is this?

4. What is this?

5. What is this?

This is an ________

Directions: Look at the picture and spell the word. (Try to remember the spelling. Do <u>not</u> look at the answers.)



1. What is this?

This is _______











\circ	X X 71	. •	.1 .
2	Wha	f 18	this'

This is

_____·

3. What is this?

This is a	

4. What is this?

This is		
I h1c 1c		

5. What is this?

т	hese are			_
	nece are			
	111/20/2011/2		 -	

6. What is this?

701			
These	ara		
1111/2017	411	 $\overline{}$	$\overline{}$

Section 3: Listening

Listen to the audio and choose the *best* answer.



- 1. a. coffee
 - b. hot chocolate
 - c. omelet
 - d. black coffee
- 2. a. oatmeal
 - b. omelet
 - c. bagel
 - d. waffles
- 3. a. hot chocolate
 - b. hot water
 - c. eggs over easy
 - d. hard boiled eggs
- 4. a. cranberry juice
 - b. orange juice
 - c. tomato juice
 - d. apple juice

- 5. a. coffee
 - b. milk
 - c. coffee and cream
 - d. black coffee
- 6. a. oatmeal
 - b. scrambled eggs
 - c. sausage
 - d. hash browns
- 7. a. pancakes
 - b. French toast
 - c. bagel and cream cheese
 - d. toast
- 8. a. hot water
 - b. green tea
 - c. smoothie
 - d. water

Section 3b: Listen and Write

Listen to the audio then *spell* the words.



1		
1.		

5	
.).	

a		
,		

_	
Ή	
J.	



7. _____

8. _____

9. _____

10._____

11._____

12._____

Section 4: Like and Don't Like



Directions: Watch the video then look at the pictures and answer the questions below.

First, write the word in the space below and finish the question. Second, answer the question. The first example is done for you.









1. Do you like	scrambled eggs	9
1. DO you like		٠,

Yes, I do. (or) No, I don't.

2	. Do you like	
_		·?

3. Do y	ou like			
			_ ·?	
_				

4. Do you like	













5. Do you like	?
6. Do you like	
	 ·?
7. Do you like	·
•	·?
8. Do you like	 ∙?
	·
9. Do you like	
	<u></u> ?
10. Do you like	·
	·?

Section 5: Look and Write - Words			
Directions: Look at the pictures, speak, and write. The tutor will show you 5 pictures and			
you will write the names of the breakfast food or drink below. (Try to remember the spelling, and do <u>not</u> look at			
the answers.)			
1			
2			
3			
4			
5·			
Section 5b: Listen and Write - Questions and Answers			
Directions: Listen to the sentences and write . The tutor will read you 2 questions and 2 answers and			
you will write them on the lines below. (Try to remember the spelling, and do <u>not</u> look at the answers.)			
1. ————————————————————————————————————			
			
-			

Section 6: Feedback

Did you do a good job? Circle a face.



Good Job! Now make an appointment with a tutor. The tutor will call your name when he/she is ready.

Section 6: Practice with a Tutor!

Meet with a tutor. Give this paper to the tutor. The tutor will review your work with you.

Rubric for Pre-Level 1

Area of Focus	Need Practice	Good Job	Excellent Work
	· · ·	•••	••
	(1 Point)	(3 Points)	(5 Points)
Skill: Spelling	More than 4 errors	3-4 errors	0-2 errors
Skill: Capitalization and Punctuation	More than 4 errors	3-4 errors	0-2 errors
Skill: Dictation Accuracy	Missing more than 4 words	Misses 1-3 words	0 words missing.

Total points: ____ /15

Tutor Recommendations:

*Students must receive at least 10 points to move on.

☐ Congratulations! Move on

Student has successfully completed this SDLA and is ready to continue to the next.

☐ Repeat

Student hasn't yet mastered this SDLA. It is recommended that the student complete it again.

Tutor Signature:	Date:

