- 1. Click printer icon (top right or center bottom).
- 2. Change "destination"/printer to "Save as PDF."
- 3. Click "Save."

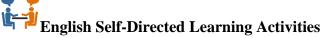




RW1. Developing an Opinion

RW1. Developing an Opinion

Student Name:	Student ID	Number:
Instructor:	Level:	Date:
	this activity, visit the LLC ESL Tutoring our SDLA number to see all the resource.	<u> </u>
people when they want to go have this problem, you can go different restaurants, bars, co about something, it is often ca	to www.yelp.com. Yelp is a website the ffeehouses, home services, and the list galled a "Review." Read the review below	ide where to go? This happens to most decide with a group. The next time you nat gives you other people's opinions abourges on. When people write their opinion
"We always eat good is Reviewed May 17, 2	n the neighborhood"	After reading this restaurant review, would you eat at this restaurant? Why or why not?
This Applebees is right down been going there since it was the food is always good. The constantly update the menu. doing it a while back. Be awar get packed and the wait could that when it is packed and the screens, everyone in the place those who are waiting have to from that, it is a good restaura	the street from our home and we have built. The young staff is usually nice and prices are very reasonable and they They used to have karaoke but stopped the that on Friday and Saturday nights it can be 30 to 40 minutes. My only complaint is the is some big sporting event on all the flat the stops eating and watches! Consequently, it wait even longer! Sports fan or not! Aside and that usually has no waiting with prompt in hot wings the best! Come check it out,	
Visited March 2014	Service	
Value Atmosphere	©©©©© Service ©©©©© Food	



Language Learning Center 77-1005, Passport Rewards

Section 2: Finding Reviews

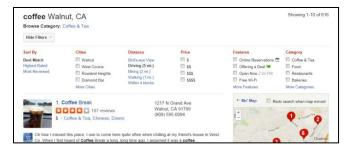
Part A: Below are step-by-step instructions on how to search for places on Yelp. Read through the steps before completing Part B.

How to Search on Yelp

- 1. Go to www.yelp.com
- 2. In the *Find* box at the top of the webpage, type *coffee* in it.
- 3. In the *Near* box next to the *Find* box, type *Walnut*, *CA* in it. The *Near* box may already have *Walnut*, *CA* typed in it. Change it to *Walnut*, *CA* if it does not.
- 4. Once you have the *Find* and *Near* boxes filled, click on the *magnifying glass* next to the *Near* box. This will start your search.

Understanding your Search Results

- 1. After you click the *magnifying glass*, your search results will appear.
 - a. **OPTIONAL:** You can filter your results based on cities, distance, price, features, and category by clicking on any of the boxes under each one. This will narrow your search, so you can get more specific results.



- 2. Each search result will display the following:
 - a. Name of the restaurant, bar, coffeehouse, home service, etc.
 - b. Stars five stars (the highest rating) to one star (the lowest rating)
 - c. The total number of reviews
 - d. Dollar sign(s) four dollar signs (very expensive) to one dollar sign (inexpensive)
 - e. The type of food or service provided
 - f. The address



Language Learning Center 77-1005, Passport Rewards

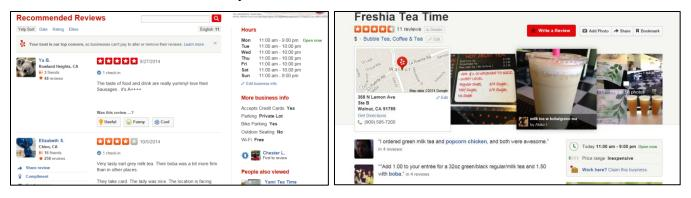
Note: People usually use the information provided with each search result to help them decide which reviews to read. For example, some people will only read about restaurants that have at least 4 stars while others will only read about restaurants that are close by in distance.

Part B: You will now search for a new place to get coffee in Walnut, CA. Use the steps above to search for a place that serves coffee. After your search results appear, choose one coffeehouse to complete the table below.

Your Coffeehouse					
Name of Coffeehouse	Number of Stars	Number of Reviews	Number of Dollar Signs	Type of Food	The Address

Section 3: Reading Reviews

After you have looked at your search results and picked a place, you'll see a page that includes more information about it including reviews from Yelpers (people who write Yelp reviews). You can browse the reviews and read those that interest you.



Now it's your turn to read some Yelp reviews!

- 1. Decide which category you want to search: restaurants, shopping, home services, etc.
- 2. Find **ONE** place that looks interesting to you using the search results you learned about in section 2.
- 3. Read **THREE** reviews about your selected place. Complete the table below using the information from the three reviews. Use only the information in the reviews. Do **NOT** include your own opinions.

Note: Reviews can be very helpful to read when trying to make a decision. In order to make a good decision about something, you can't believe EVERYTHING you read, and you want to read many reviews before you decide to go to the place.

RW1. Developing an Opinion

Yelp Research

Yelp Research					
Name of Place:	<u>Likes</u>	<u>Dislikes</u>	Overall Opinion		
	What does the reviewer	What does the reviewer	Does the reviewer		
	like about this place?	dislike about this place?	recommend this place to		
			others?		
Review 1					
Review 2					
Review 3					
	· · · · · · · · · · · · · · · · · · ·		1 1 0 0		
After reading the three rev	iews, what is YOUR overall of	opinion of this place? Will yo	ou go there in the future?		
Explain.					
-					

Section 4: Student Self-Assessment

Complete this table BEFORE meeting with a tutor.

Communication Skill	I can't do this YET.	I can do this WITH help.	I can do this WITHOUT help.	I can TEACH this to a classmate.
I can perform a Yelp search.				
I can use Yelp to search for specific information about a place.				
I can read and summarize reviews from Yelp.				
I can use the results of a Yelp search to develop an opinion about a place.				
I can discuss my opinion about a search result from Yelp.				
Here are some words I need to practice.				

Good job!

Now go to the <u>LLC Tutoring Website</u> and make an appointment with a tutor. Visit the <u>Virtual LLC</u> at the time of your appointment.

RW1. Developing an Opinion

Section 5: Practice with a Tutor!

Meet with a tutor. Share this activity with the tutor. You will talk about the reviews that you read in Section 3. Be prepared to discuss your overall opinion about the place. You may also ask the tutor any questions that you might have.

Grading Rubric

Possible Points	Need Practice	Good Job	Excellent Work
	•••	•••	
	(0-1 Point)	(2-3 Points)	(4-5 Points)
Content	Not enough information provided in responses and often does not use correct vocabulary.	Provides most important information in responses and some of the time uses correct vocabulary.	Provides all necessary information in responses and most of the time uses correct vocabulary.
Skill: Speaking	More than 6 mistakes saying words; needs guessing more than 3 times.	Not more than 5 mistakes saying words; needs guessing on 1-2 words or sentences.	Not more than 2 mistakes saying words; needs no guess about meaning.
Oral Fluency	Speaks mostly in phrases, individual words; many pauses.	Sometimes speaks in complete sentences; several pauses.	Speaks in complete sentences; a couple pauses okay.
*Students must receive at least 10 points to move on			Possible Points:/ 1

			•		
*Students must receive at least 10 points to move on			Possible Points:		
Tutor Comments:					
Congratulation	s! Keep going.	Work on this mor	e.		
You have successf	ully completed this SDLA and a	re You have not yet ma	stered this SDLA. It is		
ready to continue	to the next.	recommended that y	ou complete it again.		
Гutor Signature: _		Date:			