
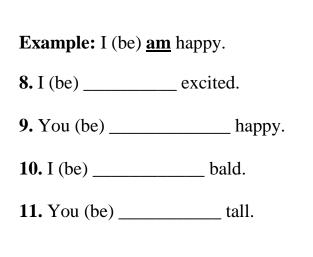


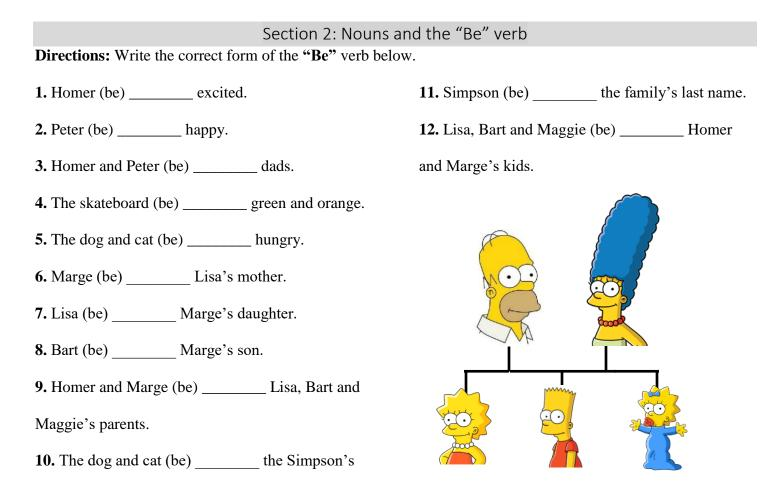


Example: You/ We/ They (be) are happy.

- 6. The Simpsons (be) _____ happy. They (be) _____ on the couch.
- 7. The Griffins (be) ______ also happy. They (be) ______ also on the couch.







pets.

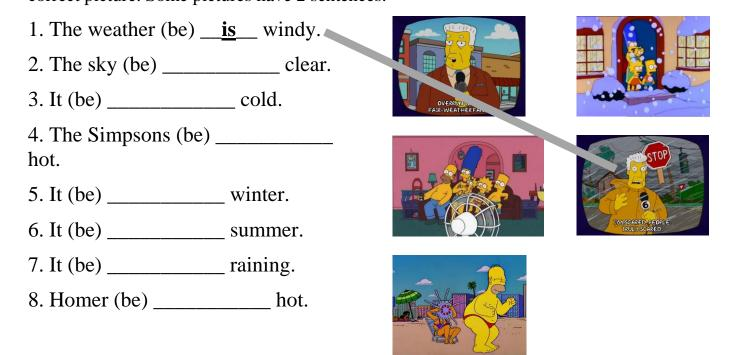
Section 3: Find the MistakesDirections: Find and fix the mistakes.Example 1: She ^ happy.
LsExample 2: I is happy.
AWL1. He from China.6. Bart and Lisa is brother and sister.2. Are happy.7. Am very cold.3. They is hungry.8. Homer Bart's father.4. The weather very hot.9. I is smart.

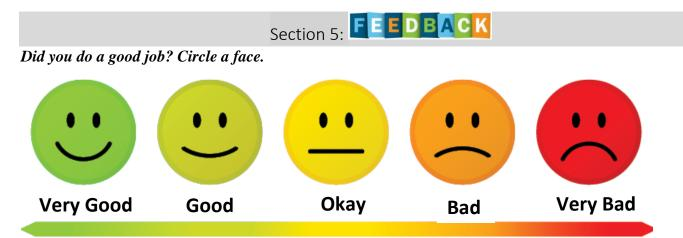
5. I not excited.

Section 4: Describing the Weather

10. I amn't thirsty.

Directions: Describe the weather using the "**Be**" verb. Then draw a line ______ to the correct picture. Some pictures have 2 sentences.





Good job? Now make an appointment with a tutor. The tutor will call your name when he/she is ready.

Section 6: Practice with a Tutor!

Meet with a tutor. Give this paper to the tutor. The tutor will review your work and do dictations with you. **Dictation 1:** Write the sentences you hear on the lines below.

1	
2	
3	
4.	

Rubric for Pre-Level 1

Area of Focus	Need Practice	Good Job	Excellent Work
			$\mathbf{\cdot}$
	(1 Point)	(3 Points)	(5 Points)
Skill: Spelling	More than 4 errors	3-4 errors	0-2 errors
Skill: Capitalization and Punctuation	More than 4 errors	3-4 errors	0-2 errors
Skill: Dictation Accuracy	Missing more than 4 words	Misses 1-3 words	0 words missing.

Tutor Recommendations:

Total points: ____/15 *Students must receive at least 10 points to move on.

□ Congratulations! Move on

Student has successfully completed this SDLA and is ready to continue to the next.

Repeat

Student hasn't yet mastered this SDLA. It is recommended that the student complete it again.