Visual Guide to GED.com

Before you get started, keep in mind that you should NOT pay for any GED Ready Practice Tests on GED.com. We will give you access to the practice tests for FREE.

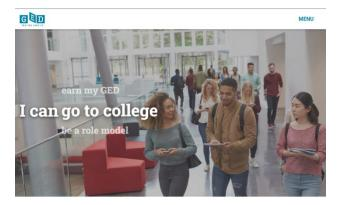
GED.com allows you to:

- Take Practice tests (which will we will provide for free) that can help determine your level of readiness for the Official tests and areas you need to study
- Schedule your Official tests (at Mt. SAC, closer to your house, or online!)
- View your Official and Practice test scores

How to Sign Up

Go to www.ged.com

Select "Sign up for your free account"



Welcome to the home of the GED® test, your official online resource to prepare for and earn your high school equivalency diploma.



Complete the Student Sign Up (or choose "Log In" if you have an existing account)

- Enter your email (either your Mt. SAC email or your personal email)
- Create a password
- Click on "Sign Up"
- Fill in all of the necessary information.

When it asks if you are interested in attending GED classes, select "yes"

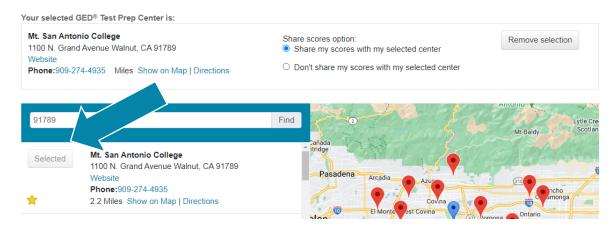


Enter "91789" as the zip code for your search area and select Mt. San Antonio College

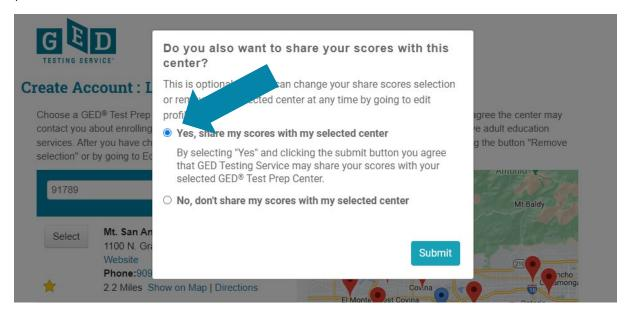


Local GED® Classes

Choose a GED® Test Prep Center to get expert help preparing for the test. By choosing a center, you agree the center may contact you about enrolling in their program. Choosing a center is optional and is not required to receive adult education services. After you have chosen a center, you can remove or change your center at any time by clicking the button "Remove selection" or by going to Edit Profile.



Select "yes, share my scores with my selected center". If you don't choose this option, we cannot provide you with free Practice tests.



When it asks "Tell us why you're here today", please choose "I'm just browsing".

- If you choose "Schedule a GED test" it will have you start the OFFICIAL test registration process
- If you choose "Take the official practice test" it will prompt you to pay for the practice tests, which you SHOULD NOT do as we will provide them to you for EREE!
- By selecting "I'm just browsing", you can avoid many confusing steps.

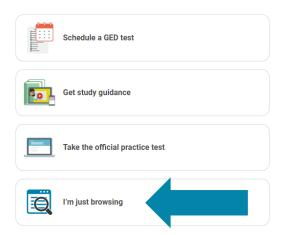
When it asks when you want to take your test, please select "in six weeks"

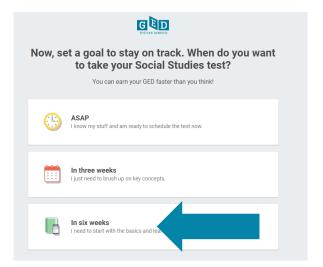
If you choose "ASAP" or "In three weeks" it will ask a
lot of questions about scheduling official tests that
you can avoid by choosing "in six weeks"

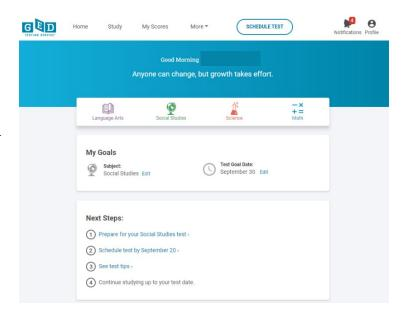
You're done! You will see your dashboard and can explore the options there.

Just a reminder to NOT pay for GED Ready Practice tests! We will provide them to you... see the next page for info on how to access your Practice tests.

Tell us why you're here today

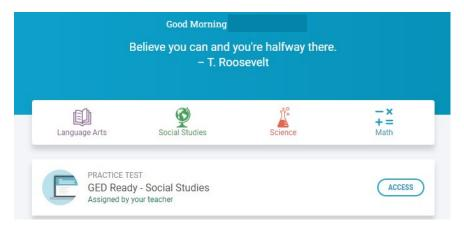






How to Access Your GED Ready Practice Tests

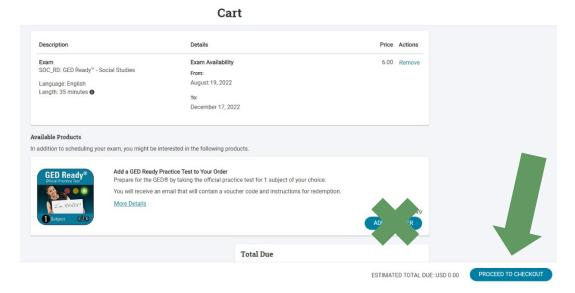
We will unlock your tests within 1 business day of your account creation (or the first day of the semester if it's a break between sessions). The test will appear on your dashboard.



You will then agree to the GED Testing Service policies

GED Testing Service	policies
Cancellation Policy	
If you want to cancel your G	SED Ready practice test and request a refund, call customer service before you begin any testing at +1-877-392-6433.

The test will show up in your Cart as \$6.00, but the Total Due will be \$0.00. If the Total Due is more than \$0.00, please email us and we can check into it (dnecke@mtsac.edu or rkatoch@mtsac.edu). Do NOT purchase the optional "Add a GED Ready Practice Test to Your Order" option.



Once you have taken the Practice test, Donna (your instructor) will email you to set up a meeting to review your score report and create your learning plan.