

### MT. SAN ANTONIO COLLEGE 2021-2022 Adopted Plan and Budget

### TABLE OF CONTENTS

	<u>Page</u>
President's Message	1
2021-22 Adopted Budget Overview	6
Mission, Vision, and Core Values	10
Total FTES History	11
Full-Time Equivalent Students (FTES) History - Chart	12
Summary of Regular Positions Included in the 2021-22 Adopted Budget	13
2020-21 Analysis of Adopted Budget to Actuals	14
2020-21 Adopted Budget Versus 2020-21 Actuals - Changes to the Fund Balance	15
2021-22 Adopted Budget Assumptions	
Ongoing Revenue Budget Assumptions	18
Ongoing Expenditure Budget Assumptions	19
One-Time Revenue and Expenditure Budget Assumptions	20
Revenue-Generated Accounts Budget Assumptions	21
2021-22 Unrestricted General Fund Budget - Chart	22
Budget and Actuals Comparison History - Unrestricted General Fund	23
Comparisons of 2020-21 Expenditure Budget and Actuals,	
and 2021-22 Budget - Unrestricted General Fund - Chart	30
Actual Revenues, Expenditures, and Fund Balance (Reserve) History	
Unrestricted General Fund - Chart	31
Summary of Fund Balances - All Funds	32
2021-22 Interfund Transfers	35
Total Computational Revenue (TCR)	36
2019-20 Student Centered Funding Formula	37
2020-21 Student Centered Funding Formula	38

	<u>Page</u>
2021-22 Student Centered Funding Formula	39
2021-22 New Management and Classified Positions	40
2021-22 Immediate Needs – Ongoing	42
New Resource Allocation Phase 10 – 3 Years - Ongoing Operating Expenses	43
2020-21 Purchases in Progress	44
2020-21 Carryover Budgets to 2021-22	47
New Resources Allocation Requests, Phase 1 – 12	48
Immediate Needs - One-Time	68
2021-22 Positions Funded with One-Time Funds - Unrestricted General Fund	69
2021-22 One-Time Savings from Frosted Positions and Positions Temporarily Funded with HEERF	Funds.70
Revenue-Generated Accounts - Carryover Budgets from 2020-21	71
2021-22 New Positions Funded with Restricted Funds	
Instruction, Student Services, and Administrative Services	84
2021-22 Adopted Budget by Org Number (Fund 11 and 13 Combined)	86
Unrestricted General Fund (Fund 11 and 13 Combined) Revenues	94
Unrestricted General Fund (Fund 11 and 13 Combined) Expenditures	95
Unrestricted General Fund – 11 Revenues	96
Unrestricted General Fund – 11 Expenditures	99
Unrestricted General Fund - Revenue-Generated – 13 Revenues	101
Unrestricted General Fund - Revenue-Generated – 13 Expenditures	104
Restricted General Fund - 17 Revenues	106
Restricted General Fund - 17 Expenditures.	111
Child Development Fund - 33	113
Farm Operation Fund - 34	116
Health Services Fund - 39	118

	<u>Page</u>
Capital Outlay Projects Fund - 41	120
Capital Outlay Projects/Redevelopment Fund - 43	123
Bond Anticipation Notes (BAN) Construction Fund - 44	125
Bond Construction Series 2013A Fund - 45	127
Bond Construction Series 2015C Fund - 46	129
2017 Bond Anticipation Notes (BAN) Construction Fund - 47	131
2019 Bond Anticipation Notes (BAN) Construction Fund - 48	133
Bond Construction Series 2019A Fund - 49	135
Associated Students Trust Fund - 71	137
Student Representation Fee Trust Fund - 72	140
Student Financial Aid Trust Fund - 74	142
Scholarship and Loan Trust Fund - 75	145
Other Trust Funds - 79	147

### MT. SAN ANTONIO COLLEGE

### 2021-22 Adopted Budget

### President's Message

On July 12, 2021, Governor Newsom signed the State budget. The COVID-19 public health emergency has resulted in enormous hardships for families, businesses, and government agencies at all levels and caused a sudden downturn in the economy in the second quarter of 2020 that was reflected in the 2020-21 state budget. The enacted 2021-22 budget reflects a substantial economic recovery since that sudden decline, with an increase of approximately 18% in General Fund spending compared to 2020-21. The budget focuses on investments to support California's families, businesses, schools, and colleges that have not yet recovered from the pandemic.

The Proposition 98 minimum guarantee is estimated at \$93.7 billion, with community colleges' funding at \$9.9 billion for the 2021-22 fiscal year. This is a slight decrease when compared to 2020-21, but a \$1.3 billion or 15% increase when compared to 2019-20.

For California Community Colleges, the 2021-22 budget includes an increase of \$765 million in ongoing funds and an increase of \$2.5 billion in one-time funds compared with 2020-21. The state budget recognizes the need for community colleges recovery by investing in key areas of student need such as one-time direct grants, housing, other basic needs support, workforce training, and diversity equity and inclusion programs; colleges will have the resources to help with enrollment outreach and retention, which will support the transition out of the pandemic. The proposed increases for community colleges in the enacted budget include the following:

### Ongoing Increases:

- \$371.2 million for SCFF 5.07% COLA;
- \$100 million for Full-time Faculty Hiring;
- \$24 million for SEAP;
- \$20 million for EOPS;
- \$30 million for Umoja, Puente, MESA, and Rising Scholars;
- \$42.4 million for Strong Workforce program;
- \$30 million to support integrated basic needs centers;
- \$30 million to support mental health services;
- \$29.2 million for COLA for CalWorks, Campus Childcare, DSPS, EOPS, Apprenticeships, Adult Education, and Mandated Cost Block Grant programs;
- \$23.6 million for SCFF 0.5% Enrollment Growth;
- \$15 million to expand Apprenticeship Initiative;
- \$10.6 million to invest in online education ecosystem and infrastructure;
- \$10 million for part-time faculty office hours;
- \$10 million to support Rising Scholars program;
- \$8 million to cover increased cost for broadband access provided by CENIC;

- \$5.8 million for dreamer resource liaisons support;
- \$4 million to implement library services platform;
- \$1.3 million to support Historically Black Colleges and Universities (HBCU) transfer;

### One-time Increases:

- \$1.5 billion to repay deferrals in apportionment payments from 2020-21;
- \$511 million for deferred maintenance;
- \$115 million to expand zero-textbook-cost pathways;
- \$100 million for students basic needs related to food and housing insecurity;
- \$100 million to support retention and enrollment strategies;
- \$90 million to increase part-time faculty office hours;
- \$50 million to support continued implementation of Guided Pathways;
- \$20 million to provide culturally competent faculty professional development;
- \$20 million to implement equal employment opportunities best practices;
- \$20 million to support collaboration with California Workforce Development Board Initiatives;
- \$10 million to accelerate competency-based education;
- \$10 million to implement common course numbering;
- \$10 million to fund LGBTQ+ student support centers;
- \$5.6 million to support implementation of AB1460 and anti-racism initiatives;
- \$2.5 million to provide instructional materials for dual enrollment students; and
- \$1 million to modernize the California Community College Registry

Mt. SAC ended the fiscal year with a \$3,220,451 general fund surplus of revenues over expenditures and a \$65,180,667 fund balance for the 2020-21 fiscal year or 28.93%. This is due to a positive variance of \$17,839,450 when compared to the 2020-21 Adopted Budget fund balance of \$47,341,217. The difference is due to increases of unbudgeted revenues of \$7,690,659 and unexpended budget line items of \$10,148,791.

The most significant unbudgeted revenues are comprised of a \$1,033,541 increase in the 2019-20 SCFF, \$2,460,468 increase in the 2020-21 SCFF, \$760,184 for 2020-21 SCFF Deficit Recovery, and \$3,452,680 increase in the Revenue Generated accounts due to Indirect Cost and Revenue Loss Recovery from HEERF funds.

The unexpended line budget items are due to vacancies for permanent faculty, classified, and management positions with a positive variance of \$3.8 million; call-back time for essential workers not expended as a result of changes in HEERF regulations for \$2.4 million; STRS/PERS Trust Reimbursement not transferred for \$2 million; OPEB Contribution of \$6.5 million; a positive variance in departmental operating budgets of \$7.1 million; Student Fees forgiveness not previously budgeted for \$1.4 million; and \$2.7 million in Revenue Generated Accounts not expended.

Although the 2021-22 budget for community colleges is favorable, it is important to remember that colleges continue to have major increases in operating expenses primarily due to increases in rates for the Public Employee Retirement System (PERS) and State

Teacher's Retirement System (STRS) pension obligations in the coming years and possible shortfalls in State revenues that heavily rely on highly volatile State income tax collections from capital gains. There is also a concern due to the increase in COVID-19 cases, as a result of the Delta variant that could threaten the economy. Given these circumstances, the College needs to continue planning carefully to be prepared to meet the challenges ahead. Therefore, our collaborative work to have a safe environment for our students and employees must continue so that we can keep our campus open, increase enrollment, and maintain Mt. SAC's fiscal health and stability.

We are again fortunate to end the fiscal year with a strong fund balance (reserves) due to the fiscal prudence of the College. Mt. SAC's history of healthy fund balances and the efficient use of resources paid off as we navigated through the negative impacts of the 2020-21 State budget. The College's financial position moving into the recovery is strong, setting up to effectively manage the 2021-22 State budget. Mt. SAC will have to be very strategic in how to use the funds that are coming to us and help students progress to higher education or get employed in well-paying, skilled professions. For Mt. SAC's enrollment recovery and growth, there is a potential for expansion of dual enrollment that we have not tapped as yet. In addition, new State funding will continue to help us retain students and close the equity gap in student success. The new Federal immigration policy is also a factor in that Mt. SAC is well positioned to serve these new Californians. Particularly important is our case management model (social services model) to expand that outreach and service to students in need by working with faculty to refer students to support and assistance; keeping students on campus will help with engagement and retention.

Soon after the pandemic began through now, the College was awarded Higher Education Emergency Relief Funds (HEERF) totaling \$118.4 million. The College has been consistently investing these funds. \$47.7 million is totally dedicated to student emergency grants to help them pay for housing, food, and other essentials. The remaining funds have been and will be invested in laptops, hot spots, personal protective equipment, instructional materials and equipment, faculty training, compensation of essential workers, revenue loss recovery, student fee reimbursements, campus safety operations, contact tracing, mental health services, COVID-19 vaccines, and COVID-19 testing services. Furthermore, in order to engage our students, Mt. SAC has invested HEERF and College funds to provide subsidized bus transportation and parking permits, and has forgiven student debt.

Because the College is still under Emergency Conditions, the budget for 2021-22 is built using the same level of FTE funding earned with the first principal apportionment for 2019-20 SCFF. This preserves the same level of FTE funding in the Student Centered Funding Formula. However, Emergency Conditions do not apply to the Student Centered Funding Formula components of Supplemental and Success allocations. Therefore, adjustments have been made to reflect a preliminary estimate that includes decreases in supplemental metrics of Pell grants and Promise waivers, as well as in success metrics. The funding rates of the SCFF metrics have been adjusted to include a 5.07% COLA. The revenues have been increased by \$8,871,700, which accounts for the increases in metric funding

rates and the decreases in counts of SCFF performance metrics. The SCFF also includes a 0.5% Revenue Deficit factor which amounts to \$1,042,322. The budget does not include enrollment growth. The budget provides funding increases for staffing, operating expenses, instructional capacity, and investments for an equitable and inclusive recovery.

Mt. SAC's greatest strength is its people! Increasing employee compensation continues to be one of my personal goals. As such, the budget includes \$113,416 ongoing health and welfare increases due to changes in tiers primarily to cover family plans, and \$4,596,255 ongoing increase to reflect a 2.31% increase in salaries and benefits to all employee groups and the faculty contract.

This increase has been approved by the Board of Trustees for the faculty. The College has reached agreement with the Management, and it is expected that the Board of Trustees will approve this agreement on September 8, 2021. Agreements with the Confidential, CSEA 262, and CSEA 651 are pending. Progress on reaching consensus with these employee groups is steady and positive.

The State Budget does not include funding for CalSTRS and CalPERS employer contribution rates relief and there are still substantial increases in State pension costs and in operating expenses on the horizon. Mt. SAC has been preparing to hedge against future obligations with the establishment of the Section 115 Mt. San Antonio College STRS/PERS irrevocable governmental trust and has in investments more than \$13.4 million for employer's pension obligations. Due to additional one-time revenues and the unused budgeted expenditures, the College did not need to withdraw the \$2 million from the Trust in the 2020-21 fiscal year. The College continues to have solid plans to cover our OPEB Trust outstanding debt and made an investment of \$6.5 million in the 2020-21 fiscal year. The College will make another investment of \$3.5 million in the 2021-22 fiscal year. The OPEB Trust has \$92.7 million on investments as of June 30, 2021.

Due to the passage of Measure GO in November 2018, the College recently issue bonds receiving proceeds of \$275 million. These funds will be primarily utilized on the Student Center, Athletics Projects, Technology and Health, Campus Store and Instruction Offices, and School of Continuing Ed. These investments will further Mt. SAC's high-quality academics and affordable education and help our local students to transfer to 4-year universities and obtain high skill, high wage, and high demand jobs.

Included in the budget are Unrestricted General Fund ongoing revenues of \$225,382,802, and Unrestricted General Fund ongoing expenditures are estimated at \$229,432,525. This leaves a projected budget deficit of \$4,049,753. However, the College's actual results have consistently performed better than budgeted due to underspending and conservative budget assumptions.

This budget includes the 10% reserves mandated by Board Policy. The College will continue working collectively to protect and maintain fiscal stability by developing a strategic plan that will take us through the following two fiscal years. Fortunately, the College received federal aid and additional state funding. Dealing with the uncertainty of

the COVID-19 Pandemic is one of my primary concerns. Once again, Mt. SAC is ready to tackle this challenge and will prioritize activities that contribute to the recovery while providing a safe campus for the staff and students, access to quality programs and services to our students, supporting equity, and fair compensation for our faculty and staff. The 2021-22 proposed budget continues to have an excellent level of detail and transparency, which will assist in developing a meaningful and productive dialogue among all constituencies and will serve Mt. SAC well as we search for solutions to help manage the budget.

Having our first graduation face-to-face at the new Hilmer Lodge Stadium, with a record of 5,258 Associate Degrees, marked the beginning of our return to campus. We were extremely excited to see our students achieving their goals and into a new journey! This would had not been possible without the support of all of you – the Community, Board of Trustees, Faculty, Staff, Management, and our students. Similarly, your spirit of dedication, collaboration, and commitment to our students had made possible the return to campus. There are not enough words to say THANK YOU! Especially because it has been extremely stressful dealing with the COVID-19 Pandemic and the recent news of the Delta variant. Therefore, to keep our community safer as we expand in-person classes and services, Mt. SAC is requiring all students and employees ON CAMPUS to be vaccinated OR test negative for COVID-19 each week. I want you to know that I care about each of you and appreciate your work to keep this campus running. Our students, our local community, and our economy depend on us. We are in the right track, and working together, we will continue doing great work to serve our students and community. MT. SAC IS BACK!

William T. Scroggins, Ph.D. President & CEO Mt. San Antonio College

### MT. SAN ANTONIO COLLEGE

### 2021-22 Adopted Budget Overview

Title 5 of the California Code of Regulations requires that community college districts use budgets to monitor expenditures as part of sound fiscal management. The budget is also a management tool used to document and monitor the fiscal plan for the College. Prior to the end of the fiscal year, each California community college is required to prepare and submit a tentative budget for the Board of Trustees' approval. The College brought the tentative budget to the Board of Trustees for approval in June.

### **Ending Fund Balance**

The College ended the fiscal year with a \$3,220,451 general fund surplus of revenues over expenditures and a \$65,180,667 fund balance for the 2020-21 fiscal year or 28.93%. This is due to a positive variance of \$17,839,450, when compared to the 2020-21 Adopted Budget fund balance of \$47,341,217. The difference is due to increases of unbudgeted revenues of \$7,690,659 and unexpended budget line items of \$10,148,791.

The most significant unbudgeted revenues are comprised of a \$1,033,541 increase in the 2019-20 SCFF, \$2,460,468 increase in the 2020-21 SCFF, \$760,184 for 2020-21 SCFF Deficit Recovery, and \$3,452,680 increase in the Revenue Generated accounts, due to Indirect Cost and Revenue Loss Recovery from HEERF funds.

The unexpended line budget items are due to vacancies for permanent faculty, classified, and management positions with a positive variance of \$3.8 million; call-back time for essential workers not expended as a result of changes in HEERF regulations for \$2.4 million; STRS/PERS Trust Reimbursement not transferred for \$2 million; OPEB Contribution of \$6.5 million; a positive variance in departmental operating budgets of \$7.1 million; Student Fees forgiveness not previously budgeted for \$1.4 million; and \$2.7 million in Revenue Generated Accounts not expended.

### Revenues

The College receives revenue from a variety of sources. Each source may dictate the basis upon which the revenue is allocated or earned, how it may be spent, and the continuing availability of the revenue.

State revenue available to community colleges is dictated by Constitutional Amendments and enabling legislation. Proposition 98 provides specific procedures to determine a minimum guarantee for annual K-14 funding. The original legislation, enacted in 1988-89, specifying a split between K-12 and community colleges, allocating approximately 11% to community colleges, has been suspended since 1992-93, with community colleges receiving less than the statutory 11%. When the amount of funding, which would normally flow through to the community colleges is short (for whatever reason, but primarily due to a property tax or enrollment fee shortfall), our funding is "deficited."

Contrary to what one might expect in the opposite circumstance, when there is a "surplus," colleges are not allowed to keep the additional property tax or enrollment fee revenues.

Based on legal requirements and State projections of total revenues available in the coming year, the Legislature and the Governor ultimately determines an amount to be provided for community colleges. Projecting a college's revenue based on statewide allocations involves many dynamic factors and complications. Of significance is the concept of "prior period adjustments," whereby a college does not know for certain what its revenue was for the prior fiscal year until February of the subsequent fiscal year. In the First Period Apportionment Report (P-1), normally received in February, corrections made to the prior year may also modify the current year's base revenue. What eventually happens depends upon not just Mt. SAC's enrollment, success metrics, supplemental metrics, and State funds budgeted for community colleges, but also on the actual enrollment, success metrics, and supplemental metrics of all California community colleges.

Mt. SAC's main source of revenue comes from a combination of property taxes, enrollment fees, State apportionment, and the Education Protection Account (EPA), which equals Mt. SAC's total available revenue. Districts' State aid is reduced by one dollar for each dollar received from the EPA, local property taxes, and enrollment fees. The EPA was created in November 2012 by Proposition 30 and has been amended with Proposition 55 in November 2016. Proposition 55 extends the temporary personal income tax increases enacted in 2012 for 12 years or until December 2030.

In 2021-22, colleges will receive growth funding based on the growth formula as mandated by SB 860. The primary factors of this growth formula are: 1) The number of people within a district's boundaries who do not have a college degree; and 2) The number of people who are unemployed, have limited English skills, who are in poverty, or who exhibit other signs of being disadvantaged, as determined by the Chancellor's Office, within a community college district's boundaries.

Apportionment revenues are calculated based on the Student-Centered Funding Formula (SCFF), effective since the fiscal year 2018-19. The formula uses three allocations. The first portion is the Base allocation, which primarily includes average counts of credit FTEs of the current budget year, prior year, and prior prior year. The base allocation also includes a basic allocation, noncredit, CDCP, and Special Admit FTEs. The basic allocation is establish on the number of colleges and comprehensive centers. The Noncredit, CDCP (Enhanced Noncredit Career Development and College Preparation), and Special Admit Credit FTEs are funded at full rates. The second portion is the Supplemental allocation, which includes counts of low-income students or students that receive Pell grants, Promise grants, and Nonresident tuition exemptions. The third portion is the Student Success allocation, which includes counts of outcomes in the form of certificates, degrees, and transfers with premiums for outcomes of low-income students. The counts include the average of the three years starting with the prior year going back two more years. All average counts are multiplied by established rates. Cost-of-living adjustment (COLA) is applied to these rates. The combination of the base

allocation, supplemental allocation, and student success allocation results in the Total Computational Revenue or TCR.

In accordance to the enacted 2019-20 Budget Act, the funding rates for the Student Centered Funding Formula (SCFF) were based on a 70/20/10 percent split for the base, supplemental, and student success allocations. These rates were recalculated and established by the Chancellor's Office and released in the 2019-20 first principal apportionment (P-1).

The ongoing revenues for the Unrestricted General Fund include a \$2,460,468 increase for 2020-21 SCFF as a result of increases in counts for PELL, Associate Degrees, Transfer Level Math and English, and Regional Living Wages. The College will continue to be under the COVID-19 Emergency Conditions Allowance for the 2021-22 SCFF FTE funding. This will preserve the same level of FTE funding obtained with the 2019-20 first principal apportionment. The ongoing revenues also include an \$8,871,700 increase for the 2021-22 SCFF 5.07% adjustment applied to the SCFF 2020-21; which had been reduced using estimated decrease in Pell, Promise waivers, and a 1.56% in success metrics counts; and an estimated 0.5% Revenue Deficit adjustment of \$1,042,322. The revenues do not include Enrollment Growth as established in the Budget Review and Development Guide. The rationale is that growth estimates will change multiple times during the year, and the final number is not known until February of the following fiscal year.

The revenues include \$2,528,297 for Full-time Faculty Hiring to be implemented as prescribed in Assembly Bill 132 and Title 5 §51025 and a \$514,022 increase in Lottery due to an additional 485 FTES and an increase in rate from \$153 to \$163. The ongoing revenues also include a decrease of \$320,000 in interest revenue due to cash deferrals and declining interest rates and a decrease of \$400,000 in Nonresident Tuition for International Students. Other miscellaneous revenues net to an increase of \$51,440. The total Ongoing Revenue for the Unrestricted General Fund increased by \$15,054,927 from the 2020-21 fiscal year.

### **Expenditures**

The most notable Ongoing Expenditure increases are comprised of a \$2,031,232 increase in annual step-and-column salary progression, along with the associated employer-paid contributions; a \$113,416 increase for health and welfare, due to changes in tiers and rate increase to cover family plans; and reflects a \$4,596,255 increase for a 2.31% COLA salary increase for all employee groups and faculty contract increases, effective July 1, 2021. The faculty contract was approved by the Board of Trustees on August 11, 2021 and the collective bargaining agreements for other employee groups are still pending. Furthermore, the expenditures also include a \$686,860 increase in CalSTRS employer contributions a \$1,054,515 increase in CalPERS employer contributions; STRS/PERS Trust Reimbursements not transferred to the College as approved by the Board of Trustees on June 23, 2021; a 0.45% State Unemployment Insurance (SUI) Employer increase of \$671,998 to be reimbursed by HEERF funds; an OPEB Contribution of \$2,500,000 as mandated by the Board of Trustees in May 2015;

\$602,060 for Reclassification and New Positions; \$106,735 for Immediate Needs Ongoing Requests; \$1,891,783 for New Resources Allocation Requests Phases 10 and 13; and \$500,000 for Rate Driven increase. The total ongoing expenditures for the Unrestricted General Fund increased by \$15,101,392 from the 2020-21 fiscal year.

### **Ongoing Budget Deficit**

The total Unrestricted General Fund ongoing revenues of \$225,382,802, and ongoing expenditures estimated at \$229,432,525, projects an ongoing budget deficit of \$4,049,723. However, the College's actual results have consistently performed better than budgeted, due to underspending and conservative budget assumptions. This deficit is primarily due to increases in expenditures such as salary progression; a 2.31% COLA salary increase for all employee groups and faculty contract, effective July 1, 2021; reinstatement of the OPEB Ongoing Contribution; increases in CalSTRS and CalPERS employer contributions; and New Resources Allocation Phase 13.

### **One-Time Expenditures**

The proposed tentative budget includes a total of \$8,233,611 in one-time expenditures. The one-time expenditures primarily include Purchases in Progress, Carryovers, New Resources Allocations Phases 1 to 13, Positions funded with one-time funds, one-time Immediate Needs requests, Auxiliary Services Unfunded Liability, Computer Replacement Program, and one-time savings from Frosted Positions and Positions Temporarily funded with HEERF funds. The one-time expenditures budget also includes \$2,000,000 for Retirees Health Premium and a \$1,000,000 OPEB Contribution, approved by the Board of Trustees on June 23, 2021.

### **Revenue-Generated Accounts**

The Revenue-Generated accounts include funds designated for College Programs in the Unrestricted General Fund and ended with a balance of \$12,228,058 for the 2020-21 fiscal year. A portion of this fund balance, along with the 2021-22 estimated revenues of \$2,158,356, are the source of funding for the budgeted expenditures totaling \$3,664,052. This will leave an estimated fund balance of \$10,722,362 for the 2021-22 fiscal year.



## Mission • Vision • Core Values OUR MISSION

The mission of Mt. San Antonio College is to support and empower all students in achieving their educational goals in an environment of academic excellence. Specifically, the College is committed to providing quality education, services, and workforce training so that students become contributing members of a diverse, sustainable, global society. The College pledges to serve students so that they may achieve their full educational potential for lifelong learning, for attaining associate degrees and certificates, and for the completion of career and transfer pathways. The College will carry out this commitment by providing an engaging and supportive teaching and learning environment for students of diverse origins, experiences, needs, abilities, and goals. The College is dedicated to serving our community through improving economic achievement, advancing civic engagement, enhancing personal well-being, developing critical thinking, and enriching aesthetic and cultural experiences.

### **OUR VISION**

Mt. San Antonio College strives to be regarded as one of the premier community colleges in the nation. We will be viewed as a leader in community college teaching, programs, and services. We will provide access to quality educational programs and services, focusing on student success within a climate of integrity and respect. We will earn this reputation by consistently exceeding the expectations of our students, our staff, and our community.

### **OUR CORE VALUES**

**Integrity:** We treat each other honestly, ethically, and respectfully in an atmosphere of trust.

**Equity and Diversity:** We value diversity in all aspects of the human condition. We pursue equity by revaluating how we empower each person to achieve their success.

**Community Building:** We work in responsible partnerships through open communication, caring, and a cooperative spirit.

**Student Focus:** We address the basic human and academic development needs of students and the community both in our planning and in our actions.

**Social Justice:** We serve the whole person by choosing restorative justice over discipline, offering wellness and behavioral support instead of exclusion, and creating an atmosphere of safety and support, not one of apathy.

**Lifelong Learning:** We promote the continuing pursuit of high educational goals through equal access to excellence in both teaching and support services.

**Positive Spirit:** We work harmoniously, show compassion, and take pride in our work.

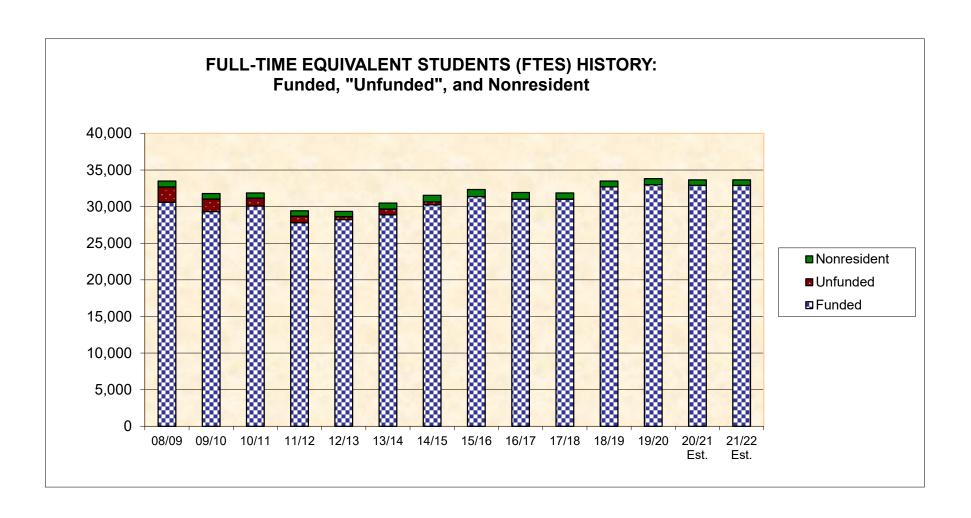
**Effective Stewardship:** We sustain and improve the institution and environment by efficiently using resources of time, talent, facilities, and funds.

**Sustainability and Restoration:** We collaborate to maintain environmentally conscious practices, and we employ a restorative mindset to prioritize the planning and implementation of activities that improve the environment and make it whole.

### MT. SAN ANTONIO COLLEGE TOTAL FTES HISTORY

FISCAL YEAR	FTES FUNDED BASE	ACTUAL FTES	% FTES CHANGE FROM PRIOR YR ACTUAL	FUNDED FTES	% of FTES INCREASE FUNDED	UNFUNDED FTES	PERCENT UNFUNDED
1997-98	18,666	20,888	4.92%	19,764	5.88%	1,124	5.38%
1998-99	19,764	21,902	4.85%	20,673	4.60%	1,229	5.61%
1999-00	20,673	22,699	3.64%	22,404	8.37%	295	1.30%
2000-01	22,404	23,459	3.35%	23,198	3.54%	261	1.11%
2001-02	23,198	25,986	10.77%	23,558	1.55%	2,428	9.34%
2002-03	23,558	25,503	-1.86%	24,030	2.00%	1,473	5.78%
2003-04	23,788	24,149	-5.31%	24,036	1.04%	113	0.47%
2004-05	24,036	26,371	9.20%	26,371	9.71%	-	0.00%
2005-06	26,371	28,278	7.23%	28,278	7.23%	-	0.00%
2006-07	28,278	29,886	5.69%	29,886	5.69%	-	0.00%
2007-08	29,886	31,934	6.853%	30,243	1.19%	1,691	5.30%
2008-09	30,243	32,685	2.35%	30,585	1.13%	2,100	6.42%
2009-10	29,488	(1) 31,048	-5.01%	29,334	0.00%	1,714	5.52%
2010-11	29,334	31,151	0.33%	30,084	2.56%	1,067	3.43%
2011-12	27,784	(2) 28,701	-7.86%	27,803	0.07%	898	3.13%
2012-13	27,803	28,650	-0.18%	28,231	1.54%	419	1.46%
2013-14	28,231	29,682	3.60%	28,876	2.28%	806	2.72%
2014-15	28,876	30,654	3.27%	30,269	4.82%	385	1.26%
2015-16	30,269	31,385	2.38%	31,385	3.69%	-	0.00%
2016-17	31,385	31,018	-1.17%	31,018	0.00%	-	0.00%
2017-18	31,018	32,720	5.49%	32,704	0.00%	16	0.05%
2018-19	32,704	32,694	(1) -0.08%	32,694 <b>(</b> ′	1) 0.00%	-	0.00%
2019-20	32,992	<b>(1)</b> 32,633	-0.19%	32,992 <b>(</b> ′	1) 0.00%	-	0.00%
2020-21	Est 32,912	<b>(1)</b> 30,527	-6.45%	32,912 <b>(</b> ′	1) 0.00%	-	0.00%
2021-22	Est 32,912	(1) -	0.00%	-	0.00%	-	0.00%

<sup>(1)</sup> Calculated per Student Centered Funding Formula



### MT. SAN ANTONIO COLLEGE

### SUMMARY OF REGULAR POSITIONS INCLUDED IN THE 2021-22 ADOPTED BUDGET

	2020-21	2020-21	2021-22	2021-22	DIFFE	RENCE
EMPLOYEE GROUP	POSITIONS	TOTAL	POSITIONS	TOTAL	POSITIONS	TOTAL
	BUDGETED	FTE	BUDGETED	FTE	BUDGETED	FTE
	į		j			İ
MANAGEMENT	ł		î Î			i I
Regular	137	137.000	152	152.000		
Less: Frost	(3)	(3.000)	-	-		
MANAGEMENT TOTAL	134	134.000	152	152.000	18	18.000
FACULTY	458	458.000	446	446.000	(12)	(12.000)
CONFIDENTIAL						<u> </u>
Regular	12	12.000	14	14.000		
Less: Frost	(1)	(1.000)	-	-		j
CONFIDENTIAL TOTAL	11	11.000	14	14.000	3	3.000
CLASSIFIED - UNIT A	}		 			 
Regular	490	490.000	501	501.000		] ]
Less: Frost	(27)	(27.000)	(1)	(1.000)		
100% FTE	463	463.000	500	500.000		
100%112	100	100.000	1	000.000		i I
Regular	125	63.795	120	61.070		] !
Less: Frost	(8)	(4.250)	(2)	(1.230)		
LESS THAN 100% FTE	117	59.545	118	59.840		
	ļ					1 
UNIT A TOTAL	580	522.545	618	559.840	38	37.295
CLASSIFIED - UNIT B	}		 			 
Regular	107	107.000	118	118.000		
Less: Frost	(1)	(1.000)	-	-		
100% FTE	106	106.000	118	118.000		
Regular	6	2.850	5	2.380		
LESS THAN 100% FTE	6	2.850	5	2.380		
		2.300		2.300		I I
UNIT B TOTAL	112	108.850	123	120.380	11	11.530
TOTAL	1,295	1,234.395	1,353	1,292.220	58	57.825

### MT. SAN ANTONIO COLLEGE

### 2020-21 ANALYSIS OF ADOPTED BUDGET TO ACTUALS UNRESTRICTED GENERAL FUND

DESCRIPTION		ADOPTED BUDGET 2020-21	ACTUAL INC/EXP 2020-21	,	VARIANCE INC/EXP 2020-21
REVENUE	<u> </u>				
810000 FEDERAL REVENUE	\$	100,000	\$ 151,955	\$	51,955
860000 STATE REVENUE		137,650,907	145,718,120		8,067,213
880000 LOCAL REVENUE		74,438,832	79,300,362		4,861,530
890000 OTHER FINANCING SOURCES		277,476	3,348,878		3,071,402
TOTAL REVENUE	\$	212,467,215	\$ 228,519,315	\$	16,052,100
<b>EXPENDITURES</b>					
<u>EXI ENDITORES</u>					
100000 ACADEMIC SALARIES	\$	97,416,553	\$ 96,256,624	\$	1,159,929
200000 CLASSIFIED SALARIES AND OTHER NON-ACADEMIC SALARIES		54,356,401	47,609,924		6,746,477
300000 EMPLOYEE BENEFITS		46,132,044	60,274,323		(14,142,279)
400000 SUPPLIES AND MATERIALS		3,157,297	2,051,475		1,105,822
500000 OTHER OPERATING EXPENSES AND SERVICES		21,114,556	17,218,255		3,896,301
600000 CAPITAL OUTLAY		2,830,403	1,506,287		1,324,116
700000 OTHER OUTGO		2,078,960	381,976		1,696,984
TOTAL EXPENDITURES	\$	227,086,214	\$ 225,298,864	\$	1,787,350
2020-21 ENDING BALANCE	\$	(14,618,999)	\$ 3,220,451	\$	17,839,450

### UNRESTRICTED GENERAL FUND CHANGES TO THE FUND BALANCE 2020-21 ADOPTED BUDGET VERSUS 2020-21 ACTUALS

(As of June 30, 2021)

	Changes to the Fund Balance	
UNRESTRICTED GENERAL FUND		
2020-21 ADOPTED BUDGET - FUND BALANCE - AT 20.85%	\$ 47,341,217	
Plus: 2020-21 Unbudgeted Revenues	,	
2019-20 SCFF Final Recalculation Adjustment - One-Time	1,033,541	Α
2020-21 SCFF - Adjustment per P2	2,460,468	В
2020-21 SCFF - Statewide Deficit Projected at 0.6%	760,184	С
Lottery Current Year and Prior Year, net	741,517	D
Interest and Investment Income at Fair Market Value (FMV)	(694,810)	Е
Nonresident Tuition International	(400,143)	F
Nonresident Tuition Out-of-State	423,877	F
Revenue Loss Recovery - Enrollment and Nonresident Tuition International	1,508,554	G
Student Enrollment Fees Forgiveness	(178,200)	Н
Student Enrollment Spring Refunds	(1,338,784)	I
Part-time Faculty Compensation/Health/Office Hours	198,251	F
Miscellaneous Revenue (Parking Bail Tickets, Over Accrual Salary Reimb.)	(276,476)	J
Revenue Generated Accounts, College Restricted	3,452,680	Q
Changes in 2020-21 Revenues	7,690,659	
Plus: 2020-21 Unexpended Line Item Budgets		
Full-time and Part-time Salaries and Benefits (Includes NRAs)	3,812,857	K
Call Back Time for Essential Workers	2,420,294	L
STRS/PERS Reimbursement Not Transferred	2,000,000	М
OPEB Trust Contribution - One-Time	(6,500,000)	Ν
Departmental Discretionary Operating Budgets (Includes NRAs)	7,130,316	0
Student Fees Forgiveness	(1,409,033)	Р
Revenue Generated Accounts, College Restricted	2,694,357	Q
Changes in 2020-21 Expenditures	10,148,791	
VARIANCE - Unrestricted General Fund	17,839,450	
2020-21 Ending Fund Balance - Unrestricted General Fund	\$ 65,180,667	

# UNRESTRICTED GENERAL FUND CHANGES TO THE FUND BALANCE 2020-21 ADOPTED BUDGET VERSUS 2020-21 ACTUALS FOOTNOTES

(As of June 30, 2021)

- A The College received additional funds for the 2019-20 SCFF apportionment revenues because the deficit decreased from 0.95% in June 2020 to 0.42% with the February 2021 final recalculation.
- B The College was under the COVID-19 Emergency Conditions Allowance for the 2020-21 SCFF FTE funding. This preserved the same level of FTE funding obtained with the 2019-20 first principal apportionment. However, the Supplemental and Student Success Allocations were calculated with the 2019-20 counts as mandated by the SCFF regulations. The college experienced increases in counts for the 2019-20 fiscal year. Therefore, the College 2020-21 SCFF increased by \$2,460,468, primarily due to higher counts in PELL, Associate Degrees, Transfer Level Math and English, and Regional Living Wages.
- C The College included an estimated Revenue Deficit of 1% for the 2020-21 SCFF in the 2020-21 Adopted Budget in the amount of \$1,971,322. This deficit has been estimated to be at 0.6% or \$1,211,138 per the 2020-21 second principal apportionment released in August 2021, and as result revenues have increased by \$760,184.
- D This increase in Lottery revenues is primarily due to an increase of 573 FTES and the increase in rate from \$150 to \$170 per FTE.
- E The interest decreased due to the decrease in cash balances as a result of the Apportionment deferrals. There is also a decrease in investment income as a result of adjusting the District's Cash in County Treasury at fair market values.
- F Based on revenues received through June 2021.
- G Includes Revenue Loss Recovery from HEERF funds for Student Enrollment Fees for \$911,559 and International Student Nonresident Tuition Fees for \$596,995.
- H Includes Enrollment Fees forgiven to the students for debt up to the Spring 2021 as approved by President's Cabinet. Per the Budget and Accounting Manual (BAM), Uncollectable Enrollment Fees must be recorded as a contra-revenue account rather than as expense.
- I Includes Uncollectible Enrollment Refunds for Spring 2021 recorded as a contra-revenue account per the BAM. The College granted Excused Withdrawals in Spring 2021 as permitted under Title V regulations due to the extraordinary conditions of the COVID-19 Pandemic. However, Chancellor's Office FAQs from February 22, 2021 mandated that these Spring 2021 Student Refunds cannot be deducted as Enrollment Fees for Apportionment purposes.
- J Decrease in Parking Fines revenues as a result of campus closure due to COVID-19 pandemic and reversal of an over-accrual of a salary reimbursement.
- K The positive variance for full-time and part-time salaries are mainly the result of full-time faculty, management, and classified staff vacancies; and unexpended short-term hourly accounts.
- L The College budgeted \$2,040,000 for call back time to compensate essential employees physically working on Campus as a result of the COVID-19 Pandemic. During 2020-21, the Department of Education released HEERF regulations allowing this expenditure for most of the essential workers. These regulations also allowed the College to recover expenditures since March 13, 2020. The College was able to recover an additional \$558,973. However, the College assumed \$178,679 in expenditures that did not align to HEERF regulations.

# UNRESTRICTED GENERAL FUND CHANGES TO THE FUND BALANCE 2020-21 ADOPTED BUDGET VERSUS 2020-21 ACTUALS FOOTNOTES

(As of June 30, 2021)

- M The College budgeted a withdrawal of \$2,000,000 to meet its STRS/PERS obligations for the 2020-21 fiscal year. Due to the additional one-time revenues and the unused budgeted expenditures there was no need to withdraw these funds. The Board of Trustees approved not to withdraw these funds on June 23, 2021.
- N The College suspended the \$2,500,000 OPEB Trust Contribution for the fiscal year 2019-20 and the College did not budget the \$2,500,000 ongoing contribution to the OPEB Trust in 2020-21 fiscal the year. Due to the additional one-time revenues and unexpended line budget items, the College had sufficient funds and made a \$6,500,000 one-time contribution to the OPEB Trust in the 2020-21 fiscal year. This was approved by the Board of Trustees on June 23, 2021.
- O Unexpended operational Line Item Budgets that have not been expended due to the Campus closure.
- P Includes Student Fees forgiven to the students for debt up to the Spring 2021 as approved by President's Cabinet.
- Q Changes in Revenues and Expenditures for the Revenues Generated Accounts. These funds have primarily increased as a result of Indirect Cost and Revenue Loss Recovery claimed from the HEERF funds.

### **UNRESTRICTED GENERAL FUND 11:**

### **ONGOING REVENUE BUDGET ASSUMPTIONS**

Ongoing Revenue Increases/(Decreases)		Fund 11	Fund 13	Total
Base Ongoing Revenue Budget	Balance as of the 2020-21 Adopted Budget	\$ 210,327,875	\$ -	\$ 210,327,875
2020-21 SCFF	Increase in counts mainly in PELL, Associate Degrees, Transfer Level Math and English, and Regional Living Wages.	2,460,468	-	2,460,468
2021-22 SCFF	5.07% adjustment applied to SCFF 2020-21 per P2 @ \$199,592,663. Then, reduced using estimated decreases in Pell, Promise waivers, and 1.56% in success metrics counts.	8,871,700	-	8,871,700
Revenue Deficit	Estimated at 0.5% of projected 2021-22 SCFF @ \$208,464,363 (Compared to 2020-21, deficit decreased from \$1,971,322 to \$1,042,322) - One-Time	929,000	-	929,000
Full-Time Faculty Hiring	\$100 Million Statewide implemented as prescribed in AB 132 and Title 5 §51025	2,528,297	-	2,528,297
Interest	Decrease in interest due to cash balance reduction and declining interest rates	(320,000)	-	(320,000)
Nonresident Tuition - International	Decrease in revenue due to COVID-19 pandemic	(400,000)	-	(400,000)
Nonresident Tuition - Out-of-State	Based on 2020-21 Revenues	420,000	-	420,000
Lottery	Increase of 485 FTES and increase in rate from \$153 to \$163 per FTE	514,022	-	514,022
Part-time Faculty Compensation	Based on 2020-21 Revenues	128,528	-	128,528
Part-time Office Hours/Health Insurance	Based on 2020-21 Revenues	(24,677)	-	(24,677)
Other Miscellaneous Revenue	Primarily as a result of reduction in Parking Fines revenues	(52,411)	-	(52,411)
Total Revenue Increases/(Decreases)		\$ 15,054,927	\$ -	\$ 15,054,927
Total Ongoing Revenue Budget		\$ 225,382,802	\$ -	\$ 225,382,802

### **ONGOING EXPENDITURE BUDGET ASSUMPTIONS**

Ongoing Expenditure Increases/(Decreases)		Fund 11	Fund 13	Total
Base Ongoing Expenditure Budget	Balance as of the 2020-21 Adopted Budget	\$ 214,331,133	\$ -	\$ 214,331,133
2021-22 Salary Schedule Progression	Estimated step/column and longevity changes	1,798,232	-	1,798,232
2021-22 Adjunct Faculty Step/Column	Estimated step/column increases for credit and noncredit	233,000	-	233,000
Misc. Personnel and Benefit Changes	Mainly changes in step and column due to filled vacancies	(981,464)	-	(981,464
2021-22 Health and Welfare	Increase in health and welfare rates and changes in tiers to cover family plans for employee groups	113,416	-	113,416
2021-22 Collective Bargaining Agreements	Reflects a 2.31% COLA increase on salaries for all employee groups, effective July 1, 2021 and Faculty Contract (Faculty contract was approved by the Board of Trustees on August 11, 2021. Other employee group collective bargaining agreements still pending).	4,596,255	-	4,596,255
STRS Employer Rate Increase	Rate increase from 16.15% to 16.92%	686,860	-	686,860
PERS Employer Rate Increase	Rate increase from 20.70% to 22.91%	1,054,515	-	1,054,515
STRS/PERS Reimbursement	STRS/PERS Trust Reimbursement not Transferred to the College in 2020-21 fiscal year, as approved by the Board of Trustees on June 23, 2021.	2,000,000	-	2,000,000
2021-22 SUI Employer Rate Increase	Rate Increase from 0.05% to 0.50%	671,998		671,998
2021-22 SUI Excess Rate Reimbursement	Rate increase of 0.45% Excess SUI Cost is due to the COVID-19 Pandemic and will be reimbursed with HEERFF funds	(671,998)	-	(671,998
OPEB Contribution	On May 27, 2015, the Board of Trustees approved a funding plan of Other Post-Employment Benefits Other than Pensions (OPEB) and a change to the financial presentation. The change consists of funding on an ongoing basis \$2,500,000 from the Unrestricted General Fund and paying the Retirees Health Premiums from the interest earned on the OPEB Trust.	2,500,000	-	2,500,000
Reclassification of Personnel	Management	56,443	-	56,443
New Management and Classified Positions	Includes positions funded with the New Resources Allocation Phase 13 and Immediate Needs, net of reductions (Refer to pages 40 to 41 for details)	545,617	-	545,617
Immediate Needs Requests - Ongoing	As approved by President's Cabinet (Refer to page 42 for details)	106,735	-	106,735
New Resources Allocation Phase 10 - 3 Years Ongoing - Operating Expenses	As approved by President's Cabinet (Refer to page 43 for details)	204,000	-	204,000
New Resources Allocation Phase 13 - Ongoing	As approved by President's Cabinet	1,687,783	-	1,687,783
2021-22 Rate Driven Increase	For increases in maintenance agreements, institutional memberships, insurance, WCUSD, and utilities.	500,000	-	500,000
Total Net Increase to Ongoing Expenditure Budge	t	\$ 15,101,392	\$ -	\$ 15,101,392
Total Ongoing Expenditure Budget		\$ 229,432,525	\$ -	\$ 229,432,525
Total Ongoing Budget Surplus/(Deficit)		\$ (4,049,723)	\$ -	\$ (4,049,723)

### ONE-TIME REVENUE AND EXPENDITURE BUDGET ASSUMPTIONS

Beginning Fund Balance and One-Time	e Revenue Budget Increases/(Decreases)	Fund 11	Fund 13	Total
2021-22 Growth	0.5% Growth per State Budget Estimated at \$951,948 (Calculated on 2019-20 Base SCFF less Basic Allocation @ \$190,389,688). Per Budget Development Guidelines, Growth is budgeted when earned.	\$ -	\$ -	\$ -
Total Beginning Fund Balance and One	e-Time Revenue Budget	\$ -	\$ -	\$ -

One-Time Expenditure Budget Increases/(Decreas	ses)	Fund 11	Fund 13	Total
Purchases In Progress	Carryover based on 2020-21 (Refer to pages 44 to 46 for details)	\$ 884,167	\$ -	\$ 884,167
Carryover Budgets	Carryover based on 2020-21 (Refer to page 47 for details)	2,102,155	-	2,102,155
New Resources Allocation Phases 1 to 12 - Operating Expenses	Committed carryovers as approved by President's Cabinet (Refer to pages 48 to 67 for details)	1,521,704	-	1,521,704
New Resources Allocation Phase 13 - One-Time	As approved by President's Cabinet	420,884	-	420,884
Immediate Needs Requests - One-Time	As approved by President's Cabinet (Refer to page 68 for details)	60,000	-	60,000
Positions funded with one-time funds	As approved by President's Cabinet (Refer to page 69 for details)	260,874	-	260,874
Retirees Health Premiums	As approved by the Board of Trustees on June 23, 2021	2,000,000	-	2,000,000
OPEB Contribution	As approved by the Board of Trustees on June 23, 2021	1,000,000	-	1,000,000
Auxiliary Services Unfunded PERS Liability	Set aside budget for 2021-22 as approved by the Board of Trustees on June 23, 2021.	333,869	-	333,869
Computer Replacement Program	For faculty and staff	250,000	-	250,000
Election Cost	Next Election for 4 Board Members for November 2022 will be budgeted in FY 2022-23	-	-	-
2021-22 One-Time Savings from Frosted Positions and Positions Temporarily Funded with HEERF Funds	As approved by President's Cabinet (Refer to pages 70 for details)	(600,042)	-	(600,042)
Total One-Time Expenditure Budget Increases/(De	ecreases)	\$ 8,233,611	\$ -	\$ 8,233,611

### **UNRESTRICTED GENERAL FUND 13 - REVENUE-GENERATED ACCOUNTS:**

### REVENUE AND EXPENDITURE ASSUMPTIONS

Beginning Fund Balance and One-T	ime Revenue Budget Increases/(Decreases)	Fund 11	Fund 13	Total
2021-22 Revenue Budgets	Estimated Revenues	\$	- \$ 2,158,356	\$ 2,158,356
Total Revenue Budget	\$	- \$ 2,158,356	\$ 2,158,356	
One-Time Expenditure Budget Incre	eases/(Decreases) - Funded from the Unassigned Fund Bal	ance Fund 11	Fund 13	Total

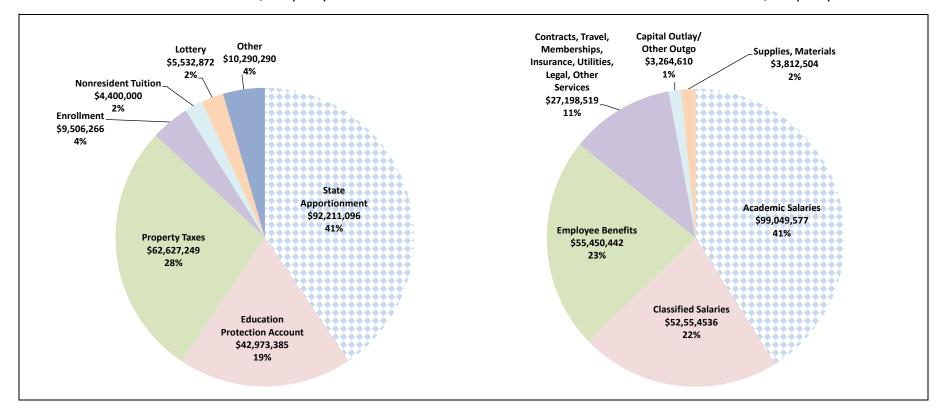
One-Time Expenditure Budget Increases/(Decrea	Fund 11	Fund 13	Total	
2021-22 Expenditure Budgets	Estimated Expenditures	\$ -	\$ 3,664,052	\$ 3,664,052
Total Expenditure Budget - Funded from the Assi	\$ -	\$ 3,664,052	\$ 3,664,052	

Total Unrestricted General Fund Revenue Budget - Ongoing, One-Time, and Revenue Gen. Accounts	\$ 225,382,802	\$ 2,158,356	\$ 227,541,158
Total Unrestricted General Fund Expenditure Budget - Ongoing, One-Time, and Revenue Gen. Accounts	\$ 237,666,136	\$ 3,664,052	\$ 241,330,188

### 2021-22 UNRESTRICTED GENERAL FUND BUDGET

### **REVENUE TOTAL = \$227,541,158**

### **EXPENDITURE TOTAL = \$241,330,188**



### MT. SAN ANTONIO COMMUNITY COLLEGE DISTRICT BUDGET AND ACTUALS COMPARISON HISTORY Unrestricted General Fund

	2017-18	2018-19		2019-20	2020-21 Adopted		2020-21	2021-22 Adopted
UNRESTRICTED GENERAL	 Actuals	 Actuals	-	Actuals	 Budget		Actuals	 Budget
Base Allocation	\$ -	\$ 138,996,474	\$	148,847,242	\$ 148,847,242	\$	148,528,359	\$ 156,052,553
Supplemental Allocation	-	35,202,295		33,727,944	33,727,944		34,975,512	34,689,684
Student Success Allocation	-	13,428,627		14,557,009	14,557,009		16,088,792	17,722,126
Revenue Deficit/SCFF Reduction	-	(792,820)		(1,873,063)	(1,971,322)		(1,211,138)	(1,042,322)
Student Centered Funding Formula (SCFF)	\$ 169,425,102	\$ 186,834,576	\$	195,259,132	\$ 195,160,873	\$	198,381,525 (1)	\$ 207,422,041 (18)
Less: Growth	 <u>-</u>	 (656,690)		(970,887)	 <u> </u>		(1)	 <u> </u>
SCFF/Hold Harmless Without Growth	\$ 169,425,102	\$ 186,177,886	\$	194,288,245	\$ 195,160,873	\$	198,381,525	\$ 207,422,041
Full-Time Faculty Hiring Lottery - Current Year Miscellaneous Revenues TOTAL ONGOING REVENUES	\$ - 4,889,454 10,126,778 184,441,334	\$ 1,453,372 5,472,348 10,816,338 203,919,944	\$	1,453,372 5,029,941 10,769,649 211,541,207	\$ 1,453,372 5,018,850 8,694,780 210,327,875	\$ <b>\$</b>	1,453,372 5,775,911 (2) 7,921,505 (3) 213,532,313	\$ 3,981,669 (19) 5,532,872 (20) 8,446,220 (21) 225,382,802
Salaries, Benefits, and Operating Expenditures  OPEB - Contribution  STRS/PERS - Reimbursement  TOTAL ONGOING EXPENDITURES	\$ (175,935,179) (2,500,000) - (178,435,179)	\$ (192,970,289) (2,500,000) - (195,470,289)	\$	(202,762,501) - - (202,762,501)	\$ (216,331,133) - <b>2,000,000</b> (214,331,133)	\$	(209,801,908) (4) - - (5) (209,801,908)	\$ (226,932,525) (22) (2,500,000) (23) - (229,432,525)
ONGOING/SURPLUS (DEFICIT)	\$ 6,006,155	\$ 8,449,655	\$	8,778,706	\$ (4,003,258)	\$	3,730,405	\$ (4,049,723) (24)
ONE-TIME REVENUE - INCREASES/(DECREASES): 2017-18 Growth (1% Statewide) 2018-19 Growth (1% Statewide) 2019-20 Growth (0.55% Statewide)	\$ 6,243,437 - -	\$ 733,001 656,690	\$	- - 970,887	\$ - - -	\$	- - -	\$ - - - -
2021-22 Growth (0.50% Statewide) Prior Year Apportionment Adjustment CalSTRS On-Behalf Payments	- 1,222,936 6,011,425	- 22,757 6,639,446		648,834 9,505,614	- - -		- 1,033,541 <b>(6)</b> 8,361,441 <b>(7)</b>	- - -
TOTAL ONE-TIME REVENUES	\$ 13,477,798	\$ 8,051,894	\$	11,125,335	\$ -	\$	9,394,982	\$ -

### MT. SAN ANTONIO COMMUNITY COLLEGE DISTRICT BUDGET AND ACTUALS COMPARISON HISTORY Unrestricted General Fund

		2017-18 Actuals		2018-19 Actuals		2019-20 Actuals		2020-21 Adopted Budget		2020-21 Actuals		2021-22 Adopted Budget
ONE-TIME EXPENDITURES - INCREASES/(DECREASES):		/ / · · · · · ·	_	<i>,</i> _ <i>,</i> _ <i>,</i>			_		_	/·	_	/ / \
One-Time Expenditures	\$	(5,514,824)	\$	(5,104,365)	\$	(3,346,528)	\$	(4,520,469)	\$	(3,560,582) (8)	\$	(3,891,065) (25)
New Resources Allocations Phases 1 to 13		(2,511,039)		(2,039,031)		(2,944,716)		(3,107,061)		(1,373,516) (9)		(1,942,588) (14)
CalSTRS On-Behalf Payments		(6,011,425)		(6,639,446)		(9,505,614)		-		(8,361,441) (7)		-
Section 115 Mt. San Antonio College STRS/PERS Trust		(2,000,000)		(405.040)		- (4.050.004)		-		-		-
Hourly Faculty/Noncredit Instruction Budgets		(1,180,134)		(405,948)		(1,050,384)		- (0.040.000)		- 0.400.004		-
Call-Back Time for Essential Workers		-		-		(485,638)		(2,040,000)		2,420,294 (10)		- (4.000.000)
OPEB - Contribution		-		-		-		- (4 500 000)		(6,500,000) (11)		(1,000,000) (26)
Retiree Benefits Health Premiums		-		-		-		(1,500,000)		(1,500,000) (12)		(2,000,000) (26)
Savings from Frosted Positions	\$	391,548	•	4,978,157	\$	4,246,546	¢	3,652,601	•	5,924,084	•	600,042 (27)
TOTAL ONE-TIME EXPENDITURES	Þ	(16,825,874)	\$	(9,210,633)	Þ	(13,086,334)	ð	(7,514,929)	\$	(12,951,161)	\$	(8,233,611)
TOTAL ONE-TIME REVENUES NET OF EXPENDITURES	\$	(3,348,076)	\$	(1,158,739)	\$	(1,960,999)	\$	(7,514,929)	\$	(3,556,179)	\$	(8,233,611)
UNRESTR. GENERAL FUND - REV. GENERATED ACCOUNTS												
TOTAL REVENUES	\$	5,566,845	\$	E 404 GEG	\$	2 244 070	\$	2,139,340	\$	5,592,020 (13)	\$	2.450.256 (40)
TOTAL REVENUES  TOTAL EXPENDITURES	Ф	* *	Ф	5,424,656 (4,388,472)	Ф	3,314,878	Ф	2,139,340 (5,240,152)	Ф	(2,545,795) (13)	Ф	2,158,356 (13)
TOTAL REVENUE GENERATED INCREASES/(DECREASES)	\$	(4,463,618) 1,103,227	\$	1,036,184	\$	(4,118,086) (803,208)	\$	(3,100,812)	\$	3,046,225	\$	(3,664,052) (13) (1,505,696)
	•	, ,	<u> </u>	,,	•	(222, 22)	<u> </u>	(2, 22,2 )	•	2,4 2,	·	( ))
SUMMARY OF FUND BALANCE:												
Assigned Fund Balance - New Resources Allocation Requests	\$	3,650,937	\$	5,637,071	\$	3,107,061	\$	-	\$	1,942,588 (14)	\$	-
Assigned Fund Balance - Carryovers/Purchases in Progress		3,721,106		2,361,446		2,318,932		-		2,986,322 (15)		-
Assigned Fund Balance - 2021-22 One-Time Expenditures		5,832,285		7,451,860		6,092,194		-		7,354,424 (16)		-
Assigned Fund Balance	\$	13,204,328 (16)	\$	15,450,377	\$	11,518,187	\$	-	\$	12,283,334	\$	-
10% - Board Policy	\$	19,972,467	\$	20,906,939	\$	21,996,692	\$	22,708,621	\$	22,529,886	\$	24,133,019
Unassigned Fund Balance	*	5,492,965	*	9,603,360	*	19,263,504	*	18,551,575	*	18,139,389	Ψ	16,536,256
Unassigned Fund Balance	\$	25,465,432	\$	30,510,299	\$	41,260,196	\$	41,260,196	\$	40,669,275	\$	40,669,275
Fund Balance - Unrestricted General Fund	\$	38,669,760	\$	45,960,676	\$	52,778,383	\$	41,260,196	\$	52,952,609	\$	40,669,275
Fund Balance College Restricted - Revenue Generated Accounts	\$	8,948,857	\$	9,985,041	\$	9,181,833	\$	6,081,021	\$	12,228,058 (13)	\$	10,722,362 (13)
Fund Balance Unrestricted General Fund and Revenue Generated Accounts	\$	47,618,617	\$	55,945,717	\$	61,960,216	\$	47,341,217	\$	<b>65,180,667</b> (17)	\$	51,391,637
Total Fund Balance Percentage Unrestricted General Fund		23.84%		26.76%		28.17%		20.85%		28.93%		21.30%
Note: OPEB (Other Post-Employment Benefits) Contrib/Retirees Health Premiums: Funded from Unrestricted Gen. Fund & OPEB Trust Interest Earned	\$	3,972,151	\$	4,119,042	\$	4,546,749	\$	5,133,398	\$	5,142,800	\$	5,142,800

#### 2020-21 ACTUALS AND 2021-22 ADOPTED BUDGET - FOOTNOTES

### **Unrestricted General Fund**

### 2020-21 Actuals and 2021-22 Adopted Budget:

- (1) Includes revenues at the 2019-20 SCFF level. The rates to calculate the SCFF were established in the Budget Act for 2019-20 and were released by the Chancellor's Office. The revenues do not include increases for Cost-Of-Living Adjustment (COLA) or Enrollment Growth. The College was under the COVID-19 Emergency Conditions Allowance for the 2020-21 SCFF FTE funding. This preserved the same level of FTE funding obtained with the 2019-20 first principal apportionment. However, the Supplemental and Student Success Allocations were calculated with the 2019-20 counts as mandated by the SCFF regulations. The College experienced increases in counts for the 2019-20 fiscal year. Therefore, the College's 2020-21 SCFF increased by \$2,460,468 primarily due to higher counts in PELL, Associate Degrees, Transfer Level Math and English, and Regional Living Wages. The College included estimated Revenue Deficit of 1% for the 2020-21 SCFF in the 2020-21 Adopted Budget with a total of \$1,971,322. This deficit has been estimated at 0.6% or \$1,211,138 per the 2020-21 second principal apportionment released in August 2021, and as result revenues have increased by \$760,184.
- (2) Includes an increase in Lottery Revenues primarily as a result of the adjustment of 573 FTES and the increase in rate from \$150 to \$170 per FTE.
- (3) Includes Interest earned and investment Income, revenues for Nonresident Tuition International and Out-of-State, Revenue Loss Recovery for Enrollment and Nonresident Tuition International, Reduction as a result of Student Enrollment forgiveness and Student Enrollment Refunds for Spring 2021, and Parking Fines revenues.
- (4) Includes operational expenditures for salaries, benefits, supplies, services, and equipment.
- (5) The STRS/PERS trust was established to meet future needs for employer contributions to the CalSTRS and CalPERS state pension pools. The funds were set aside in the trust for serious emergency conditions such as the COVID-19 pandemic. The College recommended using the trust funds to level the budget impact over the next three-years, and the withdrawal of \$2,000,000 to meet its STRS/PERS obligations for the 2020-21 fiscal year. This was approved by the Board of Trustees on June 24, 2020 and is included in the budget. Due to the additional one-time revenues and the unused budgeted expenditures, the Board of Trustees approved not to withdraw these funds on June 23, 2021.
- (6) The College received additional funds for the 2019-20 SCFF apportionment revenues because the deficit decreased from 0.95% in June 2020 to 0.42% with the February 2021 final recalculation.

#### 2020-21 ACTUALS AND 2021-22 ADOPTED BUDGET - FOOTNOTES

### **Unrestricted General Fund**

- (7) On-behalf contributions are contributions made by the State of California, pursuant to Section 22955.1 of the Education Code, to CalSTRS on behalf of Local Educational Agencies members or school employers. As such, the Chancellor's Office, in accordance with Governmental Accounting Standards Board (GASB) Statement No. 68 Accounting and Financial Reporting for Pension an Amendment of GASB Statement No. 27, requires that the College records an equal amount of revenues and expenditures for the value of the onbehalf STRS contributions in its books.
- (8) Includes expenditures for commitments for Various Carryovers and Purchases in Progress (\$591,453), Transition to Self-Insured Schools of California (SISC) (\$19,986), Immediate Needs (\$822,906), One-Time Payment off Schedule (\$1,023,799), Position Funded with One-Time Funds (\$21,469), Auxiliary Services Unfunded PERS Liability (\$288,004), Computer Replacement Program (\$249,567), and Election Cost (\$543,398).
- (9) Includes expenditures for New Resources Allocation Requests Phases 1 to 9 (\$150,916) and Phases 10 to 12 (\$1,222,900).
- (10) The College budgeted \$2,040,000 for call back time to compensate essential employees physically working on Campus as a result of the COVID-19 Pandemic. During 2020-21, the Department of Education released HEERF regulations allowing this expenditure for most of the essential workers. However, the College assumed \$178,679 in expenditures that did not align to HEERF regulations. These regulations also allowed the College to recover expenditures since March 13, 2020. The College was able to recover an additional \$558,973.
- (11) The College suspended the \$2,500,000 OPEB Trust Contribution for the fiscal year 2019-20 and the College did not budget the \$2,500,000 ongoing contribution to the OPEB Trust in fiscal the year 2020-21. Due to the additional one-time revenues and unexpended line budget items, the College had sufficient funds and made a \$6,500,000 one-time contribution to the OPEB Trust in the 2020-21 fiscal year. This was approved by the Board of Trustees on June 23, 2021.
- (12) On May 27, 2015, the Board of Trustees approved a funding plan for Other Post-Employment Benefits Other than Pensions (OPEB) and a change to the financial presentation. The change consisted of funding \$2,500,000 on an ongoing basis from the Unrestricted General Fund and paying the Retirees Health Premiums from the interest earned on the OPEB Trust. If the interest earned from the OPEB Trust did not cover the health premiums' annual cost in any given fiscal year, the difference would be covered by the Unrestricted General Fund. The College requested permission to include a \$1,500,000 one-time allocation to pay retirees health premiums from the Unrestricted General Fund for 2020-21, which has been completed as planned.

#### 2020-21 ACTUALS AND 2021-22 ADOPTED BUDGET - FOOTNOTES

### **Unrestricted General Fund**

- (13) 2020-21 actuals for Revenue Generated Accounts. These funds have primarily increased as a result of Indirect Cost and Revenue Los Recovery claimed from HEERF funds. A portion of the 2021-22 expenditure budget is funded with the 2020-21 ending fund balance and the 2021-22 projected revenues. The projected ending balance is \$10,722,362 for the 2021-22 fiscal year.
- (14) Includes Commitments for New Resources Allocation Requests Phases 1 to 9 (\$380,888) and New Resources Allocation Requests Phases 10 to 13 (\$1,561,700).
- (15) Includes Commitments for 2020-21 Various Carryovers (\$2,102,155) and Purchases in Progress (\$884,167)
- (16) A portion of the 2020-21 Ending Fund Balance is assigned to fund the 2021-22 One-Time Expenditures as follows:

Immediate Needs Requests - One-Time Funds	\$	60,000
Positions Funded with One-Time Funds		260,874
Retirees Health Premiums	2	2,000,000
OPEB Contribution	1	,000,000
Auxiliary Services Unfunded PERS Liability		333,869
Computer Replacement Program		250,000
2020-21 One-Time Savings from Frosted Positions and		
Positions Temporarily Funded with HEERF Funds	(	(600,042)
Ongoing Budget Deficit	4	,049,723
	\$ 7	,354,424
	==:	======

- (17) The College ended the fiscal year with a \$3,220,451 surplus and a \$65,180,667 fund balance for the 2020-21 fiscal year. This is due to a positive variance of \$17,839,450 when compared to the 2020-21 Adopted Budget fund balance of \$47,341,217. The difference is due to increases of unbudgeted revenues for \$7,690,659 and unexpended line budget items for \$10,148,791.
- (18) The College will continue to be under the COVID-19 Emergency Conditions Allowance for the 2021-22 SCFF FTE funding. This will preserve the same level of FTE funding obtained with the 2019-20 first principal apportionment. However, the Supplemental and Student Success Allocations include a 1.56% decrease in counts for 2020-21. The revenues include a 5.07% Cost-Of-Living adjustment (COLA) increase to the SCFF rates as released by the Governor and Legislature in the 2021-22 enacted state budget. The revenues do not include Enrollment Growth as established in the Budget Review and Development Guide. The rationale is the growth estimates will change multiple times during the year, and the final number is not known until February of the following fiscal year. Apportionment revenues include an estimated revenue deficit of 0.5% or \$1,042,322.

#### 2020-21 ACTUALS AND 2021-22 ADOPTED BUDGET - FOOTNOTES

### **Unrestricted General Fund**

- (19) Includes an increase of \$2,528,297 for Full-time Faculty Hiring as released by the Governor and Legislature in the 2021-22 enacted state budget, which will be implemented as prescribed in Assembly Bill 132 and Title 5 §51025.
- (20) Lottery revenues include an estimated increase of 485 FTES and a rate increase from \$153 to \$163 per FTE.
- (21) Includes the following increase and decreases: \$320,000 decrease in interest due to cash balance reduction as a result of the 2020-21 deferrals and decreases in interest rates; \$400,000 decrease in Nonresident Tuition International due to the COVID-19 pandemic; \$420,000 increase to the Nonresident Tuition Out-of-State based on 2020-21 revenues; and \$51,440 net decrease in Parking Ticket fines and Part-time Faculty Compensation/Office Hours/Health Insurance.
- (22) Primarily includes ongoing expenditure increases of: \$2,031,232 increase in annual step-and-column salary progression along with the associated employer-paid contributions; \$113,416 health and welfare increases due to changes in tiers and rate increase to cover family plans; \$4,596,255 to reflect a 2.31% COLA salary increase for all employee groups and Faculty contract increases, effective July 1, 2021 (Faculty contract has been approved by the Board of Trustees on August 11, 2021, other employee groups are still pending Board of Trustees approval); \$686,860 increase in CalSTRS employer contributions; \$1,054,515 increase in CalPERS employer contributions; STRS/PERS Trust Reimbursement not transferred to the College as approved by the Board of Trustees on June 23, 2021; a 0.45% State Unemployment Insurance (SUI) Employer increase of \$671,998 to be reimbursed by HEERF funds; an OPEB Contribution of \$2,500,000 as mandated by the Board of Trustees in May 2015; \$602,060 for Reclassification and New Positions; \$106,735 for Immediate Needs Ongoing Requests; \$1,891,783 for New Resources Allocation Requests Phase 10 and Phase 13; and \$500,000 for Rate Driven increase.
- (23) On May 27, 2015, the Board of Trustees approved a funding plan for Other Post-Employment Benefits Other than Pensions (OPEB) and a change to the financial presentation. The change consisted of funding \$2,500,000 on an ongoing basis from the Unrestricted General Fund and paying the Retirees Health Premiums from the interest earned on the OPEB Trust. If the interest earned from the OPEB Trust did not cover the health premiums' annual cost in any given fiscal year, the difference would be covered by the Unrestricted General Fund.
- (24) The total Unrestricted General Fund ongoing revenues of \$225,382,802 and ongoing expenditures estimated at \$229,432,525, projects an ongoing budget deficit of \$4,049,723. However, the College actual results have consistently performed better than budgeted, due to underspending and conservative budget assumptions. This deficit is primarily due to increases in expenditures such as salary progression; 2.31% COLA salary increase for all employee groups and Faculty contract increase, effective July 1, 2021; reinstatement of the OPEB Ongoing Contribution; increases in CalSTRS and CalPERS employer contributions; and New Resources Allocation Phase 13.

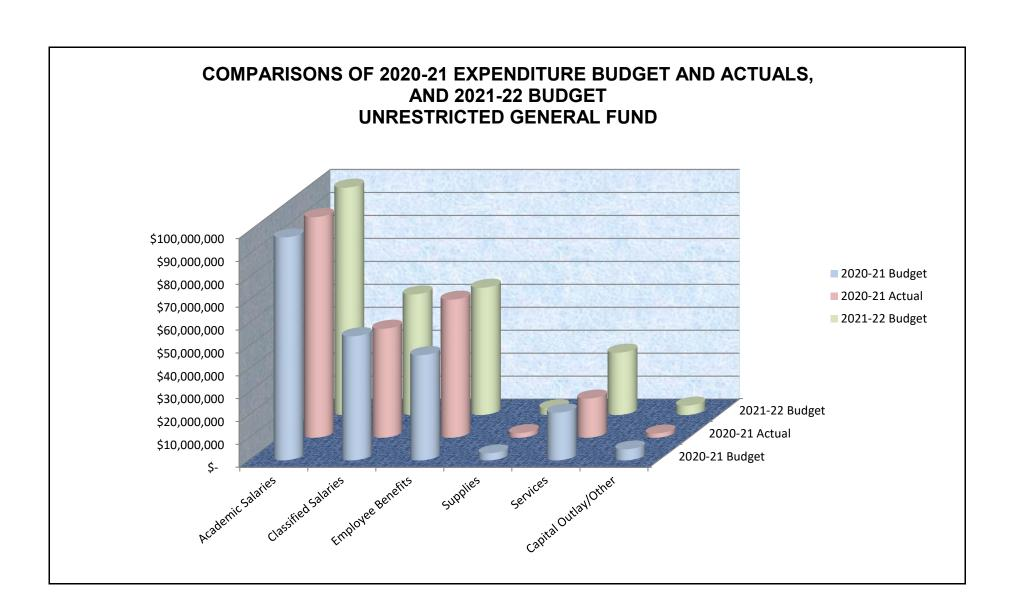
### 2020-21 ACTUALS AND 2021-22 ADOPTED BUDGET - FOOTNOTES

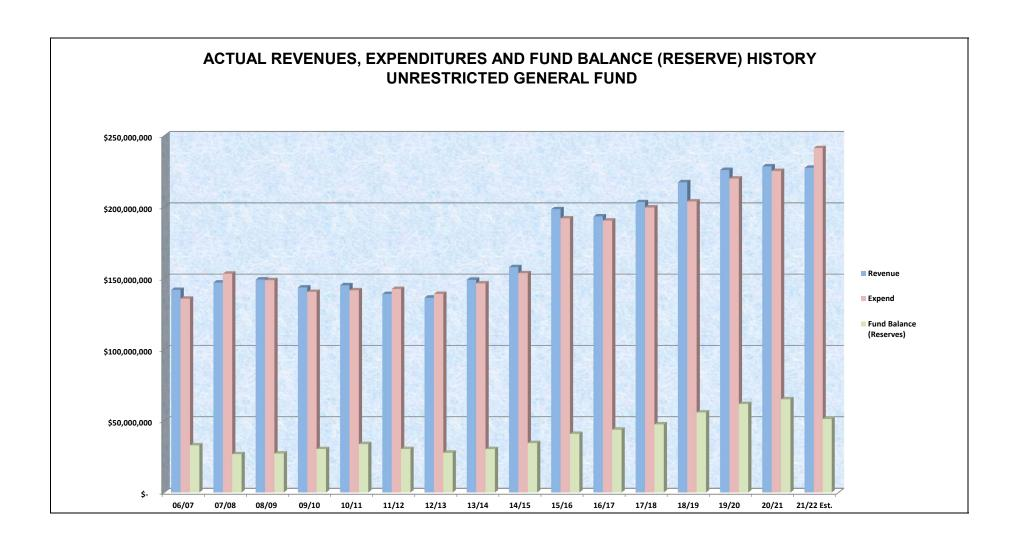
### **Unrestricted General Fund**

(25) Includes the following one-time expenditure budgets:

Purchases in Progress	\$ 884,167
Carryover Budgets	2,102,155
Immediate Needs Requests – One-time	60,000
Position Funded with One-Time Funds	260,874
Auxiliary Services Unfunded PERS Liability	333,869
Computer Replacement Program	<u>250,000</u>
	\$ 3,891,065

- (26) Due to the additional one-time revenues and unexpended line budget items in the 2020-21 fiscal year, the College is in a position to make additional one-time payments. Therefore, on June 23, 2021, the Board of Trustees approved to make a \$1,000,000 Contribution to OPEB Trust and pay \$2,000,000 of Retirees Health Premiums from the Unrestricted General Fund.
- (27) Includes savings for a few frosted positions and positions temporarily funded with HEERF funds as they are intimately related to the COVID-19 Pandemic.





### **SUMMARY OF FUND BALANCES - ALL FUNDS**

FUND	FUND DESCRIPTION	ACCOUNT NUMBER	DESCRIPTION		2020-21 ACTUALS		2021-22 BUDGET
13	Unrestricted General Fund-Revenue Generated	794001	Assigned Fund Balance - Revenue Generated	\$	12,228,058	¢	10,722,362
11	Unrestricted General Fund	794007	Assigned Fund Balance - New Resources Allocation Requests	φ	1,942,588	φ	10,722,302
11	Unrestricted General Fund	794009	Assigned Fund Balance - Carryovers and Purchases in Progress		2,986,322		_
11	omesticied concrair and	794010	Assigned Fund Balance - 2019-20 One-Time Expenditures		7,354,424		-
11	Unrestricted General Fund	795001	Unassigned Fund Balance - 10% Board Policy		22,529,886		24,133,019
11	Unrestricted General Fund	795002	Unassigned Fund Balance		18,139,389		16,536,256
			onabolghou i ana Dahanbo	\$	65,180,667		51,391,637
17	Restricted General Fund	792001	Restricted Fund Balance - Parking	\$	650,449	\$	-
17	Restricted General Fund	792002	Restricted Fund Balance - Lottery		5,725,343		-
				\$	6,375,792	\$	-
	0.7.5	70000	B 15 1B 1 8 18 1	•	07.445	•	07.000
33	Child Development Fund	792003	Restricted Fund Balance - Child Development	\$	27,145	\$	27,288
33	Child Development Fund	794003	Assigned Fund Balance - Child Development		1,193,279	Φ.	931,718
				\$	1,220,424	\$	959,006
34	Farm Operations Fund	794004	Assigned Fund Balance - Farm Operations	\$	209,140	\$	128,271
٠.	. a.m. operations and		Thought and Datanoo Tanin Operations	\$	209,140	\$	128,271
				-			
39	Health Services Fund	792004	Restricted Fund Balance - Health Services	\$	1,242,596	\$	1,153,805
39	Health Services Fund	795003	Unassigned Fund Balance - Miscellaneous Health Services		179,448		166,387
				\$	1,422,044	\$	1,320,192
						_	
41	Capital Outlay Projects Fund	792005	Restricted Fund Balance - Revenue Lease Bonds (COPS)	\$	223,618	\$	223,618
41	Capital Outlay Projects Fund	795004	Unassigned Fund Balance - Capital Outlay	_	10,220,720		702,479
				\$	10,444,338	\$	926,097

#### **SUMMARY OF FUND BALANCES - ALL FUNDS**

FUND	FUND DESCRIPTION	ACCOUNT NUMBER	DESCRIPTION		2020-21 ACTUALS		2021-22 BUDGET
43	Capital Outlay Projects/Redevelopment Fund	792009	Restricted Fund Balance - RDA West Covina	\$	4,433	¢	4,433
43	Capital Outlay Projects/Redevelopment Fund	792009	Restricted Fund Balance - RDA West Covina  Restricted Fund Balance - RDA Walnut	φ	217,042	φ	217,042
43	Capital Outlay Projects/Redevelopment Fund	792010	Restricted Fund Balance - RDA Wallidt Restricted Fund Balance - RDA La Puente		16,899		16,899
43	Capital Outlay Projects/Redevelopment Fund	792011	Restricted Fund Balance - RDA Covina		39,291		39,291
43	Capital Outlay Projects/Redevelopment Fund	792012	Restricted Fund Balance - RDA Industry		465,770		465,770
43	Capital Outlay Projects/Redevelopment Fund	792014	Restricted Fund Balance - RDA La Verne		147,448		147,448
43	Capital Outlay Projects/Redevelopment Fund	792015	Restricted Fund Balance - RDA Irwindale		40,895		40,895
43	Capital Outlay Projects/Redevelopment Fund	792016	Restricted Fund Balance - RDA Glendora		25,549		25,549
43	Capital Outlay Projects/Redevelopment Fund	792017	Restricted Fund Balance - RDA San Dimas		72,692		72,692
43	Capital Outlay Projects/Redevelopment Fund	792018	Restricted Fund Balance - RDA Pomona		218,659		218,659
43	Capital Outlay Projects/Redevelopment Fund	792019	Restricted Fund Balance - RDA Baldwin Park		29,454		29,454
43	Capital Outlay Projects/Redevelopment Fund	792020	Restricted Fund Balance - Redevelopment Agencies		7,566,364		7,242,329
43	Capital Outlay Projects/Redevelopment Fund	792021	Restricted Fund Balance - Redevelopment Interest		494,331		544,331
			•	\$	9,338,827	\$	9,064,792
44	2010 BAN Construction Fund	792023	Restricted Fund Balance - BAN Interest	\$	119,251 119,251	\$	34,930
				<u> </u>	119,251	Ф	34,930
45	Bond Construction Series 2013A Fund	792006	Restricted Fund Balance - Bond Projects	\$	3,697,477	\$	-
45	Bond Construction Series 2013A Fund	792007	Restricted Fund Balance - Bond Interest		220,024		60,555
				\$	3,917,501	\$	60,555
46	Bond Construction Series 2015C Fund	792006	Restricted Fund Balance - Bond Projects	\$	136,281	\$	-
46	Bond Construction Series 2015C Fund	792007	Restricted Fund Balance - Bond Interest		272,043		275,043
				\$	408,324	\$	275,043
47	2017 BAN Construction Fund	792022	Restricted Fund Balance - BAN Projects	\$	1,817,727	\$	9,442
47	2017 BAN Construction Fund	792023	Restricted Fund Balance - BAN Interest		497,589		517,589
				\$	2,315,316	\$	527,031
48	2019 BAN Construction Fund	792022	Restricted Fund Balance - BAN Projects	\$	219,039	\$	-
48	2019 BAN Construction Fund	792023	Restricted Fund Balance - BAN Interest	•	221,611	•	224,611
				\$	440,650	\$	224,611

#### **SUMMARY OF FUND BALANCES - ALL FUNDS**

FUND	FUND DESCRIPTION	ACCOUNT NUMBER	DESCRIPTION	2020-21 ACTUALS	2021-22 BUDGET
49 49	Bond Construction Series 2019A Fund Bond Construction Series 2019A Fund	792022 792023	Restricted Fund Balance - BAN Projects Restricted Fund Balance - BAN Interest	100,652,400 5,771,341 106,423,741	\$ 6,771,341 6,771,341
71 71 71	Associated Students Trust Fund Associated Students Trust Fund Associated Students Trust Fund	792024 792025 792026	Restricted Fund Balance - Associated Students Restricted Fund Balance - Emergency Fund Restricted Fund Balance - Student Center	\$ 2,043,232 250,000 318,876 2,612,108	\$ 1,771,744 250,000 477,510 2,499,254
72	Student Representation Fee Trust Fund	792027	Restricted Fund Balance - Student Representation	\$ 115,518 115,518	\$ 116,018 116,018
74	Student Financial Aid Trust Fund	795005	Unassigned Fund Balance - Student Financial Aid	\$ 7,327 7,327	\$ 5,327 5,327
75	Scholarship and Loan Trust Fund	792028	Restricted Fund Balance - Scholarships and Loan	\$ 323,657 323,657	\$ <u>-</u>
79 79	Other Trust Funds Other Trust Funds	794005 794005	Assigned Fund Balance - Mt SAC Cross Country Invitational Assigned Fund Balance - Mt SAC Relays	\$ 316,414 284,011 600,425	\$ 96,694 1,799 98,493

2021-22 INTERFUND TRANSFERS

	INTERFUND TRANSFERS-OUT		INTERFUND TRANSFERS-IN	AMOUNT	DESCRIPTION
FUND	FUND NAME	FUND	FUND NAME	AWOONT	DESCRIPTION
11	Unrestricted General Fund	34	Farm Operation Fund	\$ 79,000	Livestock Feed
11	Unrestricted General Fund	74	Student Financial Aid Trust	323,878	FSEOG 21/22 District Match
17	Restricted General Fund	74	Student Financial Aid Trust	3,855,298	Student Success Comp (SSCG ) 21/22
			TOTAL	\$ 4,258,176	

#### TOTAL COMPUTATIONAL REVENUE (TCR)

	2017-18 Actuals	%	2018-19 Actuals	%	2019-20 Actuals	%	2020-21 Budget	%	2021-22 Adopted Budget	<u></u> %
STUDENT CENTERED FUNDING FORMULA (SCF Base Allocation	F) \$ -		\$ 138,852,488	74%	\$ 148,847,242	76%	\$ 148,528,359	74%	\$ 156,052,553	75%
Supplemental Allocation	-		35,202,295	19%	33,727,944	17%	34,975,512	18%	34,689,684	17%
Student Success Allocation	-		13,428,627	7%	14,557,009	7%	16,088,792	8%	17,722,126	9%
TOTAL COMPUTATIONAL REVENUE (TCR)	\$ 176,424,297	100%	\$ 187,483,410	100%	\$ 197,132,195	100%	\$ 199,592,663	100%	\$ 208,464,363	(1) 100%
REVENUE SOURCES Property Taxes	\$ 56,187,738	32%	\$ 55,722,983	30%	\$ 57,837,322	29.3%	\$ 61,661,014	30.9%	\$ 62,730,694	30.1%
EPA (Education Protection Account	24,474,877	14%	31,112,627	17%	16,777,333	8.5%	53,163,113	26.6%	42,973,985	20.6%
Student Enrollment Fees	9,254,518	5%	9,902,949	5%	8,710,876	4.4%	8,644,584	4.3%	9,506,266	4.6%
State General Apportionment	86,507,164	49%	90,744,851	48%	112,966,586	57.3%	74,912,814	37.5%	92,211,096	44.2%
TOTAL AVAILABLE REVENUE	\$ 176,424,297	100%	\$ 187,483,410	100%	\$ 196,292,117	99.6%	\$ 198,381,525	99.4%	\$ 207,422,041	99.5%
DEFICIT					\$ (840,078)		\$ (1,211,138)		\$ (1,042,322)	(1)

#### Notes:

<sup>(1)</sup> The College continues to be in Emergency Conditions and the FTE budget for the SCFF is at the 2019-20 P-1 level. Revenue Deficit is calculated at 0.5%.

### MT. SAN ANTONIO COLLEGE 2019-20 STUDENT CENTERED FUNDING FORMULA

(Based on February 2020 Counts, Recalculation, June 2021)

Seale Allocation   2016-10 Basic Allocation   2016-10 Basic Allocation   2016-10 Basic Allocation   2016-10 Basic Allocation   2018-10 Basic Allocation   2018-2018-2018-2018-2018-2018-2018-2018-	Salic Allocation   2015-18 Basic Allocation		METRICS				Rates		Total	%
1011-101 Basic Allocation   1011-101   10	2019-19 Basic Allocation 2019-20 Projected Basic Allocation    Public 2019-20 COLA   2 2009   Public 2019-20 Cola   2 24700-30   Adjustment   Total   2 24700-30   Adjustment	Base Allocation: 70%								
Plus: 2019-20 CCLA @ 3-20%   2019-20 Projected Basic Allocation	Plus: 2019-20 COLA @ 3-20% 2019-20 COLA @ 3-20% 2019-20 Projected Basic Allocation    Punded FTEs Projection	Basic Allocation								
Fig. 2019-20 Projected Basic Allocation    Funded FTEs Projection	## Funded FTEs Projection    Syears   Plus: 2019-20   Cleas:   Total	2018-19 Basic Allocation						\$	6,529,640	
Funded FTEs Projection   Saverage	Funded FTEs Projection   Saverage   Plus: 2019-20   Average   Plus:	Plus: 2019-20 COLA @ 3.26%							212,867	
Student Success Matrics   Promise	Plus: 2019-20   Adjustment   Total	2019-20 Projected Basic Allocation							6,742,507	
Average   Growth   Adjustment   Total	Average   Growth   Adjustment   Total			Funded FTEs	s Projection					
Credit   Capability   Capabil	Credit   Capability   Capabil	FTEs Description	3 Years	Plus: 2019-20	Less:	Total				
Special Admit Credit   153.26   6.455.30   111.88   - 6.567.18   5.622   36.920.312     Noncredit   1.455.67   101.13   12.89   1.569.69   3.381   5.306.543     Associate Degrees   BASE ALLOCATION \$ 148,847,242   76!     Supplemental Component: 20%	Special Admit Credit   153.26   6.455.30   111.88   - 6.567.18   5.622   36.303.12   111.88   - 6.567.18   5.622   36.303.12   111.88   - 6.567.18   5.622   36.303.12   111.88   - 6.567.18   5.622   36.303.12   111.88   - 6.567.18   5.622   36.303.12   111.88   - 6.567.18   5.622   36.303.12   111.88   - 6.567.18   5.622   36.303.12   111.88   - 6.567.18   5.622   36.303.12   111.88   - 6.567.18   5.622   36.303.12   111.88   - 6.567.18   5.622   36.303.12   111.88   - 6.567.18   5.622   36.303.12   111.88   - 6.567.18   5.622   36.303.12   111.88   - 6.567.18   5.622   36.303.12   111.88   - 6.567.18   5.622   36.303.12   111.88   - 6.567.18   5.622   36.303.12   111.88   - 6.567.18   5.622   36.303.12   111.88   - 6.567.18   111.88   - 6.567.18   111.88   - 6.567.18   111.88   - 6.567.18   111.88   - 6.567.18   111.88   - 6.567.18   111.88   - 6.567.18   111.88   - 6.567.18   111.88   - 6.567.18   111.88   - 6.567.18   111.88   - 6.567.18   111.88   - 6.567.18   111.88   - 6.567.18   - 6		Average	Growth	Adjustment	lotai				
Noncredit   1.456.67   101.13   1.289   1.599.99   3.81   5.00.543   5.00.5	Supplemental Component: 20%   Supplemental Component: 20%   Points   See Per Point   Total Outcomes   Supplemental Component: 20%   Points   See Per Point   Total Outcomes   Supplemental Component: 20%   Points   See Per Point   Total Outcomes   Supplemental Component: 20%   Points   See Per Point   Total Outcomes   Supplemental Component: 20%   Points   See Per Point   Total Outcomes   Supplemental Component: 20%   Points   See Per Point   Total Outcomes   Supplemental Component: 20%   Points   See Per Point   Total Outcomes   Supplemental Component: 20%   Points   See Per Point   Total Outcomes   Supplemental Component: 20%   Points   See Per Point   Total Outcomes   Supplemental Component: 20%   Points   See Per Point   Total Outcomes   Points   Supplemental Component: 20%   Points   Supplemental Component: 20%   Points   See Per Point   Total Outcomes   Points   Poin	Credit	24,709.36		-	24,709.36	\$4,009	\$	99,059,831	
Associate Degrees	Associate Degree for Transfer (Promise)   Supplemental AlloCation   Say, 273, 34   17, 38, 38, 38, 38, 38, 38, 38, 38, 38, 38		153.26		(7.75)	145.51	5,622		818,049	
Supplemental Component: 20%   Supplemental Component: 20%   Supplemental Component: 20%   Supplemental Metrics   Points   Sper Point   Total Outcomes   1   Substitution   1   Substit	Supplemental Component: 20%   Supplemental Metrics   Points   Sper Point   Total Outcomes   1   Supplemental Metrics   Supplemental Metrics   1   Supplemental Metrics   Supplemental Metr				-					
Supplemental Component: 20%   Supplemental Metrics   Points   September   Total Outcomes   1   Solds   1,005   948   1,0236,504   1   Solds   1,005   948   1,426,740   1   Solds   1,505   948   1,426,740   1   Solds   1,426,74	Supplemental Component: 20%   Supplemental Metrics   Points   Sper Point   Total Outcomes   1   Solds   1.0798   948   \$10,236,504   1.088,407,402   76   1   Solds   1.095   948   2.206,700   1   Solds   2.206,700   2.20	Noncredit					3,381		5,306,543	
Supplemental Metrics   Points   Sept Point   Total Outcomes   Point   Supplemental Metrics   Point   Supplemental AlloCation   Supplemental AlloCation   Supplemental Metrics   Point   Supplemental AlloCation   Supplemental Metrics   Supplemental AlloCation   Supplemental AlloCation   Supplemental Metrics   Supplemental AlloCation   Supplemental Metrics   Supplemental AlloCation   Supplemental AlloCation   Supplemental Metrics   Supplemental AlloCation   Supplemental AlloCation   Supplemental Metrics   Supplemental AlloCation   Supplemental Metrics   Supplemental AlloCation   Supplemental AlloCation   Supplemental Metrics   Supplemental AlloCation   Supplemental Metrics   Supplemental AlloCation   Supplemental Supplemental AlloCation   Supplemental AlloCation   Supplemental Supplemental AlloCation   Supplemental Supplemen	Supplemental Motrics   Points   Septembries   Points   Septembries   Supplemental Motrics   1   Sold   10,798   Sold   10,296   504   14,26,740   1   Sold   10,596   948   22,064,700   10,596   948   22,064,700   10,596   948   22,064,700   10,596   948   22,064,700   10,596   948   22,064,700   10,596   948   22,064,700   10,596   948   22,064,700   10,596   948   22,064,700   10,596   948   22,064,700   10,596   948   22,064,700   10,596   948   22,064,700   10,596   948   22,064,700   10,596   948   22,064,700   10,596   948   22,064,700   10,596   948   22,064,700   10,596   948   22,064,700   10,596   10		32,773.59	213.01	5.14	32,991.74				
Points   Separation   Points   Separation	Points   Second   Second   Points   Second   Points   Second   Points   Second   S	Associate Degrees				BASE ALLO	CATION	\$	148,847,242	76%
Test	1   \$948   10,798   \$948   \$10,236,504   \$48   \$10,236,504   \$48   \$10,236,504   \$48   \$10,236,504   \$48   \$10,236,504   \$48   \$10,236,504   \$48   \$10,236,504   \$48   \$10,236,504   \$48   \$10,236,504   \$48   \$10,236,504   \$48   \$10,236,504   \$48   \$10,236,504   \$48   \$22,064,700   \$48   \$22,064,700   \$48   \$22,064,700   \$48   \$22,064,700   \$48   \$22,064,700   \$48   \$22,064,700   \$48   \$22,064,700   \$48   \$22,064,700   \$48   \$22,064,700   \$48   \$	Supplemental Component: 20%								
Test	1   \$948   10,798   \$948   \$10,236,504   \$48   \$10,236,504   \$48   \$10,236,504   \$48   \$10,236,504   \$48   \$10,236,504   \$48   \$10,236,504   \$48   \$10,236,504   \$48   \$10,236,504   \$48   \$10,236,504   \$48   \$10,236,504   \$48   \$10,236,504   \$48   \$10,236,504   \$48   \$22,064,700   \$48   \$22,064,700   \$48   \$22,064,700   \$48   \$22,064,700   \$48   \$22,064,700   \$48   \$22,064,700   \$48   \$22,064,700   \$48   \$22,064,700   \$48   \$22,064,700   \$48   \$									
1   \$948   1.505   948   1.426,740	1   \$948   1.505   948   2.264,740   948   22.064,700   948	Supplemental Metrics		Points	\$ Per Point	<b>Total Outcomes</b>				
1   \$948   23,275   948   22,064,700	Supplemental Allocation   Supplemental   Supplemental Allocation   Supplemental   Supplemental Allocation   Supplemental	Pell		1	\$948	10,798	\$948	\$	10,236,504	
Supplemental AlloCation   \$33,727,944   175	Supplemental Allocation   \$33,727,944   17						948		1,426,740	
Student Success Metrics	Student Success Metrics   Associate Degree for Transfer   Associate Degrees   1,460   3   \$559   746   1,677   2,447,861   1,677   2,447,861   1,677   2,447,861   1,677   2,447,861   1,677   2,447,861   1,677   2,447,861   1,677   2,447,861   1,677   2,447,861   1,677   2,447,861   1,677   2,447,861   1,677   2,447,861   1,677   2,447,861   1,677   2,447,861   1,677   2,447,861   1,677   2,447,861   1,677   2,447,861   1,677   2,447,861   1,677   2,447,861   1,678   1,67	Promise Grant		1	\$948	23,275	948		22,064,700	
Student Success Metrics	Student Success Metrics   Associate Degree for Transfer   Associate Degrees   1,460   3   \$559   746   1,677   2,447,861   1,677   2,447,861   1,677   2,447,861   1,677   2,447,861   1,677   2,447,861   1,677   2,447,861   1,677   2,447,861   1,677   2,447,861   1,677   2,447,861   1,677   2,447,861   1,677   2,447,861   1,677   2,447,861   1,677   2,447,861   1,677   2,447,861   1,677   2,447,861   1,677   2,447,861   1,677   2,447,861   1,677   2,447,861   1,678   1,67	Associate Degree for Transfer (Promise)			SUPL	EMENTAL ALLO	CATION	\$	33.727.944	17%
Success Metrics	Associate Degree for Transfer Associate Degree for Transfer Associate Degree for Transfer Associate Degrees 1,460 3 \$559 1,460 1,677 2,447,861 Credit Certificates 18+ units 298 2 \$559 598 1,118 333,537 17 ansfer Level Math and English 598 2 \$559 598 1,118 668,937 17 ansfer for a four-year university 1,397 1,5 \$559 1,397 839 1,171,105 9 Career Technical Education Units 5,036 1 \$559 5,036 559 2,815,124 Regional living wage within one year of completion 2,616 1 \$559 2,616 559 1,462,530 Associate Degrees 8 859 4,5 \$141 452 846 \$382,392 Associate Degrees 1 \$690 4,5 \$141 1 \$690 635 545,247 Associate Degrees 1 \$600 3 \$141 1 50 423 63,450 Arransfer to a four-year university 7772 2,25 \$141 1 2,522 212 533,403 Regional living wage within one year of completion 834 1,5 \$141 2,522 212 533,403 Associate Degrees 1 \$140 2,522 115 \$141 2,522 212 533,403 Associate Degrees 6 From Services of Credit Certificates 16+ units 1 \$150 3 \$141 1 2,522 212 533,403 Associate Degree for Transfer Level Math and English Associate Degree for Transfer Associate Degree for T			<u> </u>					, , , , , , , , , , , , , , , , , , , ,	
Associate Degree for Transfer	Associate Degree for Transfer	Student Success Component: 10%								
Associate Degree for Transfer	Associate Degrees for Transfer	Success Metrics	3 Year Average	Points	\$ Per Point	Total Outcomes				
Associate Degrees	Associate Degrees		746				\$2 236	\$	1 668 801	
Credit Certificates 18+ units	Credit Certificates 18+ units   298   2   \$559   298   1,118   333,537     Transfer Level Math and English   598   2   \$559   599   1,118   668,937     Transfer Level Math and English   5,036   1   \$559   5,036   559   2,815,124     Associate Degree for Transfer   452   6   \$141   452   \$846   \$382,392     Transfer Level Math and English   510   3   \$141   216   423   91,509     Transfer to a four-year university   772   2,25   \$141   2,522   212   533,403     Regional living wage within one year of completion   3   Year Average   Points   Points   Total Outcomes     Transfer Level Math and English   26   3   \$141   216   423   91,509     Transfer Level Math and English   216   3   \$141   2772   317   244,811     Po Career Technical Education Units   2,522   1.5   \$141   2,522   212   533,403     Regional living wage within one year of completion   3   \$141   1,182   423   499,966     Credit Certificates 16+ units   228   2   \$141   2,28   282   64,390     Transfer Level Math and English   335   2   \$141   1,040   212   220,031     Po Career Technical Education Units   2,522   1,5   \$141   1,182   423   499,966     Credit Certificates 16+ units   228   2   \$141   2,28   282   64,390     Transfer Level Math and English   335   2   \$141   3,733   141   526,353     Regional living wage within one year of completion   3,733   1   \$141   3,733   141   526,353     STUDENT SUCCESS ALLOCATION   14,557,009   7   \$100   \$	•					. ,	٠		
Transfer to a four-year university 9	Transfer to a four-year university   1,397   1.5   \$559   1,397   559   2,815,124									
9 Career Technical Education Units Regional living wage within one year of completion    3 Year Average   Points   \$ Per Point   Total Outcomes   \$ Secure S	9 Career Technical Education Units Regional living wage within one year of completion  3 Year Average   Points   \$Per Point   Total Outcomes   \$846   \$382,392   \$846   \$382,3	Transfer Level Math and English	598	2	\$559	598	1,118		668,937	
Success Metrics for Pell Students	Success Metrics for Pell Students	Transfer to a four-year university	1,397	1.5	\$559	1,397	839		1,171,105	
Success Metrics for Pell Students	Associate Degree for Transfer	9 Career Technical Education Units	5,036	1	\$559	5,036	559		2,815,124	
Associate Degree for Transfer Associate Degrees B59 A.5 \$141 \$150 \$150 \$150 \$150 \$150 \$150 \$150 \$15	Associate Degree for Transfer Associate Degree for Transfer Associate Degree for Transfer Associate Degrees Associate Degrees B59	Regional living wage within one year of completion	2,616	1	\$559	2,616	559		1,462,530	
Associate Degree for Transfer Associate Degrees B59 A.5 \$141 \$150 \$150 \$150 \$150 \$150 \$150 \$150 \$15	Associate Degree for Transfer Associate Degree for Transfer Associate Degree for Transfer Associate Degrees Associate Degrees B59		2 Voor Avorago							
Associate Degrees	Associate Degrees Credit Certificates 16+ units Transfer Level Math and English Transfer to a four-year university 9 Career Technical Education Units Associate Degrees Associate Degrees Transfer to a four-year university 9 Career Technical Education Units Associate Degrees Transfer to a four-year university 9 Career Technical Education Units Associate Degree for Transfer Associate Degrees 1,182 1,182 2,28 2,1,182 3,141 1,182 423 490,986 Credit Certificates 16+ units 2,522 1,15 3,141 2,522 2,12 3,3403 2,141 2,522 2,12 3,3403 2,163 2,17 2,17 2,182 2,183 2,194	Success Metrics for Pell Students								
Credit Certificates 16+ units	Credit Certificates 16+ units							\$	•	
Transfer Level Math and English Transfer to a four-year university 9 Career Technical Education Units Regional living wage within one year of completion  3 Year Average Associate Degrees Credit Certificates 16+ units Credit Certificates 16+ units Transfer tevel Math and English Transfer Level Math and English Total Outcomes  8 Per Point Total Outcomes Points Total Outcomes 1 1,603 1 1,60	Transfer Level Math and English Transfer to a four-year university 9 Career Technical Education Units Associate Degrees Credit Certificates 16+ units Credit Certificates 16+ units Transfer to a four-year university 9 Career Technical Education Units Regional living wage within one year of completion  3 Year Average 603 4 \$141 \$252 \$212 \$33,403 212 \$176,321  Points  Success Metrics for Promise Grant Students Associate Degree for Transfer Associate Degrees 1,182 3 \$141 \$1,82 \$423 \$499,986 Credit Certificates 16+ units 228 2 \$141 \$28 \$28 \$64,390 Transfer Level Math and English 335 \$2 \$141 \$335 \$282 \$94,470 Transfer to a four-year university 9 Career Technical Education Units Regional living wage within one year of completion  STUDENT SUCCESS ALLOCATION \$14,557,009 77  2019-20 STUDENT CENTERED FUNDING FORMULA - ESTIMATED \$197,132,195 \$100								•	
Transfer to a four-year university 9 Career Technical Education Units 2,522 1.5 \$141 772 317 244,811 9 Career Technical Education Units 2,522 1.5 \$141 2,522 212 533,403 Regional living wage within one year of completion 834 1.5 \$141 834 212 176,321	Transfer to a four-year university 9 Career Technical Education Units 82,522 1.5 \$141 772 317 244,811 9 Career Technical Education Units 834 1.5 \$141 2,522 212 533,403 8 1.5 \$141 834 212 176,321									
9 Career Technical Education Units Regional living wage within one year of completion  834  1.5  \$141  \$34  2.522  212  533,403  212  176,321   Success Metrics for Promise Grant Students Associate Degree for Transfer Associate Degrees  1,182  3 \$\frac{4}{3}\$ \$\frac{1}{4}\$ \$\frac{1}	9 Career Technical Education Units Regional living wage within one year of completion  834  1.5  \$141  834  212  176,321  834,03  834  834  834  834  834  834  834  8	ŭ					_		,	
Regional living wage within one year of completion   834   1.5   \$141   834   212   176,321	Regional living wage within one year of completion   834   1.5   \$141   834   212   176,321									
Associate Degree for Transfer Associate Degrees 1,182 3 \$141 1,182 423 499,986 Credit Certificates 16+ units 228 2 \$141 228 282 64,390 Transfer Level Math and English 335 2 \$141 1,040 Transfer to a four-year university 9 Career Technical Education Units Regional living wage within one year of completion  STUDENT SUCCESS ALLOCATION \$ 14,557,009 76  2019-20 STUDENT CENTERED FUNDING FORMULA - ESTIMATED \$ 197,132,195 1006	Associate Degree for Transfer Associate Degrees 1,182 3 \$141 1,182 423 499,986 Credit Certificates 16+ units 228 2 \$141 228 282 64,390 Transfer Level Math and English 335 2 \$141 1,040 212 220,031 9 Career Technical Education Units Regional living wage within one year of completion  STUDENT SUCCESS ALLOCATION \$ 14,557,009 70  2019-20 STUDENT CENTERED FUNDING FORMULA - ESTIMATED \$ 197,132,195 1000									
Associate Degree for Transfer Associate Degrees 1,182 3 \$141 1,182 423 499,986 Credit Certificates 16+ units 228 2 \$141 228 282 64,390 Transfer Level Math and English 335 2 \$141 1,040 Transfer to a four-year university 9 Career Technical Education Units Regional living wage within one year of completion  STUDENT SUCCESS ALLOCATION \$ 14,557,009 76  2019-20 STUDENT CENTERED FUNDING FORMULA - ESTIMATED \$ 197,132,195 1006	Associate Degree for Transfer Associate Degrees 1,182 3 \$141 1,182 423 499,986 Credit Certificates 16+ units 228 2 \$141 228 282 64,390 Transfer Level Math and English 335 2 \$141 1,040 212 220,031 9 Career Technical Education Units Regional living wage within one year of completion  STUDENT SUCCESS ALLOCATION \$ 14,557,009 70  2019-20 STUDENT CENTERED FUNDING FORMULA - ESTIMATED \$ 197,132,195 1000								,	
Associate Degree for Transfer 603 4 \$141 603 \$564 \$340,092 Associate Degrees 1,182 3 \$141 1,182 423 499,986 Credit Certificates 16+ units 228 2 \$141 228 282 64,390 Transfer Level Math and English 335 2 \$141 1,040 1.5 \$141 1,040 212 220,031 9 Career Technical Education Units 3,733 1 \$141 1,466 1 \$263,553 Regional living wage within one year of completion 1,466	Associate Degree for Transfer  Associate Degrees  Associate Degrees  1,182 3 \$141 1,182 423 499,986 Credit Certificates 16+ units 228 2 \$141 228 282 64,390 Transfer Level Math and English 335 2 \$141 1,040 212 220,031 Transfer to a four-year university 1,040 1.5 \$141 1,040 212 220,031 9 Career Technical Education Units 3,733 1 \$141 1,466 141 226,353 Regional living wage within one year of completion  STUDENT SUCCESS ALLOCATION \$ 14,557,009 77  2019-20 STUDENT CENTERED FUNDING FORMULA - ESTIMATED \$ 197,132,195 100	Success Metrics for Promise Grant Students	3 Year Average	Points	\$ Per Point	Total Outcomes				
Associate Degrees	Associate Degrees		603				\$564	\$	340 092	
Credit Certificates 16+ units         228         2         \$141         228         282         64,390           Transfer Level Math and English         335         2         \$141         335         282         94,470           Transfer to a four-year university         1,040         1.5         \$141         1,040         212         220,031           9 Career Technical Education Units         3,733         1         \$141         3,733         141         526,353           Regional living wage within one year of completion         1,466         1         \$141         1,466         141         206,659    STUDENT SUCCESS ALLOCATION \$ 14,557,009  76  2019-20 STUDENT CENTERED FUNDING FORMULA - ESTIMATED \$ 197,132,195  1009  REVENUE DEFICIT @ 0.95% \$ (840,078)	Credit Certificates 16+ units         228         2         \$141         228         282         64,390           Transfer Level Math and English         335         2         \$141         335         282         94,470           Transfer to a four-year university         1,040         1.5         \$141         1,040         212         220,031           9 Career Technical Education Units         3,733         1         \$141         3,733         141         526,353           Regional living wage within one year of completion         1,466         1         \$141         1,466         141         206,659    STUDENT SUCCESS ALLOCATION \$ 14,557,009  7  2019-20 STUDENT CENTERED FUNDING FORMULA - ESTIMATED \$ 197,132,195  1007  REVENUE DEFICIT @ 0.95% \$ (840,078)	•						٠		
Transfer Level Math and English Transfer to a four-year university 9 Career Technical Education Units Regional living wage within one year of completion  Transfer to a four-year university 1,040 1,5 \$141 1,040 212 220,031 3,733 1 \$141 3,733 141 526,353 141 206,659  STUDENT SUCCESS ALLOCATION \$ 14,557,009 70  2019-20 STUDENT CENTERED FUNDING FORMULA - ESTIMATED \$ 197,132,195 1005  REVENUE DEFICIT @ 0.95% \$ (840,078)	Transfer Level Math and English Transfer to a four-year university 9 Career Technical Education Units Regional living wage within one year of completion  Transfer to a four-year university 1,040 1,5 \$141 1,040 212 220,031 9 Career Technical Education Units 3,733 1 \$141 3,733 141 526,353 141 206,659  TUDENT SUCCESS ALLOCATION \$ 14,557,009 7  2019-20 STUDENT CENTERED FUNDING FORMULA - ESTIMATED \$ 197,132,195 100  REVENUE DEFICIT @ 0.95% \$ (840,078)									
Transfer to a four-year university 9 Career Technical Education Units 3,733 1 \$141 3,733 141 526,353 Regional living wage within one year of completion 1,466 1 \$141 1,466 141 206,659	Transfer to a four-year university 9 Career Technical Education Units 3,733 1 \$141 1,040 212 220,031 526,353 Regional living wage within one year of completion 1,466 1 \$141 1,466 141 206,659									
9 Career Technical Education Units 3,733 1 \$141 3,733 141 526,353 Regional living wage within one year of completion 1,466 1 \$141 1,466 141 206,659	9 Career Technical Education Units 3,733 1 \$141 3,733 141 526,353 Regional living wage within one year of completion 1,466 1 \$141 1,466 141 206,659	•								
Regional living wage within one year of completion	Regional living wage within one year of completion   1,466									
2019-20 STUDENT CENTERED FUNDING FORMULA - ESTIMATED \$ 197,132,195 1009  REVENUE DEFICIT @ 0.95% \$ (840,078)	2019-20 STUDENT CENTERED FUNDING FORMULA - ESTIMATED \$ 197,132,195 100'  REVENUE DEFICIT @ 0.95% \$ (840,078)									
REVENUE DEFICIT @ 0.95% \$ (840,078)	REVENUE DEFICIT @ 0.95% \$ (840,078)				STUDENT	SUCCESS ALLO	CATION	\$	14,557,009	7%
REVENUE DEFICIT @ 0.95% \$ (840,078)	REVENUE DEFICIT @ 0.95% \$ (840,078)		2019-20 ST	UDENT CENTER						100%
			2010 20 01						•	.507
	TOTAL AVAILABLE REVENUE \$ 196,292,117								, , ,	

#### MT. SAN ANTONIO COLLEGE

#### 2020-21 STUDENT CENTERED FUNDING FORMULA

(Based on February 2020 Counts, Second Principal Apportionment, August 2021)

	METRICS				Rates		Total	%
Base Allocation: 70%								
Basic Allocation								
2019-20 Basic Allocation						\$	6,742,507	
Plus: 2020-21 COLA @ 0.00%							<del>-</del>	
2019-20 Projected Basic Allocation							6,742,507	
		Funded FTE	s Projection	T				
FTEs Description	3 Years	Plus: 2020-21	Less:	Total				
	Average	Growth	Adjustment	10141				
Credit	24,629.82			24,629.82	\$ 4,009	\$	98,740,948	
Special Admit Credit	145.51			145.51	5,622		818,049	
CDCP	6,567.18			6,567.18	5,622		36,920,312	
Noncredit	1,569.69			1,569.69	3,381		5,306,543	
	32,912.20	-	-	32,912.20				
Associate Degrees				BASE ALLO	CATION	\$	148,528,359	74%
Supplemental Component: 20%								
Supplemental Metrics		Points	\$ Per Point	<b>Total Outcomes</b>				
Pell		1	\$948	12,161	\$ 948	\$	11,528,628	
AB540 (Exemption Nonresident Tuition)		1	\$948	1,492	948		1,414,416	
Promise Grant		1	\$948	23,241	948		22,032,468	
Associate Degree for Transfer (Promise)			SUPL	EMENTAL ALLO	CATION	\$	34.975.512	18%
Student Success Component: 10%				-			,,,,,,,	
Student Success Component. 10%		<u> </u>			-			
Success Metrics	3 Year Average	Points	\$ Per Point	Total Outcomes				
Associate Degree for Transfer	981	4	\$559	981	\$ 2,236	\$	2,192,771	
Associate Degrees	1,478	3	\$559	1,478	1,677	Ψ.	2,479,165	
Credit Certificates 18+ units	277	2	\$559	277	1,118		309,686	
Transfer Level Math and English	820	2	\$559	820	1,118		917,133	
Transfer to a four-year university	1,447	1.5	\$559	1,447	839		1,213,589	
9 Career Technical Education Units	5,008	1	\$559	5,008	559		2,799,286	
Regional living wage within one year of completion	3,218	1	\$559	3,218	559		1,798,676	
	3 Year Average				1			
Success Metrics for Pell Students		Points	\$ Per Point	Total Outcomes				
Associate Degree for Transfer	604	6	\$141	604	\$ 846	\$	511,266	
Associate Degrees	851	4.5	\$141	851	635		539,748	
Credit Certificates 16+ units	135	3	\$141	135	423		57,246	
Transfer Level Math and English	312 782	2.25	\$141 \$141	312 782	423 317		132,117 247,984	
Transfer to a four-year university 9 Career Technical Education Units	2,499	1.5	\$141	2,499	212		528,539	
Regional living wage within one year of completion	1,040	1.5	\$141	1,040	212		219,960	
				1	1			
Success Metrics for Promise Grant Students	3 Year Average	Points	\$ Per Point	<b>Total Outcomes</b>				
Associate Degree for Transfer	796	4	\$141	796	\$ 564	\$	448,756	
Associate Degrees	1,177	3	\$141	1,177	423		497,730	
Credit Certificates 16+ units	211	2	\$141	211	282		59,502	
Transfer Level Math and English	483	2	\$141	483	282		136,206	
Transfer to a four-year university	1,062	1.5	\$141	1,062	212		224,683	
9 Career Technical Education Units	3,693	1	\$141	3,693	141		520,666	
Regional living wage within one year of completion	1,802	1	\$141	1,802	141		254,082	
			STUDENT	SUCCESS ALLO	CATION	\$	16,088,792	8%
	2019-20 ST	UDENT CENTER	RED FUNDING F	ORMULA - EST	MATED	\$	199,592,663	100%
		DEITT GEITTE						
		002.11		VENUE DEFICIT	@ 1.0%		(1,211,138)	

#### MT. SAN ANTONIO COLLEGE

#### 2021-22 STUDENT CENTERED FUNDING FORMULA

(Based on February 2020 Counts, Second Principal Apportionment, August 2021)

Secretarian		METRICS				Rates		Total	%
Public 2012-20 CLA @ 6.07%   2014-20   2014-	Base Allocation: 70%								
14.84   14.85   14.8	Basic Allocation								
Purided FTEs Projection   3 Years   Puris 2011-22   Puris 20	2020-21 Basic Allocation						\$	6,742,507	
Purided FTEs Projection   3 Years   Puris 2011-22   Puris 20	Plus: 2021-22 COLA @ 5.07%							341,845	
Pius: 2021-22   Aless:	2019-20 Projected Basic Allocation							7,084,352	
Pius: 2021-22   Aless:	·	1	Fundad ETE	Projection		1			
Average   Growth   Adjustment   Iotal	ETEc Description	2 ٧		•					
Special Admit Credit   145.51   6.567.18	TES DESCRIPTION				Total				
Company   Comp	Credit	24,629.82			24,629.82	\$ 4,212	\$	103,740,802	
Associate Degree   1,569,69   3,591,20   3	Special Admit Credit	145.51			145.51	5,907		859,528	
Supplemental Component: 20%   Supplemental Metrics   Points   Sper Point   Total Outcomes   1,480,032   996   1,486,032   1,486,032   1,389,684   1,486,032   1,389,684   1,486,032   1,389,684   1,486,032   1,389,684   1,486,032   1,389,684   1,486,032   1,389,684   1,486,032   1,389,684   1,486,032   1,389,684   1,486,032   1,389,684   1,486,032   1,389,684   1,486,032   1,389,684   1,486,032   1,389,684   1,486,032   1,389,684   1,486,032   1,389,684   1,486,032   1,389,684   1,486,032   1,389,684   1,486,032   1,389,684   1,486,032   1,	CDCP	6,567.18			6,567.18	5,907		38,792,332	
Supplemental Component: 20%   Supplemental Component: 20%   Supplemental Metrics   Pell   1   Sope   10,913   Sope   10,899,348   AB540 (Exemption Nonresident Tuition)   1   Sope   1,492   Sope   22,44   Sope   22,344   Sope   23,448   Sope   24,486	Noncredit	1,569.69			1,569.69	3,552		5,575,539	
Supplemental Metrics   Points   Sper Point   Total Outcomes   1   \$996   10,913   \$996   \$10,869,348   AB540 (Exemption Nonresident Tuition)   1   \$996   22,424   996   22,343,304   40,905   22,424   996   22,343,304   40,905   22,424   996   22,343,304   40,905   40,905   40		32,912.20	-	-	32,912.20	Ī			
Points   Second   Points   P	Associate Degrees				BASE ALLO	CATION	\$	156,052,553	75
Points   Second   Points   P	Supplemental Component: 20%								
1   \$996   1.0,913   \$996   \$1,089,948   996   22,334,304   1   \$996   1.492   996   22,334,304   1   \$996   22,424   996   22,334,304   996   22,334,304   996   22,334,304   996   22,334,304   996   22,334,304   996   22,334,304   996   22,334,304						T			
1   \$996   1.0,913   \$996   \$1,0889,348   996   22,334,304	Supplemental Metrics		Points	\$ Per Point	Total Outcomes				
1   \$996   1.492   996   22,334,304			1	\$996	10,913	\$ 996	\$	10,869,348	
1   \$996   22,424   996   22,334,304	AB540 (Exemption Nonresident Tuition)		1	\$996	1,492	•			
Student Success Metrics	, ,		1					22,334,304	
Student Success Metrics	Associate Degree for Transfer (Promise)		İ	SUPL	FMENTAL ALLO	CATION	\$	34 689 684	179
Associate Degree for Transfer Associate Degrees  1,111  4 \$587 1,117  5 2,348 \$ 2,608,150  Associate Degrees  1,1479 3 \$587 1,174 1,761 2,605,136  Credit Certificates 18+ units  273 2 \$587 1,099 1,174 320,186  Transfer to a four-year university  9 Career Technical Education Units Associate Degree for Transfer  Associate Degree multiplicates 18+ units  3 Year Average  Points  \$ Per Point Total Outcomes  \$ 2,348 \$ 2,608,150  2,605,136  2,605,136  2,605,136  2,73 1,174 320,186  2,907,174 1,184,204  Transfer to a four-year university  1,497 1,5 \$587 1,099 1,174 1,184,204  1,497 1,5 \$587 1,497 881 1,318,234  9 Career Technical Education Units  Associate Degree for Transfer  685 6 \$148 685 \$ 88 \$ 608,364  687 559,573  Credit Certificates 16+ units  132 3 \$148 132 444 58,786  Transfer Level Math and English  Transfer to a four-year university  9 Career Technical Education Units  Associate Degree for Transfer  Associate Degree for Transfer  Associate Degree for Transfer  Associate Degrees  840 4.5 \$148 840  667 559,573  7,786  7,				30. 2.		- CALLIOIT	Ť	04,000,004	
Associate Degree for Transfer Associate Degrees 1,1111 Associate Degrees 1,479 Associate Degrees 1,479 Associate Degrees 1,479 Associate Degrees 1,479 Associate Degrees 1,479 Associate Degrees 1,479 Associate Degrees 1,479 Associate Degrees 1,479 Associate Degrees 1,479 Associate Degrees 1,479 Associate Degrees 1,479 Associate Degrees 1,479 Associate Degrees 1,497 Associate Degrees 1,497 Associate Degrees Associate Degree for Transfer Associate Degree for Transfer Associate Degree for Transfer Associate Degree for Transfer Associate Degrees Associate Degrees Associate Degrees Associate Degrees Associate Degrees Associate Degrees Associate Degrees Associate Degrees Associate Degrees Associate Degrees Associate Degrees Associate Degrees Associate Degrees Associate Degrees Associate Degrees Associate Degrees Associate Degree for Transfer Associate Degrees Associate Degrees Associate Degrees Associate Degrees Associate Degrees Associate Degrees Associate Degrees Associate Degrees Associate Degrees Associate Degree for Transfer Associate Degrees Associate Degrees Associate Degree for Transfer Associate D	Student Success Component: 10%								
Associate Degree for Transfer Associate Degrees 1,1111 Associate Degrees 1,1479 3 \$587 1,171 3 2,348 \$2,608,150 Associate Degrees 1,1479 3 \$5887 1,479 1,761 2,605,136 Transfer Level Math and English 1,009 2 \$5887 1,009 1,174 1,184,204 Transfer Level Math and English 1,009 2 \$5887 1,009 1,174 1,184,204 Transfer to a four-year university 1,497 1,5 \$5887 1,497 881 1,318,234 9 Career Technical Education Units Associate Degree for Transfer 685 6 \$148 685 \$88 \$608,364 Associate Degrees Associate Degrees 840 4.5 \$148 840 667 559,573 Credit Certificates 16+ units 132 3 \$148 132 444 58,786 Transfer Level Math and English 1385 3 \$148 132 444 58,786 Transfer to a four-year university 9 Career Technical Education Units Regional living wage within one year of completion  3 Year Average Points Per Point Total Outcomes  Associate Degrees 685 6 \$148 860 667 559,573 Credit Certificates 16+ units 132 3 \$148 132 444 58,786 Transfer Level Math and English 385 3 \$148 132 444 58,786 Transfer to a four-year university 799 2.25 \$148 799 333 266,429 9 Career Technical Education Units Regional living wage within one year of completion  3 Year Average Points Per Point Total Outcomes  Associate Degrees 1,161 3 \$148 587 4 5149 Transfer to a four-year university 1,041 1.5 \$148 2,487 223 553,338 Credit Certificates 16+ units 2,066 2 \$148 597 \$502 \$51,007 Associate Degrees 1,161 3 \$148 1,161 444 515,335 Transfer to a four-year university 1,095 1.5 \$148 1,095 223 243,563 9 Career Technical Education Units 3,617 1 \$1,614 3,617 148 555,267 Regional living wage within one year of completion  4019-20 STUDENT CENTERED FUNDING FORMULA - ESTIMATED \$208,464,363 100		3 Year Average							
Associate Degrees									
Credit Certificates 18+ units   273   2   \$587   273   1,174   320,186	•					•	\$		
Transfer Level Math and English Transfer to a four-year university 9 Career Technical Education Units Associate Degrees Associate Degrees 1 685 1 7 89 1 886 1 1,184,204 1 1						• '			
Transfer to a four-year university 9 Career Technical Education Units 4,931 1 9 S887 1,497 1 9 Career Technical Education Units 4,931 1 9 S887 1,981,105						• '			
9 Career Technical Education Units Regional living wage within one year of completion  3 Year Average   Points   \$Per Point   Total Outcomes   \$888   \$608,364   \$67   \$59,573   \$70,000									
Success Metrics for Pell Students									
Success Metrics for Pell Students						ł			
Associate Degree for Transfer 685 6 \$148 685 \$88 \$608,364 Associate Degrees	Regional living wage within one year of completion	3,375	1	\$587	3,375	587		1,981,105	
Associate Degree for Transfer	Cusasaa Matrica fay Dall Chudanta	3 Year Average	Pointo	\$ Por Point	Total Outcomes				
Associate Degrees		605				¢ 000	æ	600 364	
Credit Certificates 16+ units   132   3   \$148   132   444   58,786							φ		
Transfer Level Math and English Transfer Level Math and English Transfer to a four-year university 9 Career Technical Education Units Regional living wage within one year of completion  3 Year Average Points Poin	•								
Transfer to a four-year university 9 Career Technical Education Units 2,487 1.5 \$148 799 333 266,429 9 Career Technical Education Units 2,487 1.5 \$148 2,487 223 553,338 Regional living wage within one year of completion  Success Metrics for Promise Grant Students Associate Degree for Transfer Associate Degrees 1,161 3 \$148 1,161 444 515,335 Credit Certificates 16+ units 206 2 \$148 206 296 60,893 Transfer Level Math and English 608 2 \$148 608 296 179,829 Transfer to a four-year university 9 Career Technical Education Units Regional living wage within one year of completion  STUDENT SUCCESS ALLOCATION \$ 17,722,126 9 \$ \$ \$ \$ \$ \$ \$ \$ \$ \$ \$ \$ \$ \$ \$ \$ \$ \$									
9 Career Technical Education Units Regional living wage within one year of completion  1,104  1.5 \$148 2,487 223 553,338  245,650  Success Metrics for Promise Grant Students Associate Degree for Transfer Associate Degrees 1,161 3 \$148 1,161 444 515,335  Credit Certificates 16+ units Credit Certificates 16+ units 608 2 \$148 008 296 60,893  Transfer Level Math and English Fransfer to a four-year university 9 Career Technical Education Units Regional living wage within one year of completion  1,104  1.5 \$148 2,487 223 553,338 245,650  Points Per Point Total Outcomes  897 \$592 \$531,007 44 \$148 897 592 \$531,007 44 \$15,335 608 2 \$148 1,161 444 515,335 608 2 \$148 608 296 60,893 608 2 \$148 608 296 179,829 608 2 \$148 1,095 223 243,563 9 Career Technical Education Units Regional living wage within one year of completion  2019-20 STUDENT CENTERED FUNDING FORMULA - ESTIMATED  2019-20 STUDENT CENTERED FUNDING FORMULA - ESTIMATED  REVENUE DEFICIT @ 0.5% \$ (1,042,322)	•								
Regional living wage within one year of completion									
Associate Degree for Transfer Associate Degrees  1,161 3 \$148 \$97 \$592 \$531,007  Associate Degrees 1,161 3 \$148 1,161 444 515,335  Credit Certificates 16+ units 206 2 \$148 206 296 60,893  Transfer Level Math and English 608 2 \$148 608 296 179,829  Transfer to a four-year university 1,095 1.5 \$148 1,095 223 243,563 9 Career Technical Education Units 3,617 1 \$148 3,617 148 535,267  Regional living wage within one year of completion  STUDENT SUCCESS ALLOCATION \$ 17,722,126 9  2019-20 STUDENT CENTERED FUNDING FORMULA - ESTIMATED \$ 208,464,363 100					,				
Associate Degree for Transfer Associate Degrees  1,161 3 \$148 \$97 \$592 \$531,007  Associate Degrees 1,161 3 \$148 1,161 444 515,335  Credit Certificates 16+ units 206 2 \$148 206 296 60,893  Transfer Level Math and English 608 2 \$148 608 296 179,829  Transfer to a four-year university 1,095 1.5 \$148 1,095 223 243,563 9 Career Technical Education Units 3,617 1 \$148 3,617 148 535,267  Regional living wage within one year of completion  STUDENT SUCCESS ALLOCATION \$ 17,722,126 9  2019-20 STUDENT CENTERED FUNDING FORMULA - ESTIMATED \$ 208,464,363 100						- T			
Associate Degrees			Points	\$ Per Point	Total Outcomes				
Credit Certificates 16+ units         206         2         \$148         206         296         60,893           Transfer Level Math and English         608         2         \$148         608         296         179,829           Transfer to a four-year university         1,095         1.5         \$148         1,095         223         243,563           9 Career Technical Education Units         3,617         1         \$148         3,617         148         535,267           Regional living wage within one year of completion         1,902         1         \$148         1,902         148         281,422    STUDENT SUCCESS ALLOCATION \$ 17,722,126 9  2019-20 STUDENT CENTERED FUNDING FORMULA - ESTIMATED \$ 208,464,363 100  REVENUE DEFICIT @ 0.5% \$ (1,042,322)	Associate Degree for Transfer	897		\$148	897	\$ 592	\$	531,007	
Transfer Level Math and English 608 2 \$148 608 296 179,829  Transfer to a four-year university 1,095 1.5 \$148 1,095 223 243,563  9 Career Technical Education Units 3,617 1 \$148 3,617 148 535,267  Regional living wage within one year of completion 1,902 1 \$148 1,902 148 281,422  STUDENT SUCCESS ALLOCATION \$ 17,722,126 9  2019-20 STUDENT CENTERED FUNDING FORMULA - ESTIMATED \$ 208,464,363 100  REVENUE DEFICIT @ 0.5% \$ (1,042,322)	Associate Degrees	1,161	3	\$148	1,161	444		515,335	
Transfer to a four-year university 1,095 1.5 \$148 1,095 223 243,563 9 Career Technical Education Units 3,617 1 \$148 3,617 148 535,267 Regional living wage within one year of completion 1,902 1 \$148 1,902 148 281,422	Credit Certificates 16+ units	206		\$148	206	296		60,893	
9 Career Technical Education Units 3,617 1 \$148 3,617 148 535,267 Regional living wage within one year of completion 1,902 1 \$148 1,902 148 281,422	Transfer Level Math and English	608	2	\$148	608	296		179,829	
Regional living wage within one year of completion   1,902   1   \$148   1,902   148   281,422	Transfer to a four-year university	1,095	1.5	\$148	1,095	223		243,563	
Regional living wage within one year of completion         1,902         1         \$148         1,902         148         281,422           STUDENT SUCCESS ALLOCATION         \$ 17,722,126         9           2019-20 STUDENT CENTERED FUNDING FORMULA - ESTIMATED         \$ 208,464,363         100           REVENUE DEFICIT @ 0.5%         \$ (1,042,322)		3,617				•			
2019-20 STUDENT CENTERED FUNDING FORMULA - ESTIMATED \$ 208,464,363 100  REVENUE DEFICIT @ 0.5% \$ (1,042,322)	Regional living wage within one year of completion	1,902	1	\$148	1,902	148		281,422	
REVENUE DEFICIT @ 0.5% \$ (1,042,322)				STUDENT	SUCCESS ALLO	CATION	\$	17,722,126	9'
REVENUE DEFICIT @ 0.5% \$ (1,042,322)		2019-20 ST	UDENT CENTER	ED FUNDING F	ORMULA - EST	MATED	\$	208,464,363	100
				RE\	PENUE DEFICIT	(a) U.5%	D.	(1,042.322)	

### NEW MANAGEMENT AND CLASSIFIED POSITIONS UNRESTRICTED GENERAL FUND - ONGOING

POSITION	FTE	DΛI	NGE	MONTHS	NAME	ACCOUNT NUMBER			ACCOUNT	TOTAL SALARY &		
NUMBER	FIE	INAI	NGL	WIONTHS	NAME	FUND	ORG	ACCT	PROG	ACTV	PERCENT	BENEFITS
NEW RESOL	IDCES V	1100	ATION	I DUASE 12	ONCOING							
CA9292	1.000	A	95	12	Vacant-Coordinator, Project/Program	11000	200000	211000	673000	2100	100.00%	\$ 109,737
CA9292	1.000	Α	95	3	Vacant-Coordinator, Project/Program (Jul-Sep)	11000	200000	211000	673000	2100	100.00%	(27,429) 82,308
CO9976	1.000	С	97	12	Vacant-Human Resources Analyst	11000	200000	213000	673000	2100	100.00%	\$ 144,085
CO9976	1.000	Ċ	97	6	Vacant-Human Resources Analyst (Jul-Dec)	11000	200000	213000	673000	2100	100.00%	(72,039)
												72,046
MA0001	1.000	М	17	12	Vacant-Director, Educational Technology & Distance Learning	11000	320000	121000	601000	1200	100.00%	\$ 197,354
MA9954	1.000	М	19	12	Vacant-Assoc. Dean, Lib. & Lrning Res	11000	320000	121000	601000	1200	100.00%	(210,496)
CA9253	1.000	Α	81	12	Vacant-Administrative Specialist III	11000	320000	211000	601000	2100	100.00%	97,033 83,891
CA9287	1.000	Α	95	12	Dolores Mahan (Coordinator, Deaf and Hard of Hearing Services)	11000	522100	211000	642000	2100	100.00%	\$ 117,325
CA9286	1.000	Α	81	12	Madison Stute (Administrative Specialist III)	11000	340000	211000	601000	2100	100.00%	93,944
CA9629	1.000	Α	75	12	Vacant-Administrative Specialist II (0.35 FTE)	11000	300100	211000	493000	2100	100.00%	36,673
CA9506	1.000	Α	69	12	Vacant-Admissions and Rec Spec II (A59 to A69)	11000	502000	211000	620000	2100	100.00%	6,755
ME9994	1.000	М	1	12	Madelyn Arballo (From AVP, SCE to Provost)	11000	410000	121000	601000	1200	100.00%	54,115
CO9975	1.000	С	85	12	Vacant-Executive Assistant II (A88 to C85)	11000	410000	213000	493000	2100	100.00%	27,042
CA9254	1.000	Α	107	12	Vacant-Instructional Services Analyst	11000	300210	211000	601000	2100	100.00%	120,542
MA0002	1.000	М	15	12	Vacant-Director, Short-Term Vocational Education	11000	999920	121000	000000	1200	100.00%	185,265
											SUBTOTAL	\$ 879,906

### NEW MANAGEMENT AND CLASSIFIED POSITIONS UNRESTRICTED GENERAL FUND - ONGOING

POSITION	FTE	RAN	GE	MONTHS	NAME		ACC	NUN TNUC	MBER		ACCOUNT	TOTAL
NUMBER	r i E	IVAIV	OL .	WONTHS	IVAIVIL	FUND	ORG	ACCT	PROG	ACTV	PERCENT	ENEFITS
NEW POSITI	ΟΝ ΔΡΡΙ	ROVEI	) RV T	HE DRESI	DENT'S CABINET:							
CA9409	1.000	A	107	12	Christina Estrada (Instructional Services Analyst)	11000	300210	211000	493000	2100	100.00%	\$ 137,467
											SUBTOTAL	\$ 137,467
POSITIONS	REMOVE	D AND	) APP	ROVED BY	THE PRESIDENT'S CABINET:							 
CA9336	1.000	A	108	12	Vacant-Police Officer	11000	631000	211000	695000	2100	100.00%	\$ (122,482)
CA9337	1.000	Α	108	12	Vacant-Police Officer	11000	630000	211000	677000	2100	53.00%	(64,911)
CA9338	1.000	Α	108	12	Vacant-Police Officer	11000	631000	211000	695000	2100	100.00%	(122,481)
CA9984	1.000	Α	140	12	Vacant-Database Administrator	11000	662000	211000	615000	2100	100.00%	(161,882)
											SUBTOTAL	\$ (471,756)
										GF	RANT TOTAL	\$ 545,617

### 2021-22 IMMEDIATE NEEDS REQUESTS/BUDGET INCREASES - ONGOING UNRESTRICTED GENERAL FUND

DEPARTMENT	DESCRIPTION		ACC	OUNT NUM	IBER		TOTAL
DEPARTMENT	DESCRIPTION	FUND	ORG	ACCT	PROG	ACTV	TOTAL
Human Resources	Reasonable accommodation for employee	11000	900300	561600	673000		\$ 64,000
Human Resources	Neutral mediator services to resolve employee relations and contract related dispute	11000	200000	561000	673000		25,000
Parking	Server hosting fees for automated parking meters	11000	631000	584000	695000		6,735
Technical Services	Technical Services Security camera licensing of Ocularis video management system		672500	584000	613000		11,000
						TOTAL	\$ 106,735

# NEW RESOURCES ALLOCATION PHASE 10 - 3 YEARS - ONGOING OPERATING EXPENSES (Approved by President's Cabinet on August 27, 2018 and October 23, 2018) As of June 16, 2021

DEPARTMENT-ORG/	DESCRIPTION		ACCO	UNT NUM	IBER		ONGO	NG 3 YRS		
CONTACT STAFF	DESCRIPTION	FUND	ORG	ACCT	PROG	ACTV	OPE	RATING		
Marketing and Communication Mai Uyen	Call Center	11000	505000	561000	671000		\$	45,000		
	TOTAL - PRESIDENT						\$	45,000		
Human Resources Abe Ali	Worforce Leaves	11000	200000	584000	673000		\$	15,000		
	TOTAL - HUMAN RESOURCES						\$	15,000		
Grants Adrienne Price	Increase to travel and conferences budget (Portion of budget was approved to be expended for Reclassification from Administrative Specialist IV to Grant Specialist)	11000	380000	521000	679000		\$	10,000		
	TOTAL - INSTRUCTION	•	•			•	\$	10,000		
DREAM Program Eric Lara	Professional legal services	11000	513200	511000	631000		\$	20,000		
Bridge Program Anabel Perez	Faculty liaisons	11000	513000	147000	493000	1200		10,753		
		11000	513000	3xxxx1	493000	1200		3,247		
ACCESS/Deaf Hard of Hearing	services for Deaf/Hardof Hearing (DHH)									
Malia Flood	students.	11000	522100	3xxxx1	499900	2200		18,341		
		\$	134,000							

TOTAL \$ 204,000

### 2020-21 PURCHASES IN PROGRESS UNRESTRICTED GENERAL FUND

#### Merchandise Not Received or Services Not Completed by June 30, 2021

PURCHASE ORDER NO	VENDOR ID	VENDOR	ACCOUNT NUMBER				TOTAL
P0068723	A02759475	Accounting Principals, Inc	11000	612000	561000	672000	\$ 5,015
P0068777			11000	355000	641300	213300	20,389
P0068641	A01421735	Amazon.com Inc	11000	312500	431000	190500	78
P0068844	A01421735	Amazon.com Inc	11000	314510	641300	191100	1,562
P0066612	A01421768	Anasazi Instrument	11000	312500	584000	190500	300
P0068130	A01421835	B & H Photo, Video, Pro Audio	11000	376000	431000	103000	189
P0068300	A01421839	BAVCO	11000	621000	589000	651000	770
P0068643	A01421919	Brevis Corp	11000	350000	431000	129900	73
P0068187	A03173286	Cagles Appliance Center	11000	621000	641300	651000	3,470
P0069140	A01421975	Cal Poly Pomona	11000	347000	583000	110100	570
P0068574	A01423842	Cengage Learning	11000	410500	431000	493087	35
P0067125	A03106675	City of Rancho Cucamonga	11000	355000	562000	213300	245
P0068853		Customink LLC	11000	900720	589200	649000	468
P0068609	A01422225	Data Plus Communications, Inc	11000	661000	451000	677000	1,998
P0068355	A01422298	Downtown Ford Sales	11900	631000	641400	695000	34,952
P0069234		Ellucian Company LP	11000	661000	584000	678000	8,800
P0069319	A02644889	Fairview Ford	11000	620000	582000	659000	26
P0069319	A02644889	Fairview Ford	11000	623000	641400	651000	11,607
P0069231	A02644889	Fairview Ford	11000	671000	641400	683000	30,667
P0067698	A01422440	Filmtools	11000	672000	641300	613000	4,533
P0068793	A01422443	First Fire Systems Inc	11000	621000	564000	651000	5,510
P0068649	A01422443	First Fire Systems Inc	11000	621000	589000	651000	65,224
P0069157	A01436182	Getinge USA Sales LLC	11900	313500	641400	040100	110,500
P0068295	A01422571	Grizzly Industrial	11000	352520	431000	095600	2,430
P0068537	A02934612	Gruver Ph D	11900	200000	511000	673000	4,430
P0069302	A03192047	GT Software Inc	11000	661000	584000	678000	7,979
P0066156	A01422581	HMC Architects	11000	900215	589000	660000	8,545
P0068012	A01422647	Home Depot	11000	311510	431000	010900	1,511
P0067121	A01422679	Image IV Systems Inc	11000	350000	564500	601000	344
P0067119	A01422679	Image IV Systems Inc	11000	355000	564500	213300	9
P0068403	A02818515	J & J's Sports	11000	363000	431000	083500	525
P0066772	A01422839	Konica Minolta Business Solutions, USA, Inc	11000	350000	564500	129900	88

### 2020-21 PURCHASES IN PROGRESS UNRESTRICTED GENERAL FUND

#### Merchandise Not Received or Services Not Completed by June 30, 2021

PURCHASE ORDER NO	VENDOR ID	VENDOR		ACCOUNT	NUMBER		TOTAL
P0066858	A01422839	Konica Minolta Business Solutions, USA, Inc	11000	360000	564500	601000	\$ 105
P0066552	A02666515	LDICA, LLC	11000	100000	564500	660000	319
P0068538	A02666515	LDICA, LLC	11000	502000	564500	620000	55
P0066455	A02666515	LDICA, LLC	11000	663000	564500	677000	1,704
P0066606	A01422900	Libert Cassidy Whitmore	11000	900000	571000	660000	10,669
P0069282	A01422900	Libert Cassidy Whitmore	11000	900000	571000	660000	15,000
P0068556	A01422940	Lowe's Co Inc	11000	336050	641300	130500	1,245
P0069143	A01436042	Manage Men, Inc	11000	325000	561000	675000	17,055
P0069143	A01436042	Manage Men, Inc	11000	325000	584000	675000	2,400
P0069412	A03201500	McKenna Engineering and Equipment Company, I	11000	621000	564000	651000	15,000
P0067943	A03171045	MRC Smart Technology Solutions	11000	663000	564500	677000	9,000
P0067893	A03100598	Nalco Water	11000	620110	564500	659000	18,352
P0066856	A02952983	Nossaman LLP	11000	900000	561000	660000	8,350
P0068930	A01436592	Oceanside Photo & Telescope, Inc	11000	314510	641300	191100	1,370
P0067159	A02835068	Oracle America, Inc (fka Sun Microsystems, Inc)	11000	661000	584000	678000	8,620
P0068637	A02997549	P & R Paper Supply Company, Inc	11000	960400	451600	659000	8,304
P0068061	A03150121	Production Access Group, LLC	11000	671000	589000	683000	2,280
P0068386	A02742479	Puretec Industrial Water	11000	621000	564000	651000	2,179
P0059445	A02988026	Questica Inc	11000	610000	561000	672000	3,201
P0059445	A02988026	Questica Inc	11000	610000	584000	672000	8,081
P0059445	A02988026	Questica Inc	11000	661000	584000	678000	7,399
P0069096	A01423416	Quinn Power Systems	11000	620110	564500	659000	48,139
P0069289	A01423416	Quinn Power Systems	11000	621000	564000	651000	4,103
P0068947	A01423445	Raymond Handling Solutions, Inc	11000	960400	589000	677000	673
P0069324	A01423579	Scott Equipment Inc	11000	621000	641400	651000	32,969
P0068968	A01423587	Sehi Computer Products, Inc	11000	300000	641200	660000	841
P0068610	A01423587	Sehi Computer Products, Inc	11000	313010	641500	170100	2,324
P0068589	A01423587	Sehi Computer Products, Inc	11000	332040	641600	140200	261
P0068978	A01423587	Sehi Computer Products, Inc	11000	421000	451500	493000	197
P0068949	A01423587	Sehi Computer Products, Inc	11000	502000	641500	620000	255
P0069303	A01423587	Sehi Computer Products, Inc	11000	512000	641600	645000	10,884
P0069304	A01423587	Sehi Computer Products, Inc	11000	661000	451500	678000	116

### 2020-21 PURCHASES IN PROGRESS UNRESTRICTED GENERAL FUND

#### Merchandise Not Received or Services Not Completed by June 30, 2021

PURCHASE ORDER NO	VENDOR ID	VENDOR		ACCOUNT	NUMBER		TO <sup>-</sup>	TAL
P0069304	A01423587	Sehi Computer Products, Inc	11000	661000	564000	678000	\$	75
P0068752	A01423587	Sehi Computer Products, Inc	11000	661000	641500	678000		1,077
P0069351	A01423587	Sehi Computer Products, Inc	11000	661000	641600	678000		5,328
P0066611	A01423636	Sirius Computer Solutions, Inc	11900	661000	561000	678000		6,730
P0068293	A01423687	Spectrum Chemical MFG. Corp	11000	312500	431000	190500		240
P0068682	A01423687	Spectrum Chemical MFG. Corp	11000	312500	641300	190500		2,373
P0068995	A01423722	Stericycle Environmental Solutions, Inc	11000	960200	556000	657000		18,812
P0066739	A01423733	Strata Information Group	11000	664000	561000	678000		44,044
P0066739	A01423733	Strata Information Group	11900	664000	561000	678000		56,700
P0068658	A02776831	Stump Fence Company	11000	621000	564000	651000		3,950
P0067319	A02737800	Turbo Data Systems Inc	11000	631000	561000	695000		23,722
P0069120	A01423900	Turf Star	11000	622000	641400	655000		30,602
P0069121	A01423900	Turf Star	11000	622000	641400	655000		14,170
P0068210	A02935937	Unified Power	11000	621000	564000	651000		1,412
P0069366	A02935937	Unified Power	11000	621000	564000	651000		15,077
P0068290	A02604864	United States Plastic Corp.	11000	312500	431000	190500		333
P0068653	A01423924	Veritiv Operating Company	11000	960400	451600	659000		9,323
P0068576	A02956124	Vintage King Audio, Inc	11000	372000	641400	100400		9,302
P0068419	A01423951	VS Athletics	11000	364000	431000	083550		3,963
P0067881	A03131697	Western Extrication Specialists, Inc	11000	355000	564000	213300		1,451
P0068381	A03131697	Western Extrication Specialists, Inc	11000	355000	641400	213300		10,338
P0069283	A02980964	Westfall Commercial Furniture	11000	100000	561000	660000		308
P0069283	A02980964	Westfall Commercial Furniture	11000	100000	641400	660000		1,728
P0069050	A02980964	Westfall Commercial Furniture	11000	500000	451000	660000		34,395
P0069050	A02980964	Westfall Commercial Furniture	11000	500000	589000	660000		7,172
P0069050	A02980964	Westfall Commercial Furniture	11000	500000	641200	660000		3,985
P0069320	A02980964	Westfall Commercial Furniture	11000	650000	641200	677000		789
P0069369	A02980964	Westfall Commercial Furniture	11000	650000	641200	677000		2,396
P0069251	A03192112	When I Work Inc	11000	522000	584000	642000		80
						TOTAL	\$ 8	84,167

#### 2020-21 CARRYOVER BUDGETS TO 2021-22 ONE-TIME BUDGET INCREASES UNRESTRICTED GENERAL FUND

	ACCC	UNT NUI	MBER		ACCOUNT NAME	DECORIDATION	TOTAL
FUND	ORG	ACCT	PROG	ACTV	ACCOUNT NAME	DESCRIPTION	TOTAL
11900	900242	721000	731000		Intrafund Transfer-Out	Management Travel and Conference	\$ 243,703
11900	900330	721000	731000		Intrafund Transfer-Out	Faculty Staff Development	85,360
11900	900331	721000	731000		Intrafund Transfer-Out	Great Classified Retreat	30,000
					TOTAL - HUMAN RESOURCES		\$ 359,063
11901	900640	641300	000000		New Equipment-\$1,000 to \$4,999	Instructional Equipment Carryover	\$ 1,445,295
					TOTAL - INSTRUCTION		\$ 1,445,295
11900	661000	232000	678000	2100	Professional Experts	Assist with special projects (Softdocs, CVC-OEI)	\$ 27,850
11900	661000	521000	678000		Travel and Conference	Training cloud initiative and high-end technical training for new staff	64,198
11900	661000	561000	678000		Contracted Services	IT Consultants (Questica, Sirius, backfill system administrator vacancy, and Fresh Desk)	106,949
11900	661000	641700	678000		Equipment	Emergency equipment replacement	98,800
					TOTAL - ADMINISTRATIVE SERVICES		\$ 297,797
					TOTAL CARRYOVERS		\$ 2,102,155

#### 2014-15 NEW RESOURCES ALLOCATION REQUESTS PHASE 1 (Approved by President's Cabinet March 24, 2015) As of June 30, 2021

DEPARTMENT-ORG/	DESCRIPTION		ACCO	UNT NU	MBER		TOTA	\L	TOTAL EXPENDITURES	TOTAL CARRYOVER	TOTAL EXPENDITURES	TOTAL CARRYOVER
CONTACT STAFF	DESCRIPTION	FUND	ORG	ACCT	PROG	ACTV	FUND	ED	FY 2015-16 FY 2019-20	TO FY 2020-21	FY 2020-21	TO FY 2021-22
Technical Services Kevin Owen	Implement Event Services Calendar and Labor Distribution Tracking Software	11900	670000	561000	683000		\$ 2	234,827	\$ 220,044	\$ 15,408	\$ 2,588	\$ 12,820
		11900	670000	584000	683000			2,170	1,984	-	-	-
		11900	670000	641600	683000			10,638	10,638	-	-	-
		11900	670000	521000	683000			26,361	22,860	3,062	-	3,062
	TOTAL - ADMINSTRATIVE SERVICES		l			l	\$ 2	73,996	\$ 255,526	\$ 18,470	\$ 2,588	\$ 15,882
	GRAND TOTAL						\$	273,996	\$ 255,526	\$ 18,470	\$ 2,588	\$ 15,882

### 2015-16 NEW RESOURCES ALLOCATION REQUESTS PHASE 4 (Approved by President's Cabinet October 13, 2015) As of June 30, 2021

DEPARTMENT-ORG/	DESCRIPTION		ACCC	UNT NU	MBER			TOTAL	EXF	TOTAL PENDITURES	C	TOTAL ARRYOVER	E	TOTAL XPENDITURES	C	TOTAL CARRYOVER
CONTACT STAFF	DESCRIPTION	FUND	ORG	ACCT	PROG	ACTV	ı	FUNDED	-	FY 2015-16 FY 2019-20	F	TO FY 2020-21	-	FY 2020-21		TO FY 2021-22
Human Resources Abe Ali	Pre-employment background investigations	11908	200000	561000	673000		\$	5,280	\$	1,250	\$	4,030	\$	-	\$	4,030
	TOTAL - HUMAN RESOURCES						\$	5,280	\$	1,250	\$	4,030	\$	-	\$	4,030
Aspire Francisco Dorame	Supplies/printing	11908	513400	589200	645000		\$	8,038	\$	4,298	\$	3,740	\$	-	\$	3,740
Student Services - General Audrey Yamagata-Noji	Supplies; Catering. VP Budget for recognition (supplies and	11908	500000	453200	660000			4,024		1,712		2,312		-		2,312
	events)	11908	500000	589200	660000			15,645		15,490		155		-		155
	TOTAL - STUDENT SERVICES		•	•			\$	27,707	\$	21,500	\$	6,207	\$	-	\$	6,207
Information Technology Antonio Bangloy	Document management - Phase 2 - Moving to paperless processes	11908	661000	561000	678000		\$	96,373	\$	45,813	\$	50,560	\$	-	\$	50,560
Public Safety Michael Williams	Keyboards for patrol vehicles/equipment for increased staffing	11908	631000	451000	695000			20,470		17,113		3,357		880		2,477
Public Safety Michael Williams	Increase training budget to enhance training for existing employees	11908	631000	521000	695000			12,583		12,346		237		-		237
Public Safety Michael Williams	Public Safety vehicles - funded by redirecting unused fund balances.	11908	631000	641400	695000			49,117		49,023		94		-		94
	TOTAL - ADMINSTRATIVE SERVICES						\$	178,543	\$	124,295	\$	54,248	\$	880	\$	53,368
	GRAND TOTAL						\$	211,530	\$	147,045	\$	64,485	\$	880	\$	63,605

DEPARTMENT-ORG/	DESCRIPTION		ACCC	UNT NU	MBER		TOTAL		OTAL NDITURES	TOTAL CARRYOVER TO	TOTAL EXPENDITURES	TOTAL CARRYOVER TO
CONTACT STAFF	DECOM! HON	FUND	ORG	ACCT	PROG	ACTV	FUNDED		016-17 TO 2019-20	FY 2020-21	FY 2020-21	FY 2021-22
Academic Senate Kelly Fowler	Climate Sustainability Action Plan	11909	900215	589000	660000		\$ 18,693	\$		\$ 18,693	\$ -	\$ 18,693
	TOTAL - INSTRUCTION						\$ 18,693	\$	-	\$ 18,693	-	\$ 18,693
Services Kevin Owen Chris Rodriguez Facilities Planning &	Refurbish the carpeting and audiovisual systems in the teleconference room, building 6-160  BUDGET REDUCTION COVID-19  Increase Maintenance budgets				613000 651000		\$ 59,977 18,608	·	55,577 17,444	\$ 4,400 1,164		\$ 1,164
Management Maintenance Gary Nellesen												
	TOTAL - ADMINISTRATIVE SERVICES						\$ 78,585	\$	73,021	\$ 5,564	- \$	\$ 5,564
	GRAND TOTAL						\$ 97,278	\$	73,021	\$ 24,257	'\$-	\$ 24,257

### 2016-17 NEW RESOURCES ALLOCATION REQUESTS PHASE 6 (Approved by President's Cabinet November 1, 2016 and Reaffirmed March 21, 2017) As of June 30, 2021

DEPARTMENT-ORG/	DESCRIPTION		ACCC	DUNT NU	MBER		TOTAL	TOTAL EXPENDITURES	TOTAL CARRYOVER	TOTAL EXPENDITURES		TOTAL RRYOVER
CONTACT STAFF	BESSIAI TION	FUND	ORG	ACCT	PROG	ACTV	FUNDED	FY 2016-17 TO FY 2019-20	TO FY 2020-21	FY 2020-21	FY	TO 2021-22
President Office William Scroggins	Consultants-Sustainability Action plan	11910	999990	589920	000000		\$ 30,000	\$ -	\$ 30,000	\$ -	\$	30,000
	TOTAL - PRESIDENT'S OFFICE						\$ 30,000	\$ -	\$ 30,000	\$ -	\$	30,000
Business Division Jennifer Galbraith	Student workers for Business Division	11910			601000		\$ 9,423	\$ 9,411	\$ -	\$ -	\$	-
		11910	330000	241000	070100	2200	4,713	-	4,725	-		4,725
		11910	330000	3xxxx1	601000	2100	577	400	177	-		177
		11910	330000	3xxxx1	070100	2200	287	-	287	-		287
	TOTAL - INSTRUCTION						\$ 15,000	\$ 9,811	\$ 5,189	\$ -	\$	5,189
Technical Services Kevin Owen/Mike Nichols	Centralized integrated security camera system - Phase 1	11910	672000	641700	613000		\$ 21,487	\$ 21,485	\$ -	\$ -	\$	-
		11910	672000	451000	613000		-	-	-	11,020		-
		11910	672000	561000	613000		6,865	-	6,865	6,865		-
		11910	672000	564500	613000		15,170	-	15,172	-		4,152
		11910	672000	584000	613000		56,478	-	56,478	56,478		-
Fiscal Services/ Purchasing Doug Jenson/ Angelic Davis	Canon office document scanners BUDGET REDUCTION COVID-19	11910	999990	589920	000000		2,617	-	2,617	-		2,617
Information Technology Antonio Bangloy	Ellucian security review	11910	661000	561000	678000		15,000	8,273	6,727	-		6,727
	TOTAL - ADMINISTRATIVE SERVICES		•	•	•		\$ 117,617	\$ 29,758	\$ 87,859	\$ 74,363	\$	13,496
	GRAND TOTAL						\$ 162,617	\$ 39,569	\$ 123,048	\$ 74,363	\$	48,685

#### 2017-2018 NEW RESOURCES ALLOCATION REQUESTS PHASE 7 Approved by President's Cabinet on July 11, 2017 and August 8, 2017 As of June 30, 2021

DEPARTMENT-ORG/	DESCRIPTION		ACCC	DUNT NU	MBER			TOTAL	TOTAL ONE-TIME EXPENDITURES		TOTAL CARRYOVER	TOTAL ONE-TIME	С	TOTAL SARRYOVER
CONTACT STAFF	DESCRIPTION	FUND	ORG	ACCT	PROG	ACTV		FUNDED	FY 2017-18 TO FY 2019-20		TO FY 2020-21	EXPENDITURES FY 2020-21		TO FY 2021-22
Human Resources Abe Ali	Diversity training and implementation	11911	999990	589920	000000		\$	14,000	\$	\$	14,000	\$	\$	14,000
	TOTAL-HUMAN RESOURCES						\$	14,000	\$ -	\$	14,000	\$ -	\$	14,000
Fiscal Services Doug Jenson/Marisa Ziegenhohn	Ellucian consultants - Fixed Asset module	11911	999990	589920	000000		\$	9,500	-	\$	9,500	\$ -	\$	9,500
	TOTAL-ADMINISTRATIVE SERVICES	•	•	•	•	•	\$	9,500	\$ -	\$	9,500	\$ -	\$	9,500
	GRAND TOTAL	TOTAL-HUMAN RESOURCES  ices   Ellucian consultants - Fixed Asset module   11911   999990   589920   000000    TOTAL-ADMINISTRATIVE SERVICES										\$ -	\$	23,500

#### 2017-2018 NEW RESOURCES ALLOCATION REQUESTS PHASE 8 (Approved by President's Cabinet on October 31, 2017) As of June 30, 2021

DEPARTMENT-ORG/	DESCRIPTION		ACCC	DUNT NU	MBER		TOTAL	EX	TOTAL KPENDITURES	C	TOTAL CARRYOVER	TOTAL ONE-TIME	TOTAL CARRYOVER
CONTACT STAFF	DESCRIPTION	FUND	ORG	ACCT	PROG	ACTV	FUNDED	F	Y 2017-18 TO 2019-20		TO FY 2020-21	EXPENDITURES FY 2020-21	TO FY 2021-22
Joe Jennum	Increase supply budget for new sports offerings, increase budget for entry fees, and	11912	364000	582000	083550		\$ 12,560	\$	11,724	\$	836	\$ (1,142)	\$ 1,978
	increase budget for travel and meals.	11912	364000	431000	083550		12,440		11,336		1,104	-	1,104
	TOTAL-INSTRUCTION						\$ 25,000	\$	23,060	\$	1,940	\$ (1,142)	\$ 3,082
Fiscal Services Doug Jenson	Temp support-budget software implementation	11912	999990	589920	000000		\$ 59,880	\$	-	\$	59,880	\$ -	\$ 59,880
	TOTAL-ADMINISTRATIVE SERVICES						\$ 59,880	\$	-	\$	59,880	\$ -	\$ 59,880
	GRAND TOTAL			\$ 84,880	\$	23,060	\$	61,820	\$ (1,142)	\$ 62,962			

## 2017-18 NEW RESOURCES ALLOCATION REQUESTS PHASE 9 (Approved By President's Cabinet on May 8, 2018, May 11, 2018 and July 17, 2018) As of June 30, 2021

DEPARTMENT-ORG/	DESCRIPTION		ACCC	UNT NU	MBER		TOTAL		TOTAL EXPENDITURES	TOTAL CARRYOVER	TOTAL EXPENDITURES	TOTAL CARRYOVER
CONTACT STAFF	DESCRIPTION	FUND	ORG	ACCT	PROG	ACTV	FUNDED		FY 2017-18 TO FY 2019-20	TO FY 2020-21	2020-21	TO 2021-22
Marketing and Communication Mai Uyen	Funding for marketing summer/fall enrollment.	11913	505000	583000	671000		\$ 49,8	370	\$ 47,711	\$ 2,159	\$ -	\$ 2,159
	TOTAL - PRESIDENT			l	L		\$ 49,8	370	\$ 47,711	\$ 2,159	\$ -	\$ 2,159
Human Resources Abe Ali	Interpreter services	11913			673000		,	296	\$ 1,296	\$ 1,175	\$ 1,175	\$ -
		11913	200000				5,0	000	1,296	6,704	-	6,704
		11913			673000		18,8		3,655	8,000	4,785	3,215
1					673000		3,6	355	3,655	614	614	-
		11913			673000	2100	1,1	132	977	2,579	2,579	1
Human Resources Abe Ali	Fit for duty medical exams	11913			673000		25,0		12,187	12,813	2,150	10,663
Human Resources Abe Ali	Legal assistance and advice for Human Resources and campus wide departments	11913	900300	571000	673000		50,0	000	43,130	6,870	6,870	-
	TOTAL - HUMAN RESOURCES						\$ 104,9	51	\$ 66,196	· · · · · · · · · · · · · · · · · · ·		\$ 20,582
Humanities and Social Sciences	Short-term Hourly for Division Office	11913			601000		\$ 32,6		\$ 28,368	\$ 4,000	\$ 4,000	\$ -
Division Office Karelyn Hoover		11913			601000		2,8	335	2,835	1	-	-
		11913			601000		1,9	958	1,953	241	241	1
Speech and Sign Success Center Karelyn Hoover	Supply budget	11913	340300	451000	080900		ţ	81	25	556	293	263
Business Consumer Sciences, Design Technology Jennifer Galbraith	Increased maintenance budget for equipment	11913	336000	564000	130100		23,9	905	-	23,905	-	23,905
Kinesiology Joe Jennum	Increase budgets for meals, travel, and entry fees for 22 teams	11913			083550		8,8	950	5,414	-	-	-
		11913			083550		59,1	150	46,928	6,182	5,496	686
		11913			083550			•	-	5,694	5,694	-
		11913	364000	589000	083550			•	•	3,882	3,505	377
	TOTAL - INSTRUCTION						\$ 129,9	83	\$ 85,523	\$ 44,460	\$ 19,229	\$ 25,231

### 2017-18 NEW RESOURCES ALLOCATION REQUESTS PHASE 9 (Approved By President's Cabinet on May 8, 2018, May 11, 2018 and July 17, 2018) As of June 30, 2021

DEPARTMENT-ORG/	DESCRIPTION		ACCC	UNT NU	MBER			TOTAL	TOTAL EXPENDITURES	TOT	OVER	TOTAL EXPENDITURES		OTAL RRYOVER
CONTACT STAFF	SECONII FICK	FUND	ORG	ACCT	PROG	ACTV	F	FUNDED	FY 2017-18 TO FY 2019-20	FY 202		2020-21	2	TO 021-22
Behavior and Wellness Team (BWT) Malia Flood	Travel and conference for 5 members of the BWT to attend the annual National Behavior Intervention Team Association (NaBITA) convention in San Antonio, Texas	11913	900720	521000	649000		\$	10,000	\$ 6,564	\$	3,436	\$ -	\$	3,436
	TOTAL - STUDENT SERVICES						\$	10,000	\$ 6,564	\$	3,436	\$ -	\$	3,436
Information Technology Anthony Moore	Technical training	11913	999990	589920	000000		\$	50,000	\$ -	\$	50,000	\$ -	\$	50,000
Information Technology/Fiscal Services Eric Turner/Doug Jenson	Website accessibility project - Phase I, Includes \$5,000 for Fiscal Services	11913	661000	561000	678000			25,000	7,178		17,822	2,616		15,206
Fiscal Services Doug Jenson / Rosa Royce	Additional funds to complete implementation of the Questica Budget software	11913	610000	584000	672000			100,000	98,337		1,663	-		1,663
Fiscal Services Doug Jenson / Rosa Royce	Contracted services to develop Self Service Salary Planner to extract daily/weekly job/position control transactional changes	11913	999990	589920	000000			12,000	-		12,000	-		12,000
Fiscal Services / Purchasing Doug Jenson/Angelis Davis	eProcurement Solution - Costs include user license fees for 3 years, system support & maintenance, set up fees, and training.  BUDGET REDUCTION COVID-19	11913	640000	584000	677000			73,164	50,882		22,282	22,282		-
Technical Services Kevin Owen Chris Rodriguez	Maintenance and replacement budget for maintaining and supporting classroom AV system.	11913	672500	451000	613000			4,827	-		4,827	3,627		1,200
Fiscal Services Doug Jenson/Rosa Royce	Ellucian Travel and Non Travel Expense Management powered by Chrome River	11913			000000			18,520	-		10,520	-		10,520
	including Pcard Automation.	11913	612000	584000	672000			8,000	8,000		8,000	8,000		-
	TOTAL - ADMINISTRATIVE SERVICES	·	•				\$	291,511	\$ 164,397	\$ 1	27,114	\$ 36,525	\$	90,589
	GRAND TOTAL						\$	586,315	\$ 370,391	\$ 2	15,924	\$ 73,927	\$	141,997

DEDARTMENT OF CA			ACC	OUNT N	UMBER		TOTAL	TOTAL CARRYOVER		тота	L CARRY0VER TO	2020-2021	UNEXPENDED	TOTAL	TOTAL CARRYOVER
DEPARTMENT-ORG/ CONTACT STAFF	DESCRIPTION	FUND	ORG	ACCT	PROG	ACTV	FUNDED	TO FY 2020-21	OI	NE-TIME	ONGOING 3 YRS OPERATING	ONGOING 3 YRS POSITIONS	BUDGETS FY 2020-21	EXPENDITURES FY 2020-21	TO FY 2021-22
Marketing and Communication Mai Uyen	Call Center	11000	505000	561000	671000		\$ 40,000	\$ -	\$	-	\$ -	\$ -	\$ -	\$ -	\$ -
Marketing and Communication Mai Uyen	Call Center	11915	505000	561000	671000		45,000	45,000		-	45,000	-	44,221	779	•
	TOTAL - PRESIDENT						\$ 85,000	\$ 45,000	\$	-	\$ 45,000	\$ -	\$ 44,221	\$ 779	\$ -
Human Resources Abe Ali	Administrative Specialist II, Human Resources				673000	2100	\$ 71,588	\$ 71,305	\$	-	\$ -	\$ 71,305	,	\$ 71,306	\$ -
	Range: A-75, FTE: 100%, 12 Months CA9292	11915	200000	3xxxxx	673000	2100	30,375	31,872		-	-	31,872	(46)	31,918	-
Human Resources Abe Ali	Short-term Hourly employees (3) BUDGET REDUCTION COVID-19	11914	200000		673000	2100	70,500	-		-	-	-	-	-	-
		11914	200000	3xxxx1	673000	2100	7,500	-		-	-	-	-	-	-
Human Resources Abe Ali	Workforce Leaves	11915			673000		15,000	30,000		15,000	15,000	-	(3,183)	33,183	•
		11914	200000	584000	673000		35,000	35,000		35,000	-	-	-	19,393	15,607
	TOTAL - HUMAN RESOURCES						\$ 229,963	\$ 168,177	\$	50,000	\$ 15,000	\$ 103,177	\$ (3,230)	\$ 155,800	\$ 15,607
Basic Skills/WIN Program Madelyn Arballo	Professor, Basic Skills/WIN Program	11000			000000		\$ 27,282	\$ -	\$	-	\$ -	\$ -	\$ -	\$ -	\$ -
Adult Basic Education Madelyn Arballo	Professor, Adult Basic Education Range: FA-175, FTE: 100%, 10 Months	11000			493000	1100	89,200	-		-	-	-	-	-	•
	FA9472	11000	960000	3xxxxx	000000	1100	25,689	-		-	-	-	-	-	-
Dual Enrollment Meghan Chen	Assistant Director, Dual Enrollment Range: M-6, FTE: 100%, 12 Months	11250	394000	215000	601000	2100	81,721	-		-	-	-	-	-	1
	MA9946	11250	960000	3xxxxx	000000	2100	29,930	-		-	-	-	-	=	-
Dual Enrollment Meghan Chen	Administrative Specialist III, Dual Enrollment Range: A-81	11250	394000	211000	601000	2100	31,706	-		-	-	-	-	-	1
	Increase FTE: 47.5% to 100%, 12 Months CA9341	11250	394000	3xxxxx	601000	2100	24,705	-		-	-	-	-	-	-
Writing Center Karelyn Hoover	Coordinator, Writing Center Range: A-95, FTE: 100%, 12 Months	11000	340000	211000	601000	2100	67,086	-		-	-	-	-	-	1
	CA0002	11000	960000	3xxxxx	000000	2100	31,505	-		-	-	-	-	-	-
Dual Enrollment Meghan Chen	Student Services Program Specialist II, Dual Enrollment	11250			601000	2100	56,531	-		-	-	-	-	-	-
	Range: A-79, FTE: 100%, 12 Months CA9298	11250	960000	Зххххх	000000	2100	26,288	-		-	-	-	-	-	-
Natural Sciences Matthew Judd	Laboratory Technician-Physics and Engineering Range: A-79, FTE: 100%, 12 Months CA0003	11000			000000	2200	60,000	-		-	-	-	-	-	-
Distance Learning Romelia Salinas	Instructional Designer, Faculty Center for Learning Technology	11000			615000	2100	89,526	-		-	-	-	-	-	,
	Range: A-124, FTE: 100%, 12 Months CA9285	11000	960000	3xxxxx	000000	2100	35,801	-		-	-	-	-	-	1

DEDARTMENT COO			ACC	DUNT NU	JMBER		TOTAL	TOTAL	TOTA	L CARRYOVER TO	2020-2021	UNEXPENDED	TOTAL	TOTAL
DEPARTMENT-ORG/ CONTACT STAFF	DESCRIPTION	FUND	ORG	ACCT	PROG	ACTV	TOTAL FUNDED	CARRYOVER TO FY 2020-21	ONE-TIME	ONGOING 3 YRS OPERATING	ONGOING 3 YRS POSITIONS	BUDGETS FY 2020-21	EXPENDITURES FY 2020-21	CARRYOVER TO FY 2021-22
Arts Mark Lowentrout	Hourly Piano Accompanist	11914	372000	231000	100400	2100	\$ 6,288	\$ 5,458	\$ 5,458	\$ -	\$ -	\$ -	\$ -	\$ 5,458
		11914	372000	141000	100400	1200	1,950	-	-	-	-	-	-	-
		11914	372000	3xxxx1	100400	2100	389	327	327	-	-	-	-	327
		11914	372000	3xxxx1	100400	1200	373	-	-	-	-	-	-	-
Research and Institutional Effectiveness	Senior Research Analyst (from Educational Research Assessment Analyst)	11000		211000		2100	13,206	-	-	-	-	-	-	-
Barbara McNiece-Stellard	Range: A-124, FTE: 100%, 12 months CA9519	11000	960000	3xxxxx	000000	2100	4,143	-	-	-	-	-	-	-
Humanities and Social Sciences	Administrative Specialist III, Humanities and Social Sciences	11915		211000		2100	58,362	59,308	-	-	59,308	-	59,308	-
Pride Center Karelyn Hoover	Range: A-81, FTE: 100%, 12 Months CA9286	11915	340000	3xxxxx	601000	2100	27,342	28,674	-	-	28,674	(68)	28,742	-
Humanities and Social Sciences Divison	Restore funds to Humanities and Social Sciences Division	11000	340000	451000	601000		89	=	-	-	-	-	-	-
Karelyn Hoover		11000	340000	589200	601000		500	-	-	-	-	-	-	-
		11000	340150	641600	490000		114	-	-	-	-	-	-	-
		11000	343515	641600	220100		38,297	=	-	-	-	=	-	-
Technology and Health Sam Agdasi	Career Services Specialist Range: A-88, FTE: 47.5%, 12 months	11000	350000	211000	601000	2100	29,722	-	-	-	-	-	-	-
	CA9284	11000	960000	3xxxxx	000000	2100	2,261	-	-	-	-	-	-	-
Technology and Health Sam Agdasi	Licensed Professional Expert II (hourly)	11000	356500	242000		2200	2,833	-	-	-	-	-	-	-
		11000	960000	3xxxx1		2200	167	=	-	-	-	-	-	-
Technology and Health Sam Agdasi	National Association of EMS Educators (NAEMSE) training	11000	355000	521000	125100		2,500	-	-	-	-	-	-	-
Technology and Health Sam Agdasi	Training for faculty as Certified CPI Assault Response Instructors	11000	355500	521000	123900		7,500	-	-	-	-	-	-	-
Business Division Jennifer Galbraith	Application fees to become a provider of Continuing Legal Education from the	11000	332040	431000	140200		344	-	-	-	-	-	-	-
	California State Bar	11000	332040	471000	140200		100	-	-	-	-	-	-	-
		11000	332040	522000	140200		50	-	-	-	-	-	-	-
		11000	332040	582000	140200		910	-	-	-	-	-	-	-
		11000	332040	589200	140200		1,596	-	-	-	-	-	-	-
Grants Adrienne Price	Increase to travel and conferences budget (Portion of budget was approved to be expended for reclassification from Administrative Specialist IV to Grant Specialist)	11915	380000	521000	679000		10,000	10,000	-	10,000	-	10,000	-	-

			ACC	DUNT NU	JMBER			TOTAL	тоти	AL CARRYOVER TO	2020-2021	UNEXPENDED	TOTAL	TOTAL
DEPARTMENT-ORG/ CONTACT STAFF	DESCRIPTION	FUND	ORG	ACCT	PROG	ACTV	TOTAL FUNDED	CARRYOVER TO FY 2020-21	ONE-TIME	ONGOING 3 YRS OPERATING	ONGOING 3 YRS POSITIONS	BUDGETS FY 2020-21	EXPENDITURES FY 2020-21	CARRYOVER TO FY 2021-22
Humanities and Social Sciences	Replacement of KVM extenders to support USB devices.	11914	999990	589920	000000		\$ 5,985	\$ 5,985	\$ 5,985	\$ -	\$ -	\$ -	\$ -	\$ 5,985
Karelyn Hoover		11914	342000	451500	150600		1,202	127	127	-	-	-	-	127
		11914	342510	451500	150100		5,664	596	596	-	-	-	-	596
		11914			220100		858	90	90	-	-	-	-	90
		11914			490300		343	36	36	-	-	-	-	36
		11914			220100		858	90	90	-	-	-	-	90
		11914	345000	451500	200100		1,545	163	163	-	-	-	-	163
		11914			220800		1,373	145	145	-	-	-	-	145
		11914	347000	451500	110100		172	18	18	=	-	-	-	18
Business Division Jennifer Galbraith	Increase instructional supply budget for Restaurant and Food Services program	11914	336041	431000	130710		10,000	2,415	2,415	=	-	-	-	2,415
Arts Division Mark Lowentrout	Restore budget short-Term hourly student assistants	11914		231000		2100	11,364	-	-	=	-	-	=	=
	BUDGET REDUCTION COVID-19	11914	373000		100700	2100	636	-	-	-	-	-	-	-
Technology and Health Sam Agdasi	Supplies for Forensics lab activities. Augmentation to supplies budget.	11914			210500		1,500	233	233	-	-	-	-	233
Kinesiology, Athletics and Dance	Increase to department supply budget	11914			083550		25,000	-	-	-	-	-	(569)	569
Joe Jennum		11914	364000	451000	083550		25,000	11,665	11,665	-	-	-	4,775	6,890
Humanities and Social Sciences Karelyn Hoover	Classroom supplies	11914	347000	431000	110100		1,000	1,000	1,000	-	-	-	-	1,000
	TOTAL - INSTRUCTION						\$ 978,506	\$ 126,330	\$ 28,348	\$ 10,000	\$ 87,982	\$ 9,932	\$ 92,256	\$ 24,142
Counseling Francisco Dorame	Student Services Program Specialist II Range: A-79, FTE: 100%, 12 months CA9299	11000	510000 960000	211000 3xxxxx		2100 2100	\$ 57,212 27,032	\$ -	\$ -	\$ -	\$ -	\$ -	\$ -	\$ -
	Student Services Program Specialist II	11000			631000	2100	57.212		-	-	-	-	-	
	Range: A-79, FTE: 100%, 12 months CA9300	11000	960000	3xxxxx		2100	27,032			_		-	-	
Counselina	Student Services Program Specialist II	11000		211000		2100	57,212			_	_			
	Range: A-79, FTE: 100%, 12 months CA9301	11000	960000			2100	27,032		-	-	-	-	-	
Admissions and Records	Admissions & Records Specialist III	11000			620000	2100	64,880			_	_			
	Range: A-81, FTE: 100%, 12 months	11000	302000	_ 11000	320000	2.00	04,380	-	_	_	_	_	_	-

			ACC	DUNT N	JMBER			TOTAL	TOTA	L CARRYOVER TO	2020-2021	UNEXPENDED	TOTAL	TOTAL
DEPARTMENT-ORG/ CONTACT STAFF	DESCRIPTION	FUND	ORG	ACCT	PROG	ACTV	TOTAL FUNDED	CARRYOVER TO FY 2020-21	ONE-TIME	ONGOING 3 YRS OPERATING	ONGOING 3 YRS POSITIONS	BUDGETS FY 2020-21	EXPENDITURES FY 2020-21	CARRYOVER TO FY 2021-22
Financial Aid Manuel Cerda	Financial Aid Specialist-Community Engagement	11000	504000	211000	646000	2100	\$ 58,362	\$ -	\$ -	\$ -	\$ -	\$ -	\$ -	\$ -
Wallaci Geraa	Range: A-81, FTE: 100%, 12 months CA9295	11000	960000	Зххххх	000000	2100	27,342	-	-	-	-	-	-	-
	Financial Aid Specialist-Community Engagement	11000	504000	211000	646000	2100	59,092	-	-	-	-	-	-	-
	Range: A-81, FTE: 100%, 12 months CA9296	11000	960000	Зххххх	000000	2100	26,984	-	-	-	-	-	-	-
Financial Aid Manuel Cerda	Manager, Financial Aid and Special Programs (Inreach and Outreach) Range: M-9, FTE: 100%, 12 months	11000		215000		2100	103,386	-	-	-	-	-	-	-
	MC9913	11000	960000	3xxxxx	000000	2100	35,810	-	-	-	-	-	-	-
Behavior & Wellness Team Malia Flood	Case Manager/Coordinator Range: A-105, FTE: 100%, 12 months	11915			649000	2100	74,104	75,913	-	-	75,913	(303)	76,216	-
	CA9279	11915	900720	3xxxx1	649000	2100	31,616	45,001	-	-	45,001	(7)	45,008	-
ACCESS/Deaf and Hard of Hearing Services	Coordinator, Deaf and Hard of Hearing Services	11915		211000		2100	67,086	78,419	-	-	78,419	(314)	78,733	-
Malia Flood	Range: A-95, FTE: 100%, 12 months CA9287	11915	522100	3xxxx1	642000	2100	29,712	30,580	-	-	30,580	(587)	31,167	-
DREAM Program Eric Lara	Professional legal services	11915	513200	511000	631000		20,000	20,000	-	20,000	-	20,000	-	-
DREAM Program Eric Lara	Student Services Program Specialist II Range: A-79, FTE: 100%, 12 months	11915			649000	2100	60,073	63,065	-	-	63,065	-	63,065	-
	CA9281	11915	513200			2100	-	-	-	-	-	-	-	-
		11915	513200	3xxxx1	649000	2100	27,808	29,796	-	-	29,796	5	29,791	-
Bridge Program Anabel Perez	Faculty liaisons	11915		127000		1200	10,753	10,753	-	10,753	-	2,324	8,429	-
		11915	513000	3xxxx1	493000	1200	3,247	3,247	-	3,247	-	1,938	1,309	-
ACCESS/Deaf Hard of Hearing	Funding to staff interpreting/captioning services for Deaf/Hardof Hearing (DHH)	11915	522100	241100	499900	2200	81,659	81,659	-	81,659	-	62,603	19,056	-
Malia Flood	students.	11915	522100	3xxxx1	499900	2200	18,341	18,341	-	18,341	-	13,684	4,657	-
	TOTAL - STUDENT SERVICES						\$ 1,077,736			\$ 134,000	\$ 322,774		\$ 357,431	\$ -
Information Technology Antonio Bangloy	Data Engineer Range: A-126, FTE: 100%, 12 months	11000				2100	\$ 95,891	\$ -	\$ -	\$ -	\$ -	\$ -	\$ -	\$ -
	RTF 4/10/19 CA9278	11000	960000	3xxxxx	000000	2100	37,528	-	-	-	=	-	-	-
Information Technology Antonio Bangloy	Academic Applications Systems Specialist Range: A-124, FTE: 100%, 12 months	11000		211000		2100	89,526	-	-	-	-	-	-	-
	CA0001	11000	960000	3xxxxx	000000	2100	38,194	-	-	-	-	-	-	-
Information Technology Antonio Bangloy	Oracle In-memory license for 7 core server	11914	661000	584000	678000		72,450	-	-	-	-	-	-	-
Information Technology Antonio Bangloy	Oracle In-memory license for 7 core server	11000	661000	584000	678000		15,939	-	-	-	-	-	-	-

			ACC	DUNT NU	JMBER			TOTAL	TOTA	L CARRYOVER TO	2020-2021	UNEXPENDED	TOTAL	TOTAL
DEPARTMENT-ORG/ CONTACT STAFF	DESCRIPTION	FUND	ORG	ACCT	PROG	ACTV	TOTAL FUNDED	CARRYOVER TO FY 2020-21	ONE-TIME	ONGOING 3 YRS OPERATING	ONGOING 3 YRS POSITIONS	BUDGETS FY 2020-21	EXPENDITURES FY 2020-21	CARRYOVER TO FY 2021-22
Information Technology Chris Schroeder	Upgrade SAN (Storage Area Network) Volume controller (SVC) for storage	11914	661000	641700	678000		\$ 111,261	\$ -	\$ -	\$ -	\$ -	\$ -	\$ -	\$ -
	connectivity BUDGET REDUCTION COVID-19	11914			678000		8,274	1	-	-	-	-	-	-
		11914	661000	564500	678000		4,200	-	-	-	-	=	-	=
Information Technology Monica Cantu-Chan	Ongoing OnBase training	11914	661000	521000	678000		15,000	-	-	-	-	-	-	-
Information Technology Chris Schroeder	HP 5400 switch chassis spares	11914			000000		56,000	56,000	56,000	-	-	-	-	-
		11914		451000	678000		-	-	-	-	-	-	1,808	10
		11914		641500			-		-	-	-	-	984	
		11914	661000	641700	678000		-	-	-	-	-	-	53,202	-
Information Technology Chris Schroeder	Campus-wide voicemail system upgrade	11914	661000	584000	677000		5,953	5,953	5,953	-	-	-	5,952	-
Office Scribeder		11914	661000	451000	677000		1,102	1,102	1,102	-	-	-	1,100	-
		11914	661000	589000	677000		7,945	7,945	7,945	-	-	-	7,944	-
Information Technology Chris Schroeder	Campus-wide voicemail system upgrade	11000	999990	589200	000000		5,792	i	-	-	-	-	-	-
Technical Services/ Audio Visual Services	Coordinator, Audio Visual Systems Range: A-107, FTE: 100%, 12 months	11000		211000		2100	75,594	,	-	-	-	-	-	-
Kevin Owen Chris Rodriguez	RTF 11/8/18 CA9291	11000	960000	3xxxxx		2100	32,020	•	-	-	-	1	-	-
Technical Services/ Division Operations Kevin Owen Chris Rodriguez	Software for maintenance of emergency mass notification and digital signage	11914	670000	584000	683000		17,000	9,929	9,929	-	-	-	4,950	4,979
Technical Services/ Audio Visual Services	Maintenance and replacement budget for supporting classroom audio visual systems	11914	672500	641600	613000		20,000	234	234	-	-	-	-	234
Kevin Owen Chris Rodriguez	,, ,	11914	672500	564000	613000		5,000	3,332	3,332	-	-	-	-	3,332
		11914	672500	451000	613000		50,000	20,988	20,988	-	-	-	411	18,477
		11914		584000			-	-	-	-	=	-	2,100	-
Technical Services Division Operations	Administrative Specialist I Range: A-69, FTE: 47.5%, 12 months RTF 11/8/18	11000		211000		2100	24,602	i	-	-	-	1	-	-
Kevin Owen	CA9290	11000	960000	3xxxxx	000000	2100	1,957	-	-	-	-	-	-	-
Technical Services/ Audio Visual Services Kevin Owen Chris Rodriguez	Establish replacement program to maintain modern presentation equipment in classrooms	11914	672500	641700	613000		100,000	22,971	22,971	-	-	-	12,091	10,880

			ACCO	DUNT NU	MBER			TOTAL	TOTA	L CARRYOVER TO	2020-2021	UNEXPENDED	TOTAL	TOTAL
DEPARTMENT-ORG/ CONTACT STAFF	DESCRIPTION	FUND	ORG	ACCT	PROG	ACTV	TOTAL FUNDED	CARRYOVER TO FY 2020-21	ONE-TIME	ONGOING 3 YRS OPERATING	ONGOING 3 YRS POSITIONS	BUDGETS FY 2020-21	EXPENDITURES FY 2020-21	CARRYOVER TO FY 2021-22
Fiscal Services Rosa Royce	Fiscal Services Analyst Range: A-120, FTE: 100%, 12 months CA0004				672000	2100	\$ 89,526	\$ -	\$ -	\$ -	\$ -	\$ -	\$ -	\$ -
	CA0004	11000	960000	3xxxxx	000000	2100	38,194	-	-	-	-	-	-	-
Fiscal Services/Payroll Rich Lee	ACA Employee Tracking and Employer Reporting Services (WorxTime Service)		900850				40,000	-	-	-	-	-	=	-
Fiscal Services/Purchasing Angelic Davis	Legal advertisements		640000				2,000	1	-	-	-	-	-	-
Fiscal Services/Purchasing Angelic Davis	Lease of Xerox printing equipment		663000				68,500	-	-	-	-	-	-	-
Fiscal Services/Accounting and Cashier's	Annual maintenance agreement for equipment in the vault area and Casshier's		999990				448	-	-	-	-	-	-	-
Jackson Kuo	office	11000	610000	564500	672000		2,052	-	-	-	-	-	-	-
Campus Safety Duetta Langevin	Professional expert to assist emergency manager with a series of one-time projects BUDGET REDUCTION COVID-19	11914	650150	561000	677000		15,000	-	-	-	-	-	-	-
Facilities Planning and Management	Deputy Director, Facilities Planning and Management	11000	620000	215000	659000	2100	135,709	-	-	-	-	-	-	-
Gary Nellesen	Range: M-15, FTE: 100%, 12 months MC0005	11000	960000	Зххххх	000000	2100	50,791	-	-	-	-	-	-	-
Facilities Planning and Management Gary Nellesen	Implement campus wide preventive mainatenance Phase 2 for major equipment and building systems	11914	620000	561000	659000		120,000	44,944	44,944	-	-	-	19,682	25,26
Facilities Planning and Management	2 Custodians Range: B-34; FTE: 47.5%, 12 Months		625000			2100	44,596	-	-	-	-	-	=	-
Gary Nellesen	CB0001 and CB0002		960000		000000	2100	25,875	1	-	-	-	-	-	-
		11000	625000	212000	653000	2100	44,596	ı	-	-	-	-	-	-
			960000	3xxxxx	000000	2100	25,875	ı	-	-	-	-	=	-
Risk Mangement Duetta Langevin	Administrative Specialist I Range: A-69, FTE: 100%, 12 months CA9289		650000			2100	51,793	-	-	-	-	-	-	-
	CA3203	11000	960000	3xxxxx	000000	2100	25,561	-	-	-	-	-	-	-
	TOTAL - ADMINISTRATIVE SERVICES					•	\$ 1,671,744	\$ 173,398	\$ 173,398	\$ -	\$ -	\$ -	\$ 110,224	\$ 63,17
	GRAND TOTAL						\$ 4,042,949	\$ 969 679	\$ 251,746	\$ 204.000	\$ 513.933	\$ 150,266	\$ 716.490	\$ 102,92

DEPARTMENT-ORG/	DESCRIPTION		ACCC	UNT NU	MBER			TOTAL	_	TOTAL EXPENDITURES	TOTAL CARRYOVER	TOTAL EXPENDITURES	TOTAL CARRYOVER
CONTACT STAFF	DESCRIPTION	FUND	ORG	ACCT	PROG	ACTV	F	UNDED	E	FY 2019-20	TO FY 2020-21	FY 2020-21	TO FY 2021-22
Foundation William Lambert	Athletics Complex Leave-behind materials	11916	900210	561000	671000		\$	22,500	\$	,	\$ 11,250	\$ 11,250	\$ -
	TOTAL - PRESIDENT						\$	22,500	\$	11,250	\$ 11,250	\$ 11,250	\$ -
Human Resources Abe Ali	Short-term hourly employees	11916		231000		2100	\$	39,558	\$	•	\$ 1,521	\$ -	\$ 1,521
		11916		3XXXX1		2100		11,942		8,934	3,008	-	3,008
Human Resources Abe Ali	Document scanning service	11916	200000	561000	673000			50,000		-	50,000	9,127	40,873
	TOTAL - HUMAN RESOURCES						\$	101,500	\$	46,971	\$ 54,529	\$ 9,127	\$ 45,402
Research and Institutional Effectiveness Meghan Chen	Training for new softwares beyond current staff knowledge	11916	999990	589920	000000		\$	1,000	\$		\$ 1,000	\$	\$ 1,000
Technology and Health Sam Agdasi	Funding for California Fire Technology Director meetings	11916	999990	589920	000000			2,000		-	2,000	-	2,000
- Gam Agaasi	Birotol meetings	11916	355000	521000	213300			1,000		457	543	-	543
Humanities and Social Sciences Karelyn Hoover	Conference and travel for annual professional psychology conferences	11916	999990	589920	000000			7,000		-	7,000	-	7,000
Humanities and Social Sciences Karelyn Hoover	Association of Departments of Foreign Languages membership	11916	999990	589920	000000			155		-	155	-	155
Technology and Health Sam Agdasi	FAA-AT-CTI (Collegiate Training Initiatives) Partnership conferences	11916	999990		000000			6,700		-	4,000	-	4,000
	for Aeronautics program	11916	352000	521000	095000			1,300		1,113	187	•	187
Arts Division Mark Lowentrout	Weekend of the Arts	11916	999990	589920	000000			1,500		-	306	-	306
		11916	371000	141000	100100	1200				-	1,259	1,166	93
		11916	371000	Зххххх	100100	1200				-	241	156	85
		11916	371000	231000	100100	2100		-		-	187	-	187
		11916	371000	231200	100100	2100		-		-	470	392	78
		11916	371000	3xxxxx	100100	2100		-		-	70	70	-
		11916	376000	141000	103000	1200		-		-	788	788	-
		11916	376000	Зххххх	103000	1200		-		-	125	125	-
		11916	373000	431000	100700			8,500		131	7,383	-	7,383

DEPARTMENT-ORG/	DESCRIPTION		ACCC	DUNT NU	MBER		TOTA	AL.	TOTAL EXPENDITURES	TOTAL CARRYOVER	TOTAL EXPENDITURES	TOTAL CARRYOVER
CONTACT STAFF	DESCRIPTION	FUND	ORG	ACCT	PROG	ACTV	FUND	ED	FY 2019-20	TO FY 2020-21	FY 2020-21	TO FY 2021-22
Arts Division Mark Lowentrout	Weekend of the Arts	11916			100100		,	4,000	\$ -	\$ 3,200	\$ 1,177	\$ 2,023
		11916		589200				1,000	-	-	-	-
		11916	376000		103000			1,000	-	840	-	840
Humanities and Social Sciences / Pride Center Karelyn Hoover	Multipurpose, modular furniture units for the Pride Center	11916	999990	589920	000000		2	5,000	-	25,000	-	25,000
Commercial and Entertainment Arts	Modular printed & social media marketing materials	11916	999990	589920	000000		,	9,000	-	7,800	-	7,800
Mark Lowentrout		11916		585000				-	-	200	11	189
		11916	376000	589200	103000			-	-	1,000	979	21
Arts / Commercial and Entertainment Mark Lowentrout / Laurie Hartman	Infomercial	11916			000000			5,000	-	5,000	-	5,000
Techonology and Health / Architecture	Professional industry marketing consultant to raise image and	11916	999990	589920	000000		12	2,000	-	-	-	-
Sam Agdasi	awareness of school and programs with local industry	11916	352520	561000	095600			-	-	12,000	12,000	-
Natural Sciences Division Matt Judd	Promote advisory committee for Makerspace BUDGET REDUCTION/REALLOCATION COVID-19	11000	301010	451000	601000			1,500	-	1,500	1,500	-
Business Division / Interior Design Jennifer Galbraith	Promotional media and cable display system for the Interior Design program BUDGET REDUCTION COVID-19	11916	336030	641300	130200		•	6,000	-	4,540	4,540	-
	TOTAL - INSTRUCTION						\$ 93	3,655	\$ 1,702	\$ 86,794	\$ 22,904	\$ 63,890
Student Services / DREAM Program Audrey Yamagata-Noji	AB 540 Student conference: \$3,000 breakfast/lunch, \$1,000 printing-llyers/agendas/programs, \$1,500 promotional items, and \$2,500 guest speaker.	11916	999990	589920	000000		\$	8,000	\$ -	\$ 8,000	\$ -	\$ 8,000
Counseling and Guidance Francisco Dorame	Marketing materials to increase transfer and awareness: \$5,000	11916	999990	589920	000000		,	7,840	-	7,840	-	7,840
	brochures and posters, \$1,000 buttons, and \$5,000 meals and supplies.	11916	501000	451000	647000			200	-	200	-	200

DEPARTMENT-ORG/	DESCRIPTION		ACCC	UNT NU	MBER			TOTAL	_	OTAL NDITURES	TOTAL CARRYOVER	EVD	TOTAL ENDITURES	TOTAL CARRYOVER
CONTACT STAFF	DESCRIPTION	FUND	ORG	ACCT	PROG	ACTV	F	UNDED		2019-20	TO FY 2020-21		Y 2020-21	TO FY 2021-22
Counseling and Guidance Francisco Dorame	Marketing materials to increase transfer and awareness: \$5,000	11916		589000			\$	50	\$	50	\$ -	\$	-	\$ -
	brochures and posters, \$1,000 buttons, and \$5,000 meals and	11916		641200				746		746	-		-	-
	supplies.	11916		589200				2,164		-	2,164		-	2,164
Counseling and Guidance Francisco Dorame	White boards for classrooms	11916	999990	589920	000000			5,000		-	5,000		-	5,000
	TOTAL - STUDENT SERVICES						\$	24,000		796	 <u> </u>		-	\$ 23,204
Technical Services / Event Services	Professional Expert to continue 4th year implementation of 25Live and	11916		589920			\$	169,400	\$	-	\$ 31,685	\$\$	-	\$ 31,685
Kevin Owen	Workforce systems, assist with Events Services operations, and establish operating procedures and processes for the new stadium.	11916	670000	561000	683000			-		-	42,728		42,728	-
Information Technology Kevin Owen/Monica	Accessibility - SoftDocs	11916	661000	584000	678000			-		-	70,125		70,125	-
Cantu-Chan		11916	661000	561000	678000			-		-	24,863		16,700	8,163
Technical Services / Audio Visual Services	Maintenance and replacement budget for supporting classroom audio visual	11916	999990	589920	000000			75,600		-	-		-	-
Kevin Owen Chris Rodriguez	systems	11916		451000				•		-	14,844		14,327	517
		11916		564000				-		-	2,000		1,596	404
		11916	672500	641500	613000			-		-	1,960		1,048	912
		11916	672500	641600	613000			-		-	14,455		14,347	108
		11916	672500	641700	613000			-		-	38,670		38,670	-
		11916	672500	584000	613000			-		-	3,671		3,671	-
Technical Services / Operations Kevin Owen Mike Nichols Chris Rodriguez	Software for maintenance of emergency mass notification and digital signage and other essential software tools in Technical Services	11916	999990	589920	000000			19,000		-	19,000		-	19,000
Information Technology Chris Schroeder	Phase II: Communication Closets - Additional uninterruptible power supplies (UPS) to support Alertus project installation locations	11916		641700				250,000		249,813	187		-	187
Campus Safety Michael Williams	1 Ford Explorer Patrol Vehicle and 1 Toyota Parking Services Vehicle BUDGET REDUCTION COVID-19	11916	631000	641400	695000			69,740		-	41,535		41,435	100

DEPARTMENT-ORG/	DESCRIPTION		ACCO	UNT NU	MBER			TOTAL	-	OTAL	С	TOTAL ARRYOVER	TOT EXPENDI		CA	TOTAL RRYOVER
CONTACT STAFF	BESSKII TION	FUND	ORG	ACCT	PROG	ACTV	F	UNDED		2019-20		TO FY 2020-21	FY 202		F	TO 7 2021-22
37	Network Infrastructure for Alertus Project Support	11916	661000	641600	678000		\$	250,000	\$	38,632	\$	211,368	\$	-	\$	211,368
9,	Website Accessibility project - Phase 2 hourly support	11916	661000	231000	678000	2100		23,602		23,170		432		ı		432
Bangloy		11916	661000	3XXXX1	678000	2100		1,398		501		897		-		897
T	OTAL - ADMINISTRATIVE SERVICES						\$	858,740	\$	312,115	\$	518,420	\$	244,647	\$	273,773
	GRAND TOTAL						\$	1,100,395	\$	372,835	\$	694,197	\$	287,928	\$	406,269

DEPARTMENT-ORG/	DESCRIPTION		ACCC	OUNT N	JMBER		TOTAL	EV	TOTAL (PENDITURES	TOTAL CARRYOVER	TOTAL EXPENDITURES	TOTAL CARRYOVER
CONTACT STAFF	DESCRIPTION	FUND	ORG	ACCT	PROG	ACTV	FUNDED		FY 2019-20	TO FY 2020-21	FY 2020-21	TO FY 2021-22
President Office Jill Dolan	College annual reports	11917					\$ 10,000	\$	9,246	\$ 754	\$ -	\$ 754
Foundation Bill Lambert	Promotional/educational videos for fundraising projects	11917	900210	561000	671000		21,100		-	21,100	-	21,100
	TOTAL - PRESIDENT						\$ 31,100	\$	9,246	\$ 21,854	\$ -	\$ 21,854
Human Resouces Abe Ali	Legal assistance and advice for Human Resources and campus wide departments	11917	900300	571000	673000		\$ 20,000	\$	16,565	\$ 3,435	\$ 3,435	\$ -
	TOTAL - HUMAN RESOURCES						\$ 20,000	\$	16,565	\$ 3,435	\$ 3,435	\$ -
Dual Enrollment Joel Monroy	Increase Dual Enrollment department budget to support growth	11917	394000	411000	499900		\$ 90,000	\$	-	\$ 90,000	\$ 78,751	\$ 11,249
	Requesting \$200,000 for three	11917		561800			80,000		-	80,000	80,000	-
	consecutive years, totalling \$600,000.	11917	394000	563200	499900		30,000		-	30,000	-	30,000
Athletics Joe Jennum	Uniforms for Nike transition	11917	364000	431000	083550		52,000		-	52,000	52,000	-
Technology and Health / Aeronautics Rogus, Linda Rogus, Robert	Marketing Support for Aeronautics program	11917	999990	589920	000000		5,000		-	5,000	-	5,000
	TOTAL - INSTRUCTION						\$ 257,000	\$	-	\$ 257,000	\$ 210,751	\$ 46,249
Police & Campus Safety Mike Williams	Public Safety Budget backfill due to Revenue Loss as a result of COVID- 19 Pandemic	11917	631000	731000	731000		\$ 250,000	\$	-	\$ 250,000	\$ -	\$ 250,000
Facilities Planning and Management /	3 new passengers vans for student transportation	11917	999990	589920	000000		96,000		-	-	-	-
Transportation Unit Gary Nellesen		11917			651000		-		-	96,000	-	96,000
Technical Services / Event Services Kevin Owen Brandin Bowman	Event Services Short-Term Hourly budget for College events	11917	999990	589920	000000		36,000		-	36,000	-	36,000
Technical Services / Audio Visual Services Kevin Owen Chris Rodriguez	Audio Visual operating budget for supplies, maintenance, repairs, equipment and labor to support classrooms.	11917	999990		000000		75,000		-	75,000	-	75,000
Fiscal Services Rosa Royce	Banner Student Accounts Receivable training	11917	999990	589920	000000		20,000		-	-	-	-
		11917		561000			-		-	543	-	543
		11917	610000	561000	672000		-		-	19,457	7,479	11,978

DEPARTMENT-ORG/	DESCRIPTION		ACCC	DUNT NU	JMBER		TOTAL	EV	TOTAL PENDITURES	С	TOTAL ARRYOVER	OTAL NDITURES	C.	TOTAL ARRYOVER
CONTACT STAFF	DESCRIPTION	FUND	ORG	ACCT	PROG	ACTV	FUNDED		FY 2019-20	1	TO FY 2020-21	2020-21	F	TO Y 2021-22
Risk Management / Emergency Services Duetta Langevin	Emergency preparedness supplies and campus wide training	11917	999990	589920	000000		\$ 25,000	\$	-	\$	25,000	\$ -	\$	25,000
Technical Services Kevin Owen Mike Nichols Chris Rodriguez	Yearly renewal fees for Alertus mass notification, digital signage and other softwares	11917	999990	589920	000000		39,000		-		39,000	-		39,000
Facilities Planning and Management Gary Nellesen	Three vehicles for Maintenance and Grounds	11917	999990	589920	000000		30,000		-		30,000	-		30,000
Т	OTAL - ADMINISTRATIVE SERVICES						\$ 571,000	\$	-	\$	571,000	\$ 7,479	\$	563,521
	GRAND TOTAL						\$ 879,100	\$	25,811	\$	853,289	\$ 221,665	\$	631,624

### 2021-22 IMMEDIATE NEEDS REQUESTS/BUDGET INCREASES - ONE-TIME UNRESTRICTED GENERAL FUND

DEPARTMENT	DESCRIPTION		ACC	COUNT NUMI	BER		TOTAL
DEPARTMENT	DESCRIPTION	FUND	ORG	ACCT	PROG	ACTV	TOTAL
Parking	Parking Permit Service Fee	11900	631000	561000	695000		\$ 60,000
						TOTAL	\$ 60,000

### POSITIONS FUNDED WITH ONE-TIME FUNDS UNRESTRICTED GENERAL FUND

POSITION	FTE	RANGE	RANGE I	MONTHS	NAME		ACC	NUN TNU	/IBER		ACCOUNT	_	OTAL LARY &
NUMBER	FIE	KAN	GE	WIONTHS	NAIVIE	FUND	ORG	ACCT	PROG	ACTV	PERCENT	_	NEFITS
ONE-TIME PO	OSITIONS	APPRO	OVED	BY THE PI	RESIDENT'S CABINET:								
MT9982	1.000	М	5	6	Special Project Coordinator (Jul-Dec)	11900	200000	215000	673000	2100	100.00%	\$	100,178
MAT987	1.000	М	13	12	Director, Deaf Hard of Hearing	11900	522100	121000	642000	1200	100.00%		160,696
											TOTAL	•	260,874

### 2021-22 ONE-TIME SAVINGS FROM FROSTED POSITIONS AND POSITIONS TEMPORARILY FUNDED WITH HEERF FUNDS UNRESTRICTED GENERAL FUND

POSITION	FTE	DAN	NGE	MONTHS	NAME		ACC	NUN TNUC	/IBER		ACCOUNT		OTAL LARY &
NUMBER	FIE	KAI	NGE	MONTHS	IVAIVIE	FUND	ORG	ACCT	PROG	ACTV	PERCENT		NEFITS
CA0002	1.000	Α	95	12	Vacant-Coordinator, Writing Center	11000	340000	211000	601000	2100	100.00%	\$	(108,932)
CA9458	0.475	Α	72	10	Vacant-Learning Lab Assistant	11000	321500	221000	611000	2200	100.00%		(24,371)
CA9501	0.750	Α	79	12	Vacant-Student Services Prog Spec II	11000	502100	211000	620000	2100	100.00%		(71,600)
									TOTAL	FROSTE	D POSITIONS	\$	(204,903)
CA9267	0.500	Α	95	12	Fiscal Specialist	11000	611000	211000	672000	2100	50.00%	\$	(52,509)
MT9979	1.000	М	9	12	Special Project Manager, Basic Needs Resources	11000	520000	215000	645000	2100	75.68%		(108,712)
Various	1.000	В	44	12	Custodian II	11000	625000	212000	653000	2100	100.00%		(199,261)
Various	1.000	В	52	12	Lead Custodian	11000	625000	212000	653000	2100	100.00%		(34,657)
								TOTAL TE	MPORARI	LY FUNDI	ED BY HEERF	\$	(395,139)
										_	DAND TOTAL	•	(000.040)
										G	RAND TOTAL	\$	(600,042)

TEAM	DESCRIPTION		ACCO	UNT NU	JMBER		OPERATING	FUND	TOTAL
IEAW		FUND	ORG	ACCT	PROG	ACTV	EXPENSES	BALANCE	TOTAL
President	President	13110	100000	236000	660000	2100	\$ 6,000	\$ -	\$ -
President	President	13110	100000	331000	660000	2100	372	-	-
President	President	13110	100000	335000	660000	2100	87	-	-
President	President	13110	100000	351000	660000	2100	3	-	-
President	President	13110	100000	361000	660000	2100	91	-	-
President	President	13110	100000	794001	660000		-	50,000	-
							\$ 6,553	\$ 50,000	\$ 56,553
President	College Improvements	13110	100100	794001	601000		-	259,034	259,034
President	President's Award-Mathematics	13111	313010	794001	170100		-	330	330
President	President's Award-ASAC Academic Support	13111	324010	794001	493009		-	1,000	1,000
President	President's Award-Professional and Organizational Development	13111	325000	794001	675000		-	2,000	2,000
President	President's Award-Paralegal	13111	332040	794001	140200		-	1,202	1,202
President	President's Award-Business Management	13111	335020	794001	050600		-	1,000	1,000
President	President's Award-American Language	13111	341000	794001	493080		-	13	13
President	Radio, Television	13111	371040	794001	060400		-	1,500	1,500
President	President's Award-Music	13111	372000	794001	100400		-	1,000	1,000
President	President's Award-Theater	13111	373000	794001	100100		-	2,000	2,000
President	President's Award-Non Credit Adult Education	13111	410000	794001	601000		-	40	40
President	Career Center	13111	501000	794001	647000		-	47	47
Instruction	Vice President of Instruction	13300	300000	794001	660000		-	10,000	10,000
Instruction	Planetarium	13302	301010	231000	681000	2100	15,000		
Instruction	Planetarium	13302	301010	335000	681000	2100	224	-	-
Instruction	Planetarium			351000		2100	8	-	-
maduction	i ianetanuni	10002	30 10 10	331000	001000	2100	0	-	-

TEAM	DESCRIPTION		ACCO	UNT NU	JMBER		OPERATING	FUND	TOTAL
I EAIVI		FUND	ORG	ACCT	PROG	ACTV	EXPENSES	BALANCE	TOTAL
Instruction	Planetarium	13302	301010	361000	681000	2100	\$ 227	\$ -	\$ -
Instruction	Planetarium	13302	301010	381000	681000	2100	450	-	-
Instruction	Planetarium	13302	301010	451000	681000		5,000	-	-
Instruction	Planetarium	13302	301010	453200	681000		500	-	-
Instruction	Planetarium	13302	301010	582000	681000		1,000	-	-
Instruction	Planetarium	13302	301010	584000	681000		1,000	-	-
Instruction	Planetarium	13302	301010	644300	681000		3,000	-	-
Instruction	Planetarium	13302	301010	794001	681000		-	91,308	-
							\$ 26,409	\$ 91,308	\$ 117,717
Instruction	Discovery Science Day	13304	301010	794001	499900		-	4,964	4,964
Instruction	Animal Sciences-General	13305	311010	794001	010240		-	2,868	2,868
Instruction	Chemistry Department Conference	13312	312500	794001	709000		-	2,782	2,782
Instruction	Mt SAC Foundation-NS-Basic Skills-Supp Instr Tutor 2	13314	301272	794001	493000		-	3,067	3,067
Instruction	Mt SAC Foundation-Animal Sciences-General	13314	311010	231000	010200	2100	944	-	-
Instruction	Mt SAC Foundation-Animal Sciences-General	13314	311010	335000	010200	2100	14	-	-
Instruction	Mt SAC Foundation-Animal Sciences-General	13314	311010	361000	010200	2100	14	-	-
Instruction	Mt SAC Foundation-Animal Sciences-General	13314	311010	381000	010200	2100	28	=	-
Instruction	Mt SAC Foundation-Animal Sciences-General	13314	311010	794001	010200			1,434	<u> </u>
							\$ 1,000	\$ 1,434	\$ 2,434
Instruction	Mt SAC Foundation-Horticulture Sciences-General	13314	311500	794001	010900		-	974	974
Instruction	Mt SAC Foundation-Registered Veterinary Tech	13314	312000	794001	010210		-	17,634	17,634
Instruction	Mt SAC Foundation-Biological Sciences	13314	313500	794001	040100		-	2,603	2,603
Instruction	Mt SAC Foundation-Library	13314	321200	794001	612000		-	1,038	1,038
Instruction	Public Safety Programs	13314	355000	794001	213300		-	10,000	10,000
Instruction	AE ABE	13314	421000	794001	493000		-	1,119	1,119

TEAM	DESCRIPTION		ACCO	UNT NU	JMBER		OPERATING	FUND	TOTAL
IEAW	DESCRIPTION	FUND	ORG	ACCT	PROG	ACTV	EXPENSES	BALANCE	TOTAL
Instruction	Foster Youth/REACH Program	13314	504150	794001	645000		\$ -	\$ 14,777	\$ 14,777
Instruction	Wildlife Sanctuary	13315	313540	794001	049900		-	25,750	25,750
Instruction	Summer Science Exploration Experience S2E2	13317		141000		1200	3,700	-	-
Instruction	Summer Science Exploration Experience S2E2	13317	380712	311000	701000	1200	626	-	-
Instruction	Summer Science Exploration Experience S2E2	13317		335000		1200	54	-	-
Instruction	Summer Science Exploration Experience S2E2	13317		351000		1200	2	-	-
Instruction	Summer Science Exploration Experience S2E2	13317	380712			1200	56	-	-
Instruction	Summer Science Exploration Experience S2E2	13317	380712	794001	701000		-	7,208	-
							\$ 4,438	\$ 7,208	\$ 11,646
Instruction	Library/Learning Resources Division	13320	320000	794001	601000		-	14,055	14,055
Instruction	Restaurant at Business Division	13335	336041	794001	130710		-	11,367	11,367
Instruction	Center of Excellence	13336	336100	794001	684000		-	111,179	111,179
Instruction	Paralegal	13338	332040	794001	140200		-	1,251	1,251
Instruction	Developmental Education Study Team	13340	340110	794001	675000		-	6,233	6,233
Instruction	Writing Center, Printing Fees	13341	340100	431500	150100		5,358	-	5,358
Instruction	English	13342	342510	794001	150100		-	505	505
Instruction	Tech and Health Division	13350	350000	794001	120100		-	4,551	4,551
Instruction	Tech and Health Division	13351	350000	794001	120100		-	19,531	19,531
Instruction	Electronics, Computer Tech	13353	353000	794001	093410		-	6,846	6,846
Instruction	Welding	13354	353520	794001	095650		-	5,265	5,265
Instruction	Fire Academy	13355	355050	794001	213350		-	20,634	20,634
Instruction	Public Safety Programs	13356	355000	794001	213300		-	5,405	5,405

TEAM	DESCRIPTION		ACCO	UNT NU	JMBER		OPERATING	FUND	TOTAL
ILAW		FUND	ORG	ACCT	PROG	ACTV	EXPENSES	BALANCE	TOTAL
Instruction	Fashion Program	13360	336020	511000	696000		\$ 400	\$ -	\$ -
Instruction	Fashion Program	13360	336020	794001	696000			1,373	-
							\$ 400	\$ 1,373	\$ 1,773
Instruction	Aquatics Program	13367	367100	794001	696000		_	9,064	9,064
								2,223	2,221
Instruction	Radio, Television	13370	371040	794001	060400		-	2,099	2,099
Instruction	Music	13370	372000	794001	100400		-	3,560	3,560
Instruction	Music-Choral	13372	372010	794001	100400		-	138	138
Instruction	Research and Instit Effectiveness	13379	379000	794001	709000		-	60	60
Instruction	Community Services Administration	13430	430000	794001	000000		-	471,338	471,338
Instruction	CS Mt SAC Children Choir	13460	460000	237000	682000	2100	10,000	-	-
Instruction	CS Mt SAC Children Choir	13460	460000	335000	682000	2100	149	-	-
Instruction	CS Mt SAC Children Choir	13460	460000	351000	682000	2100	5	-	-
Instruction	CS Mt SAC Children Choir	13460	460000	361000	682000	2100	151	-	-
Instruction	CS Mt SAC Children Choir	13460	460000	381000	682000	2100	300	-	-
Instruction	CS Mt SAC Children Choir	13460	460000	451000	682000		2,000	-	-
Instruction	CS Mt SAC Children Choir	13460	460000	794001	682000			18,842	<u> </u>
							\$ 12,605	\$ 18,842	\$ 31,447
Instruction	Training Source-CT Testing Services	13500	470000	451000	701000		500	-	-
	Training Source-CT Testing Services	13500	470000	582000	701000		200	-	_
Instruction	Training Source-CT Testing Services	13500	470000	584000	701000		1,000	=	-
Instruction	Training Source-CT Testing Services	13500	470000	591000	701000		221	-	-
							\$ 1,921	\$ -	\$ 1,921
Instruction	Training Source-Contract Instruction	13500	470300	215000	701000	2100	136,537	-	-
Instruction	Training Source-Contract Instruction	13500	470300	231000	701000	2100	2,000	-	-
Instruction	Training Source-Contract Instruction	13500	470300	232000	701000	2100	2,000	-	-
Instruction	Training Source-Contract Instruction	13500	470300	237000	701000	2100	20,000	-	-
Instruction	Training Source-Contract Instruction	13500	470300	321000	701000	2100	31,003	-	-
Instruction	Training Source-Contract Instruction	13500	470300	331000	701000	2100	8,589	-	-

TEAM	DESCRIPTION		ACCO	UNT N	JMBER		OPERATING	FUND	TOTAL
IEAW	DESCRIPTION	FUND	ORG	ACCT	PROG	ACTV	EXPENSES	BALANCE	TOTAL
Instruction	Training Source-Contract Instruction	13500	470300	335000	701000	2100	\$ 2,308	\$ -	\$ -
Instruction	Training Source-Contract Instruction	13500	470300	341000	701000	2100	22,164	-	-
Instruction	Training Source-Contract Instruction	13500	470300	351000	701000	2100	80	-	-
Instruction	Training Source-Contract Instruction	13500	470300	361000	701000	2100	2,423	-	-
Instruction	Training Source-Contract Instruction	13500	470300	381000	701000	2100	600	-	-
Instruction	Training Source-Contract Instruction	13500	470300	561000	701000		75,000	-	-
Instruction	Training Source-Contract Instruction	13500	470300	591000	701000		39,351	-	-
Instruction	Training Source-Contract Instruction	13500	470300	794001	701000		-	293,644	-
Instruction	Training Source-Contract Instruction	13500	470300	794001	000000		-	77,673	-
							\$ 342,055	\$ 371,317	\$ 713,372
Instruction	Training Source-CT CA Early Childhood Mentor	13500	470800	237000	701000	2100	150	-	-
Instruction	Training Source-CT CA Early Childhood Mentor	13500	470800	335000	701000	2100	2	-	-
Instruction	Training Source-CT CA Early Childhood Mentor	13500	470800	361000	701000	2100	2	-	-
Instruction	Training Source-CT CA Early Childhood Mentor	13500	470800	381000	701000	2100	5	-	-
Instruction	Training Source-CT CA Early Childhood Mentor	13500	470800	451000	701000		72	-	-
Instruction	Training Source-CT CA Early Childhood Mentor	13500	470800				250	=	=
Instruction	Training Source-CT CA Early Childhood Mentor	13500	470800	512000	701000		450	=	=
Instruction	Training Source-CT CA Early Childhood Mentor	13500	470800	529000	701000		135	=	_
Instruction	Training Source-CT CA Early Childhood Mentor	13500	470800	591000	701000		139	=	=
	,						\$ 1,205	\$ -	\$ 1,205
Student Services	International Student Program	13502	502100	123000	620000	1200	106,809	_	-
Student Services	International Student Program	13502	502100	142000	620000	1200	10,000	=	_
Student Services	International Student Program	13502	502100	311000	620000	1200	18,072	-	-
Student Services	International Student Program	13502	502100	335000	620000	1200	1,694	-	-
Student Services	International Student Program	13502	502100	341000	620000	1200	14,593	-	-
Student Services	International Student Program	13502	502100	351000	620000	1200	58	=	-
Student Services	International Student Program	13502	502100	361000	620000	1200	1,764	-	-
Student Services	International Student Program	13502	502100	211000	620000	2100	198,106	-	-
Student Services	International Student Program	13502	502100	215000	620000	2100	128,786	-	-
Student Services	International Student Program	13502	502100	231000	620000	2100	117,285	-	-
Student Services	International Student Program	13502	502100	236000	620000	2100	2,000	-	-
Student Services	International Student Program	13502	502100	321000	620000	2100	74,662	-	-
Student Services	International Student Program	13502	502100	331000	620000	2100	20,391	-	-
Student Services	International Student Program	13502	502100	335000	620000	2100	5,351	-	-

TEAM	DESCRIPTION		ACCO	UNT NU	JMBER	_	OPERATING	FUND	TOTAL
IEAW	DESCRIPTION	FUND	ORG	ACCT	PROG	ACTV	EXPENSES	BALANCE	TOTAL
Student Services	International Student Program	13502	502100	341000	620000	2100	\$ 70,785	\$ -	\$ -
Student Services	International Student Program				620000	2100	184	-	-
Student Services	International Student Program	13502	502100	361000	620000	2100	6,738	-	-
Student Services	International Student Program	13502	502100	381000	620000	2100	1,170	-	-
Student Services	International Student Program	13502	502100	451000	620000		4,000	-	-
Student Services	International Student Program	13502	502100	453200	620000		1,000	-	-
Student Services	International Student Program	13502	502100	471000	620000		1,000	-	-
Student Services	International Student Program	13502	502100	511000	620000		3,000	-	_
Student Services	International Student Program	13502	502100	521000	620000		25,000	-	-
Student Services	International Student Program	13502	502100	522000	620000		200	-	-
Student Services	International Student Program	13502	502100	523000	620000		30,000	-	_
Student Services	International Student Program			561000			12,498	-	_
Student Services	International Student Program	13502	502100	583000	620000		10,000	-	_
Student Services	International Student Program	13502	502100		620000		1,200	_	_
Student Services	International Student Program	13502		589000	620000		2.500	_	_
Student Services	International Student Program	13502	502100	589200	620000		61,920	-	-
Student Services	International Student Program	13502	502100	641500	620000		1,500	-	_
Student Services	International Student Program		502100		620000		-	2,632,227	_
	Ü						\$ 932,266	\$ 2,632,227	\$ 3,564,493
Student Services	Veteran's Services	13504	504100	794001	646000		-	6,750	-
Student Services	Veteran's Services	13504	504100	794001	648000		-	23,612	-
							\$ -	\$ 30,362	\$ 30,362
Student Services	CA eTranscript	13505	502200	794001	620000		-	17,907	17,907
Student Services	Financial Aid	13506	504000	794001	646000		-	7,607	7,607
Student Services	TRIO High School Activities Prgrm	13507	514900	794001	649000		-	12,037	12,037
Student Services	Special Programs	13510	510100	794001	631000		-	767	767
Instruction	TAP - Contract Education	13515	481350	794001	684000		-	5,181	5,181
Student Services	Student Life-Activities	13521	521000	794001	696000		-	74	74
Student Services	Student Life-Commencement	13522	521000	794001	696000		-	5,422	5,422

TEAM	DESCRIPTION		ACCO	UNT NU	JMBER		OPERATING	FUND	TOTAL
IEAW	DESCRIPTION	FUND	ORG	ACCT	PROG	ACTV	EXPENSES	BALANCE	TOTAL
Instruction	Manufacturing	13551	352520	794001	095600		\$ -	\$ 8,280	\$ 8,280
Administrative Services	Fiscal Services	13610	610000	794001	672000		-	1,339	1,339
Administrative Services	Fiscal Services-Indirect Cost	13611	610000	794001	672000		-	1,071,481	1,071,481
Administrative Services	Facilities Planning and Mgt	13620	620000	794001	659000		-	4,866	4,866
Administrative Services	Custodial	13621	625000	794001	653000		-	3,488	3,488
Administrative Services	Transportation-Vehicle Surplus	13623	623000	794001	651000		-	1,440	1,440
Administrative Services	Printing Services	13630	663000	794001	677000		-	151,736	151,736
Administrative Services	Employee Health and Wellness	13655	650500	794001	677000		-	259,763	259,763
Institutional	Insurance Deductible Losses	13656	960310		677000		50,000	-	-
Institutional	Insurance Deductible Losses	13656	960310	794001	000000		\$ 50,000	400,976 \$ 400,976	\$ 450,976
Institutional Institutional	Reasonable ADA/Ergonomics Reasonable ADA/Ergonomics	13657 13657		721000 794001			50,000	- 257,498	-
	•						\$ 50,000		\$ 307,498
Administrative Services	·		674000	794001	683000		-	187,375	-
Administrative Services	Campus Facility Rentals	13074	674000	794001	000000		\$ -	349,180 \$ 536,555	\$ 536,555
Administrative Services	Box Office	13675	675000	794001	000000		-	34,256	-
Administrative Services			675000		683000		-	38,328	-
Administrative Services	BOX UTTICE-Concessions	136/5	6/5950	794001	683000		\$ -	6,213 \$ 78,797	\$ 78,797
Administrative Services			676000	794001	000000		-	139,806	-
Administrative Services	Video Production	13676	676000	794001	709000		\$ -	77,763 \$ 217,569	\$ 217,569

TEAM	DESCRIPTION		ACCO	UNT NU	JMBER		OPERATING	FUND	TOTAL
TEAW		FUND	ORG	ACCT	PROG	ACTV	EXPENSES	BALANCE	TOTAL
Instruction	Radio, Television	13677	371040	794001	060400		\$ -	\$ 36	\$ 36
Instruction	Ceramics, Clay Fees	13701	371000	431500	100100		1,294	-	1,294
Instruction Instruction	Business, Color Copy/Laser Fees Business, Color Copy/Laser Fees		330000 330000	794001 431500	000000		6,000	18,008 -	-
							\$ 6,000	\$ 18,008	\$ 24,008
Instruction	Architecture/Design, Production Fees	13703	352500	431500	095300		6,857	-	6,857
Instruction	Fine Arts	13705	371000	794001	100100		-	859	859
Instruction	Photographics, Production Fees	13706	376000	431500	103000		13,740	-	13,740
Instruction	Commercial Art, Print Fees	13707	371010	431500	101300		5,630	-	5,630
Instruction	Arts, Print Making Fees	13708	371000	431500	100100		2,875	-	2,875
Instruction	Interior Design	13710	336030	794001	130200		-	15,304	15,304
Instruction	Paramedic	13711	357030	794001	125100		-	142	142
Instruction	First Aid and CPR Fees	13712	360000	794001	083500		-	2,597	2,597
Instruction	Industrial Design Technology	13713	352510	794001	095300		-	6,803	6,803
Instruction Instruction	Air Conditioning, EPA Test Fees Air Conditioning, EPA Test Fees		353510 353510	794001 584000	094600 094600		- 500	2,253	- -
							\$ 500	\$ 2,253	\$ 2,753
Instruction	Respiratory Technology	13733	356000	794001	121000		-	599	599
Instruction	Welding Certification	13734	353520	431500	095650		13,357	-	13,357
Instruction	Public Safety Programs	13735	355000	794001	213300		-	255	255

TEAM	DESCRIPTION		ACCO	UNT N	JMBER		OPERATING	FUND	TOTAL
I EAW	DESCRIPTION	FUND	ORG	ACCT	PROG	ACTV	EXPENSES	BALANCE	TOTAL
Instruction	AE Voc-Floral Design	13736	413100	794001	010920		\$ -	\$ 14,597	\$ 14,597
Instruction Instruction Instruction Instruction	Aircraft Maintenance Testing Aircraft Maintenance Testing Aircraft Maintenance Testing Aircraft Maintenance Testing	13737 13737	351510 351510	141000 335000 311000 361000	095000 095000	1200 1200 1200 1200	388 6 66 6 5	- - - - -	- - - - \$ 466
Instruction	Paramedic	13739	357030	794001	125100		-	349	349
Institutional	Cashier's Office Bank Card Fees	13741	900810	794001	672000		-	161,566	161,566
Student Services	Admissions and Records	13742	502000	794001	620000		-	100,823	100,823
Instruction	Future Teachers of America	13812	340210	794001	696000		-	387	387
Instruction	Nursing	13813	351000	794001	696000		-	1,762	1,762
Instruction	Dance	13814	361000	794001	696000		-	630	630
Instruction	Fine Arts	13815	371000	794001	696000		-	1,342	1,342
Instruction	Math-Science Conference	13816	313025	794001	696000		-	754	754
Instruction	Fat Tire Bike Race	13818	353525	794001	696000		-	952	952
Instruction	Radiologic Tech Special Ed Program	13819	356510	794001	696000		-	2,930	2,930
Student Services	Disabled Student Services Program	13820	522010	794001	696000		-	1,733	1,733
Instruction	Children's Literature Day	13822	342505	794001	696000		-	236	236
Instruction	Chemistry Program	13823	312510	794001	696000		-	3,382	3,382
Instruction	CARE-Thanksgiving Food Drive	13824	341010	794001	696000		-	204	204
Instruction	RN Completion Ceremony	13825	351010	794001	696000		-	444	444

TEAM	DESCRIPTION		ACCO	UNT NU	JMBER		OPERATING	FUND	TOTAL
IEAWI	DESCRIPTION	FUND	ORG	ACCT	PROG	ACTV	EXPENSES	BALANCE	TOTAL
Administrative Services	Fountain Maintenance	13826	620010	794001	659000		\$ -	\$ 4,607	\$ 4,607
Instruction	American Readers Theater	13828	342012	794001	696000		-	18,723	18,723
Instruction	Physical Fitness/Fire and Law	13829	363106	794001	696000		-	1,777	1,777
Instruction	Pep Squad Program	13831	364110	794001	696000		-	10,157	10,157
Instruction	Flight Training Program	13832	352000	794001	699000		-	298,715	298,715
Instruction	Track and Field Program	13833	368010	431000	696000		326	-	326
Instruction	Athletics Program	13834	364000	794001	696000		-	12,903	12,903
Instruction	Women's Soccer Program	13835	364130	794001	696000		-	1,737	1,737
Instruction	Athletics-Soccer, Men	13836	364120	794001	696000		-	3,251	3,251
Instruction	Continuing Education Division Programs	13837	410000	794001	696000		-	7,090	7,090
Instruction	Wrestling Program	13838	364250	554500	696000		500	-	-
Instruction	Wrestling Program	13838	364250	794001	696000		\$ 500	13,870 \$ 13,870	\$ 14,370
							• 000	Ψ .σ,σ.σ	,
Instruction	Athletics-Volleyball, Women	13839	364220	794001	696000		-	256	256
Instruction	Music-Choral Program	13840	372010	794001	696000		-	43,967	43,967
Instruction	Music-Instrumental Program	13841	372020	561000	696000		3,000	-	-
Instruction	Music-Instrumental Program	13841	372020	589000	696000		2,000	-	-
Instruction	Music-Instrumental Program	13841	372020	794001	696000			29,407	
							\$ 5,000	\$ 29,407	\$ 34,407
Instruction	Music-Choral Singers Program	13842	372010	794001	696000		-	3,322	3,322
Instruction	Kinesiology Division	13843	360000	794001	696000		-	3,324	3,324

Instruction   Athletics-Football, Men   13845   364080   794001   696000   \$ \$	TEAM	DESCRIPTION		ACCO	UNT NU	JMBER		OPERATING	FUND	TOTAL
Instruction   Fire Academy   13846   355050   794001   696000   -   148   14	I EAW		FUND	ORG	ACCT	PROG	ACTV	EXPENSES	BALANCE	TOTAL
Instruction   Women's Basketball Program   13848   364050   794001   696000   -     2,206     2,206     2,206     1,167   1,167     1,167     1,167     1,167     1,167     1,167     1,167     1,167     1,167     1,167     1,167     1,167     1,167   1,167     1,167     1,167     1,167     1,167     1,167     1,167     1,167     1,167     1,167     1,167     1,167     1,167   1,167     1,167     1,167     1,167     1,167     1,167     1,167     1,167     1,167     1,167     1,167     1,167     1,167   1,167     1,167     1,167     1,167     1,167     1,167     1,167     1,167     1,167     1,167     1,167     1,167     1,167	Instruction	Athletics-Football, Men	13845	364080	794001	696000		\$ -	\$ 10,301	\$ 10,301
Instruction   Men's Basketball Program   13849   364040   794001   696000   -   1,167   1,16	Instruction	Fire Academy	13846	355050	794001	696000		-	148	148
Instruction   Baseball Program   13851 364030 794001 696000   - 19,510 19,500   19	Instruction	Women's Basketball Program	13848	364050	794001	696000		-	2,206	2,206
Instruction   Men's Golf Program   13852   364090   794001   696000   -   1,971   1,	Instruction	Men's Basketball Program	13849	364040	794001	696000		-	1,167	1,167
Instruction   Men's Tennis Program   13853   364170   794001   696000   -   26   26   26   26   26   26   26	Instruction	Baseball Program	13851	364030	794001	696000		-	19,510	19,510
Instruction   Softball Program   13854   364140   794001   696000   -   11,553   1	Instruction	Men's Golf Program	13852	364090	794001	696000		-	1,971	1,971
Instruction   Women's Tennis Program   13855   364180   794001   696000   -   65   65   65   65   65   65   65	Instruction	Men's Tennis Program	13853	364170	794001	696000		-	26	26
Instruction   Championship Events   13856   368130   794001   696000   -   8,542   8,542   8,543   8	Instruction	Softball Program	13854	364140	794001	696000		-	11,553	11,553
Instruction   Mountaineer Advertising   13857   371060   794001   696000   - 26,158   26,15	Instruction	Women's Tennis Program	13855	364180	794001	696000		-	65	65
Instruction   Communication Department Program   13858   342010   451000   696000   2,000   -	Instruction	Championship Events	13856	368130	794001	696000		-	8,542	8,542
Instruction   Communication Department Program   13858   342010   453200   696000   3,000   - 1	Instruction	Mountaineer Advertising	13857	371060	794001	696000		-	26,158	26,158
Instruction   Communication Department Program   13858   342010   589000   696000   5,000   -									-	-
Instruction   Communication Department Program   13858   342010   589201   696000   2,000   -   9,443								*	-	-
Instruction   Communication Department Program   13858   342010   794001   696000   -   9,443   \$ 21,445   \$ 12,000   \$ 9,443   \$ 21,445   \$ 12,000   \$ 9,443   \$ 21,445   \$ 12,000   \$ 9,443   \$ 21,445   \$ 12,000   \$ 9,443   \$ 21,445   \$ 12,000   \$ 9,443   \$ 21,445   \$ 12,000   \$ 9,443   \$ 1,887   \$ 1,877   \$ 1,887   \$ 1,887   \$ 1,877   \$ 1,877   \$ 1,877   \$ 1,877   \$ 1,877   \$ 1,877   \$ 1,877   \$ 1,877   \$ 1,877   \$ 1,877   \$ 1,877   \$ 1,877   \$ 1,877   \$ 1,877   \$ 1,877   \$ 1,877   \$ 1,87	Instruction	Communication Department Program	13858	342010	589000	696000		5,000	-	-
S   12,000 \$   9,443 \$   21,445	Instruction	Communication Department Program	13858	342010	589201	696000		2,000	-	-
Instruction Flying Team 13859 352010 794001 696000 - 1,887 1,887 1,887 Instruction Mt. SAC Athletic Services 13861 368110 794001 696000 - 1,676 1,676 1,676 Instruction Athletic Operations 13862 368100 589310 696000 2,000 -	Instruction	Communication Department Program	13858	342010	794001	696000			9,443	-
Instruction Mt. SAC Athletic Services 13861 368110 794001 696000 - 1,676 1,676 Instruction Athletic Operations 13862 368100 589310 696000 2,000 -								\$ 12,000	\$ 9,443	\$ 21,443
Instruction Athletic Operations 13862 368100 589310 696000 2,000 -	Instruction	Flying Team	13859	352010	794001	696000		-	1,887	1,887
	Instruction	Mt. SAC Athletic Services	13861	368110	794001	696000		-	1,676	1,676
	Instruction	Athletic Operations	12060	260400	E00240	606000		2.000		
Instruction Athletic Operations 13862 368100 794001 696000 17,091		•						∠,000	47.004	-
\$ 2,000 \$ 17,091 \$ 19,09	IIISUUCUON	Atmetic Operations	13862	308100	794001	090000		\$ 2,000		\$ 19,091

TEAN	DESCRIPTION		ACCO	UNT NU	JMBER		OPERATING	FUND	TOTAL
TEAM	DESCRIPTION	FUND	ORG	ACCT	PROG	ACTV	EXPENSES	BALANCE	IOIAL
Instruction	Young Farmers	13863	312040	794001	696000		\$ -	\$ 19,162	\$ 19,162
Instruction	Agricultural Club Council	13864	312050	794001	696000		-	8,034	8,034
Instruction	American Language	13865	341000	794001	696000		-	47	47
Instruction	Business-Commerce	13866	332010	794001	696000		-	1,974	1,974
Instruction	Interpreting Program	13867	345510	794001	696000		-	1,445	1,445
Instruction	Mt. SAC Speakers Program	13868	342011	794001	696000		-	51,700	51,700
Institutional	Classified Senate	13869	900620	794001	709000		-	2,725	2,725
Instruction	Computer Information Systems Program	13870	333010	794001	696000		-	7,372	7,372
Instruction	Art Alliance	13871	374010	794001	696000		-	9,329	9,329
Instruction	Pep Dance	13872	364110	523000	696000		941	-	941
Instruction	AB 1801 Reappropriation Funds, Professional and Organizational Developmt	13901	325000	794001	675000		-	3,821	3,821
Administrative Services	AB 1801 Reappropriation Funds, Purchasing	13901	640000	794001	677000		-	1,268	1,268
Instruction	AB 1802 General Purpose Funds, Medical Services	13902	357000	794001	125000		-	10,000	10,000
Student Services	AB 1802 General Purpose Funds, Student Life	13902	521000	794001	645000		-	1,339	1,339
Administrative Services	AB 1802 General Purpose Funds, Fiscal Services	13902	610000	794001	672000		-	6,089	6,089
Administrative Services	AB 1802 General Purpose Funds, Event Services	13902	670000	794001	683000		-	17,190	17,190
Administrative Services	Medi-Cal Admin Activities Program, Fiscal Services	13903	610000	794001	672000		-	90,610	90,610
Institutional	Medi-Cal Admin Activities Program	13903	900840	794001	672000		-	50,666	50,666

TEAM	DESCRIPTION	ACCOUNT NUMBER					OPERATING	FUND	TOTAL	
I EAW	DESCRIPTION	FUND OR		ACCT	PROG	ACTV	EXPENSES	BALANCE	IOIAL	
Institutional	Great Classified Retreat	13904	900331	794001	675000		\$ -	\$ 31,506	\$ 31,506	
Institutional	Management-Staff Development	13905	900242	794001	675000		-	172,135	172,135	
Institutional	Faculty Professional Development	13906	900330	794001	675000		-	63,260	63,260	
Institutional	CARES Act Emergency Grant	13907	903510	794001	672000		-	1,962,216	1,962,216	
						TOTAL	\$ 1,505,696	\$ 10,722,362	\$ 12,228,058	

### NEW POSITIONS RESTRICTED FUNDS

POSITION	FTE	DA	NGE	MONTHS	NAME		ACC	NUN TNUC	/IBER		ACCOUNT	TOTAL SALARY &
NUMBER	FIE	KA	NGE	MONTHS	NAIVIE	FUND	ORG	ACCT	PROG	ACTV	PERCENT	BENEFITS
INSTRUCTION	ON:											
CA9265	1.000	Α	124	3	Instructional Designer (Coburn, Ebony (Jul-Sep))	17171	380728	211000	619000	2100	100.00%	\$ 34,881
CA9265	1.000	Α	124	9	Instructional Designer (Coburn, Ebony (Oct- Jun))	17172	380728	211000	619000	2100	100.00%	108,229
CA9261	1.000	Α	79	12	Vacant-Project/Program Specialist	17241	394000	211000	601000	2100	100.00%	95,465
CA9262	1.000	Α	81	12	Administrative Specialist III (Jette, Diane Marie)	17241	422000	211000	493062	2100	100.00%	97,033
CA9263	1.000	Α	95	12	Vacant-Coordinator, Project Program	17241	422000	211000	493062	2100	100.00%	108,934
										TOTAL I	NSTRUCTION	\$ 444,542
STUDENT S	_		_	40	(5.11. 7.11.)	47044	500045	0.45000		0.400	100.000/	<b>450.400</b>
MT9980	1.000	М	9	12	Special Project Manager (Bolden, Zelda)	17241	500015	215000	660000	2100	100.00% NT SERVICES	\$ 158,422
									IUIA	IL STUDE	NI SERVICES	\$ 158,422
ADMINISTRA	ATIVE SE	RVIC	ES:									
CB9872	1.000	В	44	12	Vacant-Custodian II (Sep-Jun)	17241	625000	212000	653000	2100	100.00%	\$ 70,598
CB9873	1.000	В	44	12	Vacant-Custodian II (Sep-Jun)	17241	625000	212000	653000	2100	100.00%	70,598
CB9874	1.000	В	44	12	Vacant-Custodian II (Sep-Jun)	17241	625000	212000	653000	2100	100.00%	70,598
CB9875	1.000	В	44	12	Vacant-Custodian II (Sep-Jun)	17241	625000	212000	653000	2100	100.00%	70,598
CB9876	1.000	В	44	12	Vacant-Custodian II (Sep-Jun)	17241	625000	212000	653000	2100	100.00%	70,598
CB9877	1.000	В	39	12	Vacant-Custodian I (Sep-Jun)	17241	625000	212000	653000	2100	100.00%	67,958
CB9878	1.000	В	39	12	Vacant-Custodian I (Sep-Jun)	17241	625000	212000	653000	2100	100.00%	67,958
CB9879	1.000	В	39	12	Vacant-Custodian I (Sep-Jun)	17241	625000	212000	653000	2100	100.00%	67,958
CB9880	1.000	В	39	12	Vacant-Custodian I (Sep-Jun)	17241	625000	212000	653000	2100	100.00%	67,958
CB9881	1.000	В	39	12	Vacant-Custodian I (Sep-Jun)	17241	625000	212000	653000	2100	100.00%	67,958
MC9905	1.000	М	5	12	Supervisor, Custodial Svcs (Duran, Ralph Anthony)	17241	625000	215000	653000	2100	100.00%	128,628
CA9252	1.000	Α	107	12	Vacant-Coordinator, Audio Visual Systems	49001	771000	211000	710000	2100	50.00%	60,271
CA9256	1.000	Α	81	12	Vacant-Construction Proj Specialist	49001	771000	211000	710000	2100	100.00%	97,033
CA9257	1.000	Α	81	12	Vacant-Construction Proj Specialist	49001	771000	211000	710000	2100	100.00%	97,033
CA9258	1.000	A	81	12	Vacant-Construction Proj Specialist	49001	771000	211000	710000	2100	100.00%	97,033
CA9259	1.000	Α	88	12	Vacant-Program Account Specialist	49001	771000	211000	710000	2100	100.00%	102,777
CA9260	1.000	Α	81	12	Vacant-Administrative Specialist III	49001	771000	211000	710000	2100	100.00%	97,033
MC9903	1.000	M	8	12	Vacant-Manager, Facilities Projects	49001	771000	215000	710000	2100	100.00%	150,728
MT9972	1.000	М	13	12	Special Project Director (Valenzuela, Maritza E)	49001	771000	215000	710000	2100	100.00%	180,151

NEW POSITIONS
RESTRICTED FUNDS

POSITION	FTE	RAN	ICE	MONTHS	NAME		ACC	NUN TNUC	IBER		ACCOUNT		TOTAL LARY &	
NUMBER	FIE	KAI	NGE	MONTHS	NAME	FUND	ORG	ACCT	PROG	ACTV	PERCENT	_	BENEFITS	
-	_						-					_	-	
MT9973	1.000	M	13	12	Special Project Director (Ostby, Michael D)	49001	771000	215000	710000	2100	100.00%	\$	180,151	
MT9974	1.000	М	13	12	Special Project Director (Dannenbring, Kara J)	49001	771000	215000	710000	2100	100.00%		180,151	
MT9975	1.000	М	13	12	Special Project Director (Gaston, John Dee)	49001	771000	215000	710000	2100	100.00%		180,151	
MT9976	1.000	М	13	12	Special Project Director (Kinkaid, Alan H)	49001	771000	215000	710000	2100	100.00%		180,151	
MT9977	1.000	М	5	12	Special Project Coordinator (Kaeni, Nafiseh)	49001	771000	215000	710000	2100	100.00%		121,323	
MT9978	1.000	М	5	12	Special Project Coordinator (Carbajal, Joseph Anthony)	49001	771000	215000	710000	2100	100.00%		121,323	
MT9981	1.000	М	13	12	Special Project Director (Babtiwale, Eerawati Anant)	49001	771000	215000	710000	2100	100.00%		187,334	
								TO	TAL ADMI	NISTRATI	VE SERVICES	\$	2,854,051	
										G	RAND TOTAL	\$	3,457,015	

ORG NUM	IBER	BUDGET MANAGER		ADOPTED BUDGET 2021-22	% OF TOTAL BUDGET
				-	
PRESIDE	NT/CEO				
100000	President	William Scroggins	\$	1,042,138	0.36%
100100	College Improvements	William Scroggins		369,658	0.13%
110000	Board of Trustees	William Scroggins		214,345	0.07%
150000	Foundation	William Lambert		550,129	0.19%
505000	Marketing and Communications	Uyen Mai		1,149,648	0.39%
		SUB-TOTAL PRESIDENT/CEO	\$	3,325,918	1.14%
HUMAN R	ESOURCES				
200000	Vice President Human Resources	Ibrahim Ali	\$	3,562,860	1.22%
325000	Professional and Organizational Dev	Lianne Greenlee		571,203	0.20%
900305	Professional Develop-Institutional	Lianne Greenlee		77,484	0.03%
900330	Faculty Professional Development	Ibrahim Ali		333,980	0.11%
		SUB-TOTAL HUMAN RESOURCES	\$	4,545,527	1.55%
INSTRUCT		Mally Familia	Φ.	040 444	0.040/
300000 300100	Vice President Instruction	Kelly Fowler	\$	616,441	0.21%
	Honors Program	Karelyn Hoover		250,397	0.09%
300200	Catalogs and Schedules	Kelly Fowler		115,980	0.04%
300210	AVP, Instructional Services	Meghan Chen		922,262	0.32%
300300	Pathway to Transfer	Meghan Chen		42,400	0.01%
301010	Natural Sciences Division	Matthew Judd		1,252,569	0.43%
301011	STEM Academic Support SEAP	Matthew Judd		8,628	0.00%
301020	Natural Sciences-Classroom	Matthew Judd		8,682	0.00%
301030 301272	Natural Sciences-Special Projects	Matthew Judd		12,450 3,067	0.00% 0.00%
311010	NS-Basic Skills-Supp Instr Tutor 2 Animal Sciences-General	Madelyn Arballo		718,000	0.00%
311010	Animal Sciences-General Animal Sciences-Production	Matthew Judd Matthew Judd		86,730	0.23%
311500	Horticultural Sciences	Matthew Judd		974	0.00%
311510	Horticultural Sciences-General	Matthew Judd		797,353	0.27%
311610	Horticultural Sciences-Production	Matthew Judd		133,914	0.05%
312000	Registered Veterinary Tech	Matthew Judd		17,634	0.03%
312000	Registered Vetermary Fech	Matthew Judd		725,782	0.25%
312040	Young Farmers	Matthew Judd		19,162	0.01%
312050	Agricultural Club Council	Matthew Judd		8,034	0.00%
312510	Chemistry Program	Matthew Judd		3,382	0.00%
312500	Chemistry	Matthew Judd		2,604,681	0.89%
313010	Mathematics	Matthew Judd		6,484,609	2.22%
313020	Mathematics-MARC	Matthew Judd		5,800	0.00%
313025	Math-Science Conference	Matthew Judd		754	0.00%
313030	Computer Sciences	Matthew Judd		455,881	0.16%
313500	Biological Sciences	Matthew Judd		3,636,003	1.24%
313510	Anthropology	Matthew Judd		500,017	0.17%
313520	Health Education	Matthew Judd		131,388	0.04%
313530	Histotechnology	Matthew Judd		167,799	0.06%
313540	Wildlife Sanctuary	Matthew Judd		29,990	0.01%
314000	Physics, Engineering	Matthew Judd		972,193	0.33%
314010	Physical Sciences	Matthew Judd		866,071	0.30%
314510	Astronomy	Matthew Judd		811,225	0.28%
314520	Other Physical Sciences	Matthew Judd		33,199	0.01%
314530	Geology	Matthew Judd		903,494	0.31%
314540	Oceanography	Matthew Judd		39,903	0.01%
320000	Library/Learning Resources Division	Romelia Salinas		491,807	0.17%
321000	Learning Assistance - Division	Romelia Salinas		659,009	0.23%
000	g 2			-00,000	

ORG NUM	IBER	BUDGET MANAGER	ADOPTED BUDGET 2021-22	% OF TOTAL BUDGET
321010	Acad Supp Oversight Coord-SEAP	Romelia Salinas	\$ 2,000	0.00%
321200	Library	Romelia Salinas	2,894,555	0.99%
321500	Learning Assistance	Romelia Salinas	756,529	0.26%
323000	Distance Learning	Romelia Salinas	486,285	0.17%
324000	Tutorial Services	Romelia Salinas	105,446	0.04%
324010	ASAC Academic Support	Romelia Salinas	677,614	0.23%
324020	MARCS Academic Support	Romelia Salinas	152,000	0.05%
330000	Business Division	Jennifer Galbraith	1,216,727	0.42%
332000	Business Administration	Jennifer Galbraith	1,120	0.00%
332010	Business-Commerce	Jennifer Galbraith	165,583	0.06%
332030	Economics	Jennifer Galbraith	459,618	0.16%
332040	Paralegal	Jennifer Galbraith	206,586	0.07%
332050	Real Estate	Jennifer Galbraith	186,375	0.06%
333000	Computer Information Systems	Jennifer Galbraith	1,542,972	0.53%
333010	Computer Information Systems Prog	Jennifer Galbraith	7,372	0.00%
335010	Accounting	Jennifer Galbraith	467,932	0.16%
335020	Business Management	Jennifer Galbraith	656,928	0.22%
336000	Consumer Science and Design Tech	Jennifer Galbraith	35,892	0.01%
336020	Fashion	Jennifer Galbraith	514,984	0.18%
336030	Interior Design	Jennifer Galbraith	312,546	0.11%
336040	Restaurant and Food Services Mgt	Jennifer Galbraith	480,955	0.16%
336041	Restaurant at Business Division	Jennifer Galbraith	25,282	0.01%
336050	Child Development	Jennifer Galbraith	978,770	0.33%
336060	Nutrition	Jennifer Galbraith	762,516	0.26%
336080	Child Development Center	Tamika Addison	38,777	0.01%
336100	Center of Excellence	Luke Meyer	113,179	0.04%
340000	Humanities/Social Sciences Division	Karelyn Hoover	943,320	0.32%
340010	Pride Center SEAP	Karelyn Hoover	109,566	0.04%
340100	Writing Center	Karelyn Hoover	246,358	0.08%
340110	Developmental Education Study Team	Karelyn Hoover	6,233	0.00%
340150	Study Abroad	Karelyn Hoover	41,162	0.01%
340200	Teacher Preparation Institute	Karelyn Hoover	18,123	0.01%
340210	Future Teachers of America	Karelyn Hoover	387	0.00%
340300	Speech and Sign Success Center	Karelyn Hoover	263	0.00%
341000	American Language	Karelyn Hoover	621,281	0.21%
341010	CARE-Thanksgiving Food Drive	Karelyn Hoover	204	0.00%
342000	Communication	Karelyn Hoover	1,402,760	0.48%
342010	Communication Department Program	Karelyn Hoover	21,443	0.01%
342011	Mt. SAC Speakers Program	Karelyn Hoover	51,700	0.02%
342012	American Readers Theater	Karelyn Hoover	18,723	0.01%
342505	Children's Literature Day	Karelyn Hoover	236	0.00%
342510	English	Karelyn Hoover	5,249,459	1.79%
343490	History and Art History	Karelyn Hoover	713	0.00%
343500	History	Karelyn Hoover	1,716,497	0.59%
343510	Art History	Karelyn Hoover	631,731	0.22%
343515	Geography and Political Science	Karelyn Hoover	706	0.00%
343520	Geography	Karelyn Hoover	333,149	0.11%
343530	Political Science	Karelyn Hoover	1,083,666	0.37%
345000	Psychology	Karelyn Hoover	1,672,817	0.57%
345500	Sign Language, Interpreting	Karelyn Hoover	436,439	0.15%
345510	Interpreting Program	Karelyn Hoover	1,445	0.00%
346000	Sociology	Karelyn Hoover	906,403	0.31%
346500	Philosophy	Karelyn Hoover	822,168	0.28%
347000	Foreign Languages	Karelyn Hoover	1,713,882	0.59%
350000	Tech and Health Division	Sam Agdasi	1,487,434	0.51%

ORG NUM	BER	BUDGET MANAGER	ADOPTED BUDGET 2021-22	% OF TOTAL BUDGET
054000			<b>A</b> 0.000.005	0.000/
351000	Nursing	Sam Agdasi	\$ 2,002,225	0.68%
351010	RN Completion Ceremony	Sam Agdasi	444	0.00%
351500	Aircraft Maintenance	Sam Agdasi	604,109	0.21%
351510	Aircraft Maintenance Testing	Sam Agdasi	466	0.00%
352000	Aeronautics	Sam Agdasi	1,171,097	0.40%
352010	Flying Team	Sam Agdasi	1,887	0.00%
352500	Archt, Ind Design, Eng and Mfg	Sam Agdasi	697,248	0.24%
352510	Industrial Design Technology	Sam Agdasi	6,803	0.00%
352520	Manufacturing	Sam Agdasi	264,856	0.09%
353000	Electronics, Computer Tech	Sam Agdasi	776,952	0.27%
353510	Air Conditioning/Refrigeration	Sam Agdasi	557,198	0.19%
353520	Welding	Sam Agdasi	586,817	0.20%
353525	Fat Tire Bike Race	Sam Agdasi	952	0.00%
355000	Public Safety Programs	Sam Agdasi	1,854,880	0.63%
355050	Fire Academy	Sam Agdasi	20,782	0.01%
355500	Mental Health	Sam Agdasi	1,180,675	0.40%
356000	Respiratory Technology	Sam Agdasi	597,790	0.20%
356500	Radiologic Technology	Sam Agdasi	597,538	0.20%
356510	Radiologic Tech Special Ed Program	Sam Agdasi	2,930	0.00%
357000	Medical Services	Sam Agdasi	10,000	0.00%
357000		•	491	0.00%
	Paramedic Kinesiology Division	Sam Agdasi	1,137,836	0.39%
360000	0,	Joseph Jennum		
361000	Dance	Joseph Jennum	517,690	0.18%
363000	Kinesiology-General	Joseph Jennum	1,048,837	0.36%
363030	Baseball, Men	Joseph Jennum	130,363	0.04%
363040	Basketball, Men	Joseph Jennum	130,363	0.04%
363050	Basketball, Women	Joseph Jennum	146,337	0.05%
363060	Cross Country, Men	Joseph Jennum	84,130	0.03%
363070	Cross Country, Women	Joseph Jennum	84,130	0.03%
363080	Football, Men	Joseph Jennum	316,131	0.11%
363106	Physical Fitness/Fire and Law	Joseph Jennum	1,777	0.00%
363120	Soccer, Men	Joseph Jennum	163,821	0.06%
363140	Softball, Women	Joseph Jennum	140,535	0.05%
363150	Swimming, Men	Joseph Jennum	151,916	0.05%
363160	Swimming, Women	Joseph Jennum	137,431	0.05%
363190	Track and Field, Men	Joseph Jennum	84,130	0.03%
363200	Track and Field, Women	Joseph Jennum	84,131	0.03%
363225	Beach Volleyball, Women	Joseph Jennum	14,119	0.00%
363230	Water Polo, Men	Joseph Jennum	81,645	0.03%
363240	Water Polo, Women	Joseph Jennum	67,160	0.02%
364000	Athletics-General	Joseph Jennum	711,271	0.24%
364030	Athletics-Baseball, Men	Joseph Jennum	55,123	0.02%
364040	Athletics-Basketball, Men	Joseph Jennum	26,033	0.01%
364050	Athletics-Basketball, Women	Joseph Jennum	27,777	0.01%
364060	Athletics-Cross Country, Men	Joseph Jennum	26,978	0.01%
364070	Athletics-Cross Country, Women	Joseph Jennum	26,273	0.01%
364080	Athletics-Football, Men	Joseph Jennum	118,838	0.04%
364090	Athletics-Golf, Men	Joseph Jennum	16,090	0.04%
364100	Athletics-Golf, Women	•	14,119	0.00%
	•	Joseph Joneum		
364110	Athletics-Pep Squad	Joseph Jennum	35,737	0.01%
364120	Athletics-Soccer, Men	Joseph Jennum	41,678	0.01%
364130	Athletics-Soccer, Women	Joseph Jennum	40,164	0.01%
364140	Athletics-Softball, Women	Joseph Jennum	47,166	0.02%
364150	Athletics-Swimming, Men	Joseph Jennum	30,943	0.01%
364160	Athletics-Swimming, Women	Joseph Jennum	32,350	0.01%

ORG NUM	BER	BUDGET MANAGER	ADOPTED BUDGET 2021-22	% OF TOTAL BUDGET
364170	Athletics-Tennis, Men	Joseph Jennum	\$ 12,511	0.00%
364180	Athletics-Tennis, Women	Joseph Jennum	12,550	0.00%
364190	Athletics-Track and Field, Men	Joseph Jennum	48,472	0.02%
364200	Athletics-Track and Field, Women	Joseph Jennum	37,627	0.01%
364220	Athletics-Volleyball, Women	Joseph Jennum	25,122	0.01%
364230	Athletics-Water Polo, Men	Joseph Jennum	26,273	0.01%
364240	Athletics-Water Polo, Women	Joseph Jennum	26,273	0.01%
364250	Athletics-Wrestling, Men	Joseph Jennum	51,390	0.02%
365000	Exercise Science/Wellness Center	Joseph Jennum	193,576	0.07%
366100	Mt SAC Cross Country Invitational	Joseph Jennum	2,000	0.00%
367100	Aquatics	Joseph Jennum	9,064	0.00%
368010	Track and Field	Joseph Jennum	326	0.00%
368100	Athletic Operations	Joseph Jennum	19,091	0.01%
368110	Mt. SAC Athletic Services	Joseph Jennum	1,676	0.00%
368130	Championship Events	Joseph Jennum	8,542	0.00%
370000	Arts Division	Mark Lowentrout	914,520	0.31%
371000	Fine Arts	Mark Lowentrout	1,798,325	0.61%
371010	Commercial Art	Mark Lowentrout	402,511	0.14%
371030	Commercial and Entertainment Arts	Mark Lowentrout	68,852	0.02%
371040	Radio, Television	Mark Lowentrout	272,668	0.09%
371050	Journalism	Mark Lowentrout	164,783	0.06%
371060	Mountaineer	Mark Lowentrout	26,158	0.01%
372000	Music	Mark Lowentrout	1,621,462	0.55%
372010	Music-Choral	Mark Lowentrout	95,621	0.03%
372020	Music-Instrumental	Mark Lowentrout	61,703	0.02%
372030	Music-Recital	Mark Lowentrout	3,200	0.00%
372040	Music-Jazz Band	Mark Lowentrout	14,900	0.01%
373000	Theater	Mark Lowentrout	656,610	0.22%
374000	Art Gallery	Mark Lowentrout	54,660	0.02%
374010	Art Alliance	Mark Lowentrout	9,329	0.00%
375000	Photography	Mark Lowentrout	579,368	0.20%
376000	Computer Graphics	Mark Lowentrout	208,336	0.07%
379000	Research and Instit Effectiveness	Patricia Quinones	860,313	0.29%
380000	Grants Office	Adrienne Price	643,471	0.22%
380712	STEM Participant Support Costs	Adrienne Price	11,646	0.00%
380723	Deputy Sector Navigator-Health	Oswaldo Lopez	2,000	0.00%
380729	Formerly Incarcerated (FIPS)	Victor Rojas	1,160	0.00%
392050	Perkins/Holding/Administration	Dejah Swingle	500	0.00%
393060	Center Competitive Workforce (CCW)	Luke Meyer	2,000	0.00%
394000	Dual Enrollment	Meghan Chen	789,877	0.27%
392210	SWP Cross Programs	Dejah Swingle	1,500	0.00%
410000	Non Credit Adult Education	Madelyn Arballo	2,606,127	0.89%
410500	AE-ESL	Madelyn Arballo	3,805,183	1.30%
410510	AE VESL-Business	Madelyn Arballo	87,603	0.03%
410530	AE Language Learning Center	Madelyn Arballo	363,703	0.12%
411000	AE Handicapped-DSPS Lab	Madelyn Arballo	155,467	0.05%
412000	AE-Older Adults	Madelyn Arballo	1,882,869	0.64%
412210	AE Voc HO-HCRC	Madelyn Arballo	114,915	0.04%
412230	AE Voc HO-CNA	Madelyn Arballo	155,032	0.05%
412240	AE Voc HO-IV Therapy	Madelyn Arballo	2,682	0.00%
412250	AE Voc HO-CPR Training Center	Madelyn Arballo	11,134	0.00%
412260	AE Voc HO-IHSS	Madelyn Arballo	18,081	0.01%
412270	AE Voc HO-Emergency Medical Tech	Madelyn Arballo	83,136	0.03%
412280	AE Voc HO-Physical Therapist Aide	Madelyn Arballo	32,247	0.01%

Al   13100   AE   Voc-Floral Design   Madelyn Arballo   \$37,788   0.01%	ORG NUM	1BER	BUDGET MANAGER		ADOPTED BUDGET 2021-22	% OF TOTAL BUDGET
413200   AE Voc-Welding   Madelyn Arballo   6,288   0.00%   413310   AE Voc-Electronics   Madelyn Arballo   9,215   0.00%   413310   AE Voc-Tutor Training   Madelyn Arballo   9,215   0.00%   413400   AE Voc-Office Skills (Inc. Med Sec)   Madelyn Arballo   21,757   0.01%   413500   AE Voc-Accounting (Inc. Payroll)   Madelyn Arballo   3,912   0.03%   420000   Non-Credit Adult Educ-Basic Skills   Madelyn Arballo   3,912   0.03%   421000   AE ABE   Madelyn Arballo   3,912   0.03%   421000   AE ABE   Madelyn Arballo   5,578,415   0.54%   421010   SCE-ABEL Laarning Cit Acad Supp   Madelyn Arballo   5,519   0.02%   421010   ACE-ABEL Laarning Cit Acad Supp   Madelyn Arballo   5,519   0.02%   421010   AE BS-High School   Madelyn Arballo   658 0.23   0.22%   422000   AE BS-High School   Madelyn Arballo   79,965   0.03%   422000   AE BS-High School   Madelyn Arballo   79,965   0.03%   422000   AE BS-Holla USD   Madelyn Arballo   79,965   0.03%   422000   AE BS-Broinna USD   Madelyn Arballo   27,684   0.08%   422000   AE BS-Broinna USD   Madelyn Arballo   1,213.06   0.43%   422000   AE BS-Hacienda LaPuente USD   Madelyn Arballo   1,213.06   0.43%   422000   AE BS-Hacienda LaPuente USD   Madelyn Arballo   1,3708   0.07%   422000   AE BS-Basistu USD   Madelyn Arballo   213,708   0.07%   422000   AE BS-Basistu USD   Madelyn Arballo   221,610   0.08%   422100   AE BS-Basistu USD   Madelyn Arballo   213,708   0.07%   422100   AE BS-Basistur Dark USD   Madelyn Arballo   213,708   0.09%   422100   AE BS-Basistur Dark USD   Madelyn Arballo   213,708   0.09%   422100   AE BS-Basistur Dark USD   Madelyn Arballo   266,555   0.09%   422100   AE BS-Baristur Dark USD   Madelyn Arballo   266,555   0.09%   422100   AE BS-Baristur Dark USD   Madelyn Arballo   266,555   0.09%   422100   AE BS-Charfer USD   Madelyn Arballo   2,66,555   0.09%   4221	413100	AE Voc Floral Design	Madalyn Arballa	¢	27 700	0.01%
413300         AE Voo-Electronics         Madelyn Arballo         70,922         0.00%           413400         AE Voo-Tutor Training         Madelyn Arballo         21,57         0.01%           413400         AE Voo-Tutor Training         Madelyn Arballo         22,772         0.01%           420000         Non Credit Adult Educ-Basic Skills         Madelyn Arballo         22,772         0.01%           421001         SCE-ABE Learning Ctr Acad Supp         Madelyn Arballo         1,578,415         0.5%           421001         ACE-ABE Learning Ctr Acad Supp         Madelyn Arballo         19,319         0.02%           421001         ACE-ABE Learning Ctr Acad Supp         Madelyn Arballo         19,319         0.02%           421001         ACE-ABE Learning Ctr Acad Supp         Madelyn Arballo         19,319         0.02%           421001         ACE-SBE Learning Ctr Acad Supp         Madelyn Arballo         19,319         0.02%           421000         ACE-SBE Learning Ctr Acad Supp         Madelyn Arballo         19,319         0.02%           422001         ACE BS-High School         Madelyn Arballo         19,319         0.02%           422001         ACE BS-High School         Madelyn Arballo         12,71,306         0.43%           422003			•	φ	·	
Ha310   AE Voc-Tutor Training   Madelyn Arballo   9.215   0.00%   14/3400   AE Voc-Office Skills (inc. Med Sec)   Madelyn Arballo   2.1757   0.01%   14/3400   AE Voc-Accounting (inc. Payroll)   Madelyn Arballo   93.912   0.03%   14/2000   Non Credit Adult Educ-Basic Skills   Madelyn Arballo   93.912   0.03%   14/2000   AE ABE   Madelyn Arballo   1.578,415   0.54%   14/2000   AE ABE   Madelyn Arballo   39.919   0.02%   14/2000   AE ABE   Madelyn Arballo   59.519   0.02%   14/2000   AE BE-Barling School   Madelyn Arballo   59.519   0.02%   14/2000   AE BS-High School   Madelyn Arballo   59.519   0.02%   14/2000   AE BS-High School   Madelyn Arballo   58.023   0.22%   14/2000   AE BS-High School   Madelyn Arballo   59.033   0.22%   14/2000   AE BS-Horman USD   Madelyn Arballo   227,684   0.08%   14/2000   AE BS-Pomona USD   Madelyn Arballo   227,684   0.08%   14/2000   AE BS-Pomona USD   Madelyn Arballo   195,559   0.07%   14/2000   AE BS-Walnut USD   Madelyn Arballo   195,559   0.07%   14/2000   AE BS-Walnut USD   Madelyn Arballo   195,559   0.07%   14/2000   AE BS-Walnut USD   Madelyn Arballo   195,559   0.07%   14/2000   AE BS-Bassett USD   Madelyn Arballo   213,708   0.07%   14/2000   AE BS-Bassett USD   Madelyn Arballo   213,708   0.07%   14/2000   AE BS-Bassett USD   Madelyn Arballo   227,036   0.08%   14/2000   AE BS-Baskett USD   Madelyn Arballo   227,036   0.08%   14/2000   AE BS-Baldwin Park USD   Madelyn Arballo   227,036   0.08%   14/2000   AE BS-Baldwin Park USD   Madelyn Arballo   227,036   0.08%   14/2000   AE BS-Baldwin Park USD   Madelyn Arballo   20,05%   0.08%   14/2000   AE BS-Charler Oak USD   Madelyn Arballo   20,05%   0.08%   14/2000   AE BS-Charler Oak USD   Madelyn Arballo   20,05%   0.08%   14/2000   AE BS-Charler Oak USD   Madelyn Arballo   349,129   0.12%   0.08%   14/2000   AE BS-Charler Oak USD   Madelyn Arballo   349,129   0.12%   0.08%   0.08%   0.08%   0.08%   0.08%   0.08%   0.08%   0.08%   0.08%   0.08%   0.08%   0.08%   0.08%   0.08%   0.08%   0.08%   0.08%   0.08%   0.08%   0		S .	•		·	
413400   AE Voc-Office Skills (Inc. Med Sec)   Madelyn Arballo   22,772   0.01%   420000   Non Credit Adult Educ-Basic Skills   Madelyn Arballo   93,912   0.03%   421000   AE ABE   Madelyn Arballo   93,912   0.03%   421001   SCE-ABE Learning Ctr Acad Supp   Madelyn Arballo   1578,415   0.54%   421001   Adult Basic Education SEAP   Madelyn Arballo   124,391   0.02%   421001   Adult Basic Education SEAP   Madelyn Arballo   124,391   0.02%   421000   AE SB-High School   Madelyn Arballo   124,391   0.02%   422000   AE BS-High School   Madelyn Arballo   79,965   0.03%   422000   AE BS-High School   Madelyn Arballo   79,965   0.03%   422001   AE BS-Bonital USD   Madelyn Arballo   79,965   0.03%   422002   AE BS-Pomona USD   Madelyn Arballo   1,271,306   0.43%   422002   AE BS-Pomona USD   Madelyn Arballo   1,271,306   0.43%   422002   AE BS-Walnut USD   Madelyn Arballo   1,271,306   0.43%   422002   AE BS-Walnut USD   Madelyn Arballo   1,271,306   0.43%   422002   AE BS-Wastoriu USD   Madelyn Arballo   437,801   0.15%   422002   AE BS-Wastoriu USD   Madelyn Arballo   437,801   0.15%   422002   AE BS-Bassett USD   Madelyn Arballo   213,708   0.07%   422002   AE BS-Bassett USD   Madelyn Arballo   221,610   0.08%   422003   AE BS-Baldwin Park USD   Madelyn Arballo   221,610   0.08%   422100   AE BS-Baldwin Park USD   Madelyn Arballo   221,610   0.08%   422100   AE BS-Chaffey USD   Madelyn Arballo   265,555   0.09%   422104   AE BS-Chaffey USD   Madelyn Arballo   266,555   0.09%   422104   AE BS-Chaffey USD   Madelyn Arballo   266,555   0.09%   422104   AE BS-Chaffey USD   Madelyn Arballo   266,555   0.09%   422104   AE BS-Chaffey USD   400,000   400,000   400,000   400,000   400,000   400,000   400,000   400,000   400,000   400,000   400,000   400,000   400,000   400,000   400,000   400,000   400,000   400,000   400,000   400,						
413500         AE Voc-Accounting (Inc. Payroll)         Madelyn Arballo         22,772         0.03%           420000         Aon Credit Adult Educ-Basic Skills         Madelyn Arballo         1,578,415         0.54%           421001         SCE-ABE Learning Ctr Acad Supp         Madelyn Arballo         59,519         0.02%           421010         Adult Basic Education SEAP         Madelyn Arballo         124,391         0.04%           421000         AE BS-High School         Madelyn Arballo         680,23         0.22%           422000         AE BS-High School         Madelyn Arballo         79,965         0.03%           422010         AE BS-Haligh School         Madelyn Arballo         22,7684         0.08%           422010         AE BS-Hacienda LaPustol         1,71,306         0.43%           422020         AE BS-Wallant USD         Madelyn Arballo         195,559         0.07%           422040         AE BS-Bassett USD         Madelyn Arballo         213,708         0.07%           422050         AE BS-Bassett USD         Madelyn Arballo         213,708         0.07%           422060         AE BS-Rasett USD         Madelyn Arballo         221,610         0.08%           422070         AE BS-Rasett USD         Madelyn Arballo						
420000         Non Credit Adult Educ-Basic Skills         Madelyn Arballo         93,912         0.03%           421001         SE ABE         Madelyn Arballo         1,578,415         0.54%           421001         SCE-ABE Learning Ctr Acad Supp         Madelyn Arballo         19,519         0.02%           421100         Adult Basic Education SEAP         Madelyn Arballo         19,519         0.04%           421000         AE BS-HS Schoils         Madelyn Arballo         79,965         0.03%           422001         AE BS-HS Summer Sch         Madelyn Arballo         227,684         0.08%           422010         AE BS-Bonia USD         Madelyn Arballo         1,271,306         0.43%           422020         AE BS-Pomona USD         Madelyn Arballo         1,271,306         0.43%           422030         AE BS-Hacienda LaPuente USD         Madelyn Arballo         195,559         0.07%           422050         AE BS-West Covina USD         Madelyn Arballo         213,708         0.07%           422070         AE BS-Baldwin Park USD         Madelyn Arballo         221,109         0.08%           422070         AE BS-Baldwin Park USD         Madelyn Arballo         227,036         0.08%           422100         AE BS-Baldwin Park USD <t< td=""><td></td><td></td><td>•</td><td></td><td>·</td><td></td></t<>			•		·	
421000         AE ABE         Madelyn Arballo         1,578,415         0,58%           421010         ACURL Basic Education SEAP         Madelyn Arballo         59,519         0,02%           421010         ACURL Basic Education SEAP         Madelyn Arballo         124,391         0,04%           421500         AE BS-Hip School         Madelyn Arballo         79,965         0,03%           422000         AE BS-Hip School         Madelyn Arballo         227,684         0,08%           422010         AE BS-Honia USD         Madelyn Arballo         1,271,306         0,43%           422020         AE BS-Pomona USD         Madelyn Arballo         195,559         0,07%           422030         AE BS-Walanut USD         Madelyn Arballo         137,801         0,15%           422040         AE BS-Bassett USD         Madelyn Arballo         213,708         0,07%           422050         AE BS-Bassett USD         Madelyn Arballo         213,708         0,07%           422070         AE BS-Rowland USD         Madelyn Arballo         221,510         0.08%           422000         AE BS-Rowland USD         Madelyn Arballo         221,510         0.08%           422100         AE BS-Rowland USD         Madelyn Arballo         266,555		3 ( ) ,			,	
421010         SCE-ABE Learning Ctr Acad Supp         Madelyn Arballo         194,591         0.02%           421010         Adult Basic Education SEAP         Madelyn Arballo         124,391         0.04%           421500         AE BS-High School         Madelyn Arballo         79,965         0.03%           422010         AE BS-Honis USD         Madelyn Arballo         227,684         0.08%           422020         AE BS-Bonis USD         Madelyn Arballo         1,271,306         0.43%           422030         AE BS-Walnut USD         Madelyn Arballo         1,271,306         0.43%           422040         AE BS-Walest USD         Madelyn Arballo         213,708         0.07%           422050         AE BS-West Covina USD         Madelyn Arballo         213,708         0.07%           422070         AE BS-Bassett USD         Madelyn Arballo         211,610         0.08%           422070         AE BS-Rassett USD         Madelyn Arballo         227,036         0.08%           422080         AE BS-Baldwin Park USD         Madelyn Arballo         227,036         0.08%           422100         AE BS-Bassett USD         Madelyn Arballo         227,036         0.08%           422100         AE BS-Bassett USD         Madelyn Arballo					· ·	
421100         Adult Basic Education SEAP         Madelyn Arballo         124,391         0.04%           421200         AE BS-High School         Madelyn Arballo         658,023         0.22%           42200         AE BS-Bonita USD         Madelyn Arballo         227,684         0.08%           422020         AE BS-Bonita USD         Madelyn Arballo         127,306         0.43%           422020         AE BS-Walnut USD         Madelyn Arballo         195,559         0.07%           422040         AE BS-Walnut USD         Madelyn Arballo         437,801         0.15%           422040         AE BS-West Covina USD         Madelyn Arballo         213,708         0.07%           422050         AE BS-West Covina USD         Madelyn Arballo         104,199         0.04%           422070         AE BS-Bastest USD         Madelyn Arballo         221,610         0.08%           422070         AE BS-Baslamb TS         Madelyn Arballo         221,610         0.08%           422100         AE BS-Baslamb TS         Madelyn Arballo         227,036         0.08%           422120         AE BS-Charler Oak USD         Madelyn Arballo         349,129         0.12%           422130         AE BS-Charler Oak USD         Madelyn Arballo         70,90			•			
421500         AE BS-High School         Madelyn Arballo         79,965         0.23%           422010         AE BS-HS Summer Sch         Madelyn Arballo         227,684         0.08%           422010         AE BS-Bonita USD         Madelyn Arballo         127,306         0.43%           422020         AE BS-Wolmut USD         Madelyn Arballo         195,559         0.07%           422040         AE BS-Hacienda LaPuente USD         Madelyn Arballo         437,801         0.15%           422050         AE BS-West Covina USD         Madelyn Arballo         213,708         0.07%           422060         AE BS-Bassett USD         Madelyn Arballo         213,708         0.07%           422070         AE BS-Bassett USD         Madelyn Arballo         221,610         0.08%           422080         AE BS-Rakwish Park USD         Madelyn Arballo         227,036         0.08%           422100         AE BS-Balsim Park USD         Madelyn Arballo         227,036         0.08%           422110         AE BS-Chaffer Oak USD         Madelyn Arballo         142,240         0.05%           422120         AE BS-Chaffer Oak USD         Madelyn Arballo         170,00         0.0%           422150         AE BS-Chaffey USD         Madelyn Arballo		•	•		·	
422000         AE BS-HS Summer Sch         Madelyn Arballo         27,684         0.08%           422010         AE BS-Bonita USD         Madelyn Arballo         1,271,306         0.43%           422020         AE BS-Pomona USD         Madelyn Arballo         1,271,306         0.43%           422030         AE BS-Walnut USD         Madelyn Arballo         437,801         0.15%           422040         AE BS-Hacienda LaPuente USD         Madelyn Arballo         213,708         0.07%           422050         AE BS-West Covina USD         Madelyn Arballo         104,199         0.04%           422070         AE BS-Rowland USD         Madelyn Arballo         221,610         0.08%           422070         AE BS-Rowland USD         Madelyn Arballo         227,036         0.08%           422100         AE BS-Rowland USD         Madelyn Arballo         227,036         0.08%           422100         AE BS-Scharter Oak USD         Madelyn Arballo         349,129         0.12%           422140         AE BS-Charler USD         Madelyn Arballo         142,240         0.05%           422140         AE BS-Charler USD         Madelyn Arballo         79,098         0.02%           422150         AE BS-Willier USD         Madelyn Arballo         79,					·	
422010         AE BS-Bonita USD         Madelyn Arballo         227,684         0.88%           422020         AE BS-Pomona USD         Madelyn Arballo         1,271,306         0.43%           422030         AE BS-Walnut USD         Madelyn Arballo         195,559         0.07%           422040         AE BS-Hacienda LaPuente USD         Madelyn Arballo         213,708         0.07%           422050         AE BS-Bassett USD         Madelyn Arballo         221,610         0.08%           422070         AE BS-Bassett USD         Madelyn Arballo         221,610         0.08%           422080         AE BS-Baldwin Park USD         Madelyn Arballo         227,036         0.08%           422100         AE BS-Baldwin Park USD         Madelyn Arballo         227,036         0.08%           422100         AE BS-Chalmero USD         Madelyn Arballo         266,555         0.09%           422110         AE BS-Chafter Oak USD         Madelyn Arballo         142,240         0.05%           422140         AE BS-Chafter Oak USD         Madelyn Arballo         70,988         0.02%           422150         AE BS-Chafter Oak USD         Madelyn Arballo         751,880         0.26%           422160         AE BS-Wiltiter USD         Madelyn Arballo		•			·	
422020         AE BS-Pomona USD         Madelyn Arballo         1,271,306         0,43%           422030         AE BS-Walnut USD         Madelyn Arballo         195,559         0,07%           422040         AE BS-Hacienda LaPuente USD         Madelyn Arballo         137,08         0,07%           422050         AE BS-West Covina USD         Madelyn Arballo         104,199         0,04%           422070         AE BS-Rowland USD         Madelyn Arballo         221,610         0,08%           422080         AE BS-Rowland USD         Madelyn Arballo         221,610         0,08%           422100         AE BS-Chalfew DSD         Madelyn Arballo         227,036         0,08%           422100         AE BS-Chalfew DSD         Madelyn Arballo         266,555         0,09%           422110         AE BS-Chalfew DSD         Madelyn Arballo         142,240         0,05%           422140         AE BS-Chalfev USD         Madelyn Arballo         70,998         0,02%           422150         AE BS-El Rancho USD         Madelyn Arballo         75,1880         0,26%           422160         AE BS-El Rancho USD         Madelyn Arballo         70,000         0,00%           422170         AE BS-El Rancho USD         Madelyn Arballo         70,000			•		·	
422030         AE BS-Walnut USD         Madelyn Arballo         195,559         0.07%           422040         AE BS-Hacienda LaPuente USD         Madelyn Arballo         213,708         0.15%           422050         AE BS-West Covina USD         Madelyn Arballo         213,708         0.07%           422070         AE BS-Rowland USD         Madelyn Arballo         221,610         0.08%           422080         AE BS-Rowland USD         Madelyn Arballo         227,036         0.08%           422100         AE BS-Baldwin Park USD         Madelyn Arballo         227,036         0.08%           422100         AE BS-Chalmabrou USD         Madelyn Arballo         349,129         0.12%           422110         AE BS-Chafter Oak USD         Madelyn Arballo         142,240         0.05%           422110         AE BS-Chafter Oak USD         Madelyn Arballo         70,998         0.02%           422150         AE BS-Chafter USD         Madelyn Arballo         70,998         0.02%           422150         AE BS-Chafter Oak USD         Madelyn Arballo         70,000         0.00%           422160         AE BS-El Rancho USD         Madelyn Arballo         70,000         0.00%           422150         AE BS-El Rancho USD         Madelyn Arballo			•			
422040         AE BS-Hacienda LaPuente USD         Madelyn Arballo         213,708         0.07%           422050         AE BS-West Covina USD         Madelyn Arballo         104,199         0.07%           422070         AE BS-Bassett USD         Madelyn Arballo         221,610         0.08%           422080         AE BS-Ralwalm USD         Madelyn Arballo         221,610         0.08%           422100         AE BS-Ralwim Park USD         Madelyn Arballo         265,555         0.09%           422100         AE BS-Charler USD         Madelyn Arballo         349,129         0.12%           422140         AE BS-Charler Oak USD         Madelyn Arballo         142,240         0.05%           422140         AE BS-Chaffey USD         Madelyn Arballo         70,998         0.02%           422160         AE BS-Chaffey USD         Madelyn Arballo         751,880         0.26%           422160         AE BS-EI Rancho USD         Madelyn Arballo         751,880         0.26%           422170         AE BS-Fire School of Art and Ent         Madelyn Arballo         7,000         0.00%           422170         AE BS-Fire School of Art and Ent         Madelyn Arballo         790,762         0.27%           4303000         CS The Arts         Madelyn Ar			•			
422505         AE BS-West Covina USD         Madelyn Arballo         213,708         0.07%           422060         AE BS-Bassett USD         Madelyn Arballo         221,610         0.08%           422070         AE BS-Baldwin Park USD         Madelyn Arballo         227,036         0.08%           422100         AE BS-Alhambra USD         Madelyn Arballo         266,555         0.09%           422120         AE BS-Covina USD         Madelyn Arballo         349,129         0.12%           422130         AE BS-Charter Oak USD         Madelyn Arballo         142,240         0.05%           422140         AE BS-Charter Oak USD         Madelyn Arballo         70,998         0.02%           422150         AE BS-Charter USD         Madelyn Arballo         751,880         0.26%           422160         AE BS-Fire School of Art and Ent         Madelyn Arballo         70,000         0.00%           422170         AE BS-The School of Art and Ent         Madelyn Arballo         7,000         0.00%           430300         CS The Arts         Madelyn Arballo         2,363         0.00%           430400         CS Business/Prof Dev/Certificates         Madelyn Arballo         93,550         0.03%           430500         CS Financial Planning         Mad			•			
422060         AE BS-Bassett USD         Madelyn Arballo         104,199         0.04%           422070         AE BS-Rowland USD         Madelyn Arballo         221,610         0.08%           422100         AE BS-Baldwin Park USD         Madelyn Arballo         266,555         0.09%           422100         AE BS-Chaffer USD         Madelyn Arballo         349,129         0.12%           422120         AE BS-Chraffer Oak USD         Madelyn Arballo         142,240         0.05%           422140         AE BS-Chaffey USD         Madelyn Arballo         70,998         0.02%           422140         AE BS-Chaffey USD         Madelyn Arballo         70,998         0.02%           422160         AE BS-El Rancho USD         Madelyn Arballo         70,000         0.00%           422170         AE BS-El Rancho USD         Madelyn Arballo         70,000         0.00%           422170         AE BS-The School of Art and Ent         Madelyn Arballo         70,000         0.00%           422170         AE BS-The School of Art and Ent         Madelyn Arballo         7,000         0.00%           430300         CS The Arts         Madelyn Arballo         2,363         0.00%           430400         CS College for Kids         Madelyn Arballo			•			
422070         AE BS-Rowland USD         Madelyn Arballo         227,036         0.08%           422080         AE BS-Baldwin Park USD         Madelyn Arballo         265,555         0.09%           422100         AE BS-Alhambra USD         Madelyn Arballo         265,555         0.09%           422120         AE BS-Covina USD         Madelyn Arballo         349,129         0.12%           422130         AE BS-Charter Oak USD         Madelyn Arballo         70,998         0.02%           422140         AE BS-Charter Oak USD         Madelyn Arballo         70,998         0.02%           422150         AE BS-Charter Oak USD         Madelyn Arballo         751,880         0.26%           422160         AE BS-El Rancho USD         Madelyn Arballo         751,880         0.26%           422170         AE BS-The School of Art and Ent         Madelyn Arballo         7,000         0.00%           430000         Community Services Administration         Madelyn Arballo         790,762         0.27%           430400         CS The Arts         Madelyn Arballo         790,762         0.27%           430400         CS Business/Prof Dev/Certificates         Madelyn Arballo         47,472         0.02%           430400         CS College for Kids			•			
422080         AE BS-Baldwin Park USD         Madelyn Arballo         227,036         0.08%           422100         AE BS-Alhambra USD         Madelyn Arballo         349,129         0.12%           422120         AE BS-Covina USD         Madelyn Arballo         349,129         0.12%           422130         AE BS-Charter Oak USD         Madelyn Arballo         70,998         0.02%           422140         AE BS-Chaffey USD         Madelyn Arballo         70,998         0.02%           422160         AE BS-Whittler USD         Madelyn Arballo         71,880         0.26%           422160         AE BS-The School of Art and Ent         Madelyn Arballo         7,000         0.00%           430000         Community Services Administration         Madelyn Arballo         79,762         0.27%           430300         CS The Arts         Madelyn Arballo         2,363         0.00%           430400         CS Business/Prof Dev/Certificates         Madelyn Arballo         93,550         0.03%           430400         CS College for Kids         Madelyn Arballo         93,550         0.03%           430400         CS Financial Planning         Madelyn Arballo         1,695         0.00%           431100         CS Foreign Languages         Madelyn A			•			
422100         AE BS-Alhambra USD         Madelyn Arballo         266,555         0.09%           422110         AE BS-Covina USD         Madelyn Arballo         349,129         0.12%           422130         AE BS-Charler Oak USD         Madelyn Arballo         142,240         0.05%           422140         AE BS-Chaffey USD         Madelyn Arballo         70,998         0.02%           422150         AE BS-Whittier USD         Madelyn Arballo         71,880         0.26%           422160         AE BS-Hancho USD         Madelyn Arballo         70,000         0.00%           422170         AE BS-The School of Art and Ent         Madelyn Arballo         7,000         0.00%           430000         Community Services Administration         Madelyn Arballo         790,762         0.27%           430400         CS The Arts         Madelyn Arballo         2,363         0.00%           430400         CS Business/Prof Dev/Certificates         Madelyn Arballo         93,550         0.03%           430400         CS Floreign Languages         Madelyn Arballo         1,695         0.00%           431100         CS Foreign Languages         Madelyn Arballo         1,695         0.00%           431100         CS Hodrorycle Safety         Madelyn Arball			•			
422120         AE BS-Covina USD         Madelyn Arballo         349,129         0.12%           422130         AE BS-Charter Oak USD         Madelyn Arballo         142,240         0.05%           422140         AE BS-Charfey USD         Madelyn Arballo         70,998         0.02%           422160         AE BS-Whittier USD         Madelyn Arballo         10,160         0.00%           422170         AE BS-El Rancho USD         Madelyn Arballo         10,160         0.00%           422170         AE BS-Fle School of Art and Ent         Madelyn Arballo         7,000         0.00%           433000         Community Services Administration         Madelyn Arballo         2,363         0.00%           433000         CS The Arts         Madelyn Arballo         2,363         0.00%           430400         CS Business/Prof Dev/Certificates         Madelyn Arballo         47,472         0.02%           430900         CS College for Kids         Madelyn Arballo         93,550         0.03%           430900         CS Financial Planning         Madelyn Arballo         1,695         0.00%           431100         CS Foreign Languages         Madelyn Arballo         2,962         0.00%           431400         CS Home Economics/Home Arts         Madely			,		,	
422130         AE BS-Charter Oak USD         Madelyn Arballo         142,240         0.05%           422140         AE BS-Chaffey USD         Madelyn Arballo         70,998         0.02%           422150         AE BS-Whitter USD         Madelyn Arballo         151,880         0.26%           422160         AE BS-El Rancho USD         Madelyn Arballo         10,160         0.00%           422170         AE BS-The School of Art and Ent         Madelyn Arballo         7,000         0.00%           430000         Community Services Administration         Madelyn Arballo         790,762         0.27%           430300         CS The Arts         Madelyn Arballo         2,363         0.00%           430400         CS Susiness/Prof Dev/Certificates         Madelyn Arballo         47,472         0.02%           430600         CS College for Kids         Madelyn Arballo         93,550         0.03%           430900         CS Financial Planning         Madelyn Arballo         93,550         0.00%           431100         CS Foreign Languages         Madelyn Arballo         599         0.00%           431100         CS Foreign Languages         Madelyn Arballo         2,962         0.00%           431400         CS Foreign Languages         Madelyn Ar			•			
422140         AE BS-Chaffey USD         Madelyn Arballo         70,998         0.02%           422150         AE BS-Whittier USD         Madelyn Arballo         751,880         0.26%           422170         AE BS-El Rancho USD         Madelyn Arballo         10,160         0.00%           422170         AE BS-The School of Art and Ent         Madelyn Arballo         7,000         0.00%           430000         Community Services Administration         Madelyn Arballo         2,363         0.00%           430300         CS The Arts         Madelyn Arballo         2,363         0.00%           430400         CS Business/Prof Dev/Certificates         Madelyn Arballo         47,472         0.02%           430600         CS College for Kids         Madelyn Arballo         93,550         0.03%           430900         CS Financial Planning         Madelyn Arballo         1,695         0.00%           431100         CS Foreign Languages         Madelyn Arballo         2,962         0.00%           431300         CS Home Economics/Home Arts         Madelyn Arballo         11,300         0.00%           431400         CS Motorcycle Safety         Madelyn Arballo         11,300         0.00%           431500         CS Motorcycle Safety         Made			•			
422150         AE BS-Whittier USD         Madelyn Arballo         751,880         0.26%           422160         AE BS-El Rancho USD         Madelyn Arballo         10,160         0.00%           422170         AE BS-The School of Art and Ent         Madelyn Arballo         7,000         0.00%           430000         Community Services Administration         Madelyn Arballo         790,762         0.27%           430300         CS The Arts         Madelyn Arballo         2,363         0.00%           430400         CS Business/Prof Dev/Certificates         Madelyn Arballo         93,550         0.03%           430600         CS College for Kids         Madelyn Arballo         93,550         0.03%           430800         CS Financial Planning         Madelyn Arballo         1,695         0.00%           431100         CS Foreign Languages         Madelyn Arballo         2,962         0.00%           431400         CS Home Economics/Home Arts         Madelyn Arballo         2,962         0.00%           431400         CS Hodical/Dental Billing         Madelyn Arballo         11,300         0.00%           431400         CS Medical/Dental Billing         Madelyn Arballo         11,64         0.00%           431500         CS Motorcycle Safety			•		,	
422160         AE BS-El Rancho USD         Madelyn Arballo         10,160         0.00%           422170         AE BS-The School of Art and Ent         Madelyn Arballo         7,000         0.00%           430000         Community Services Administration         Madelyn Arballo         2,363         0.00%           430400         CS The Arts         Madelyn Arballo         2,363         0.00%           430600         CS College for Kids         Madelyn Arballo         93,550         0.03%           430900         CS Foreign Languages         Madelyn Arballo         1,695         0.00%           431100         CS Foreign Languages         Madelyn Arballo         2,962         0.00%           431300         CS Home Economics/Home Arts         Madelyn Arballo         2,962         0.00%           431400         CS Medical/Dental Billing         Madelyn Arballo         11,300         0.00%           431800         CS Personal Development         Madelyn Arballo         403,290         0.14%           431800         CS Personal Development         Madelyn Arballo         106,591         0.04%           440100         CS Rec-Barce         Madelyn Arballo         15,325         0.00%           440200         CS Rec-Sports         Madelyn Arballo </td <td></td> <td>•</td> <td>,</td> <td></td> <td>·</td> <td></td>		•	,		·	
422170         AE BS-The School of Art and Ent         Madelyn Arballo         7,000         0.00%           430000         Community Services Administration         Madelyn Arballo         790,762         0.27%           430300         CS The Arts         Madelyn Arballo         2,363         0.00%           430400         CS Business/Prof Dev/Certificates         Madelyn Arballo         47,472         0.02%           430600         CS College for Kids         Madelyn Arballo         93,550         0.03%           430900         CS Financial Planning         Madelyn Arballo         1,695         0.00%           431100         CS Foreign Languages         Madelyn Arballo         2,962         0.00%           431300         CS Home Economics/Home Arts         Madelyn Arballo         2,962         0.00%           431400         CS Medical/Dental Billing         Madelyn Arballo         11,300         0.00%           431800         CS Motorcycle Safety         Madelyn Arballo         403,290         0.14%           431800         CS Personal Development         Madelyn Arballo         11,64         0.00%           432300         CS Rec-Berter         Madelyn Arballo         106,591         0.04%           440100         CS Rec-Martial Arts         <					·	
430000         Community Services Administration         Madelyn Arballo         790,762         0.27%           430300         CS The Arts         Madelyn Arballo         2,363         0.00%           430400         CS Business/Prof Dev/Certificates         Madelyn Arballo         47,472         0.02%           430600         CS College for Kids         Madelyn Arballo         93,550         0.03%           430900         CS Financial Planning         Madelyn Arballo         1,695         0.00%           431100         CS Foreign Languages         Madelyn Arballo         599         0.00%           431300         CS Home Economics/Home Arts         Madelyn Arballo         2,962         0.00%           431400         CS Medical/Dental Billing         Madelyn Arballo         11,300         0.00%           431400         CS Motorcycle Safety         Madelyn Arballo         403,290         0.14%           431800         CS Personal Development         Madelyn Arballo         106,591         0.04%           432300         CS CPR Center         Madelyn Arballo         106,591         0.04%           440100         CS Rec-Barce         Madelyn Arballo         555         0.00%           440200         CS Rec-Sports         Madelyn Arballo					·	
430300         CS The Arts         Madelyn Arballo         2,363         0.00%           430400         CS Business/Prof Dev/Certificates         Madelyn Arballo         47,472         0.02%           430600         CS College for Kids         Madelyn Arballo         93,550         0.03%           430900         CS Financial Planning         Madelyn Arballo         1,695         0.00%           431100         CS Foreign Languages         Madelyn Arballo         599         0.00%           431300         CS Home Economics/Home Arts         Madelyn Arballo         2,962         0.00%           431400         CS Medical/Dental Billing         Madelyn Arballo         11,300         0.00%           431500         CS Motorcycle Safety         Madelyn Arballo         403,290         0.14%           431800         CS Personal Development         Madelyn Arballo         106,591         0.04%           432300         CS CPR Center         Madelyn Arballo         106,591         0.04%           440100         CS Rec-Dance         Madelyn Arballo         565         0.00%           440300         CS Rec-Martial Arts         Madelyn Arballo         5,325         0.00%           440400         CS Rec-Syorts         Madelyn Arballo         11,214<			•			
430400         CS Business/Prof Dev/Certificates         Madelyn Arballo         47,472         0.02%           430600         CS College for Kids         Madelyn Arballo         93,550         0.03%           430900         CS Financial Planning         Madelyn Arballo         1,695         0.00%           431100         CS Foreign Languages         Madelyn Arballo         2,962         0.00%           431300         CS Home Economics/Home Arts         Madelyn Arballo         2,962         0.00%           431400         CS Medical/Dental Billing         Madelyn Arballo         11,300         0.00%           431500         CS Motorcycle Safety         Madelyn Arballo         403,290         0.14%           431800         CS Personal Development         Madelyn Arballo         1,164         0.00%           432300         CS Personal Development         Madelyn Arballo         106,591         0.04%           440200         CS Rec-Bance         Madelyn Arballo         565         0.00%           440200         CS Rec-Sports         Madelyn Arballo         5,325         0.00%           440400         CS Rec-Swim         Madelyn Arballo         11,214         0.00%           450200         CS Rec-Wellness Center         Madelyn Arballo		•	•		·	
430600         CS College for Kids         Madelyn Arballo         93,550         0.03%           430900         CS Financial Planning         Madelyn Arballo         1,695         0.00%           431100         CS Foreign Languages         Madelyn Arballo         599         0.00%           431300         CS Home Economics/Home Arts         Madelyn Arballo         2,962         0.00%           431400         CS Home Economics/Home Arts         Madelyn Arballo         11,300         0.00%           431400         CS Home Economics/Home Arts         Madelyn Arballo         11,300         0.00%           431500         CS Motorcycle Safety         Madelyn Arballo         403,290         0.14%           431800         CS Personal Development         Madelyn Arballo         1,164         0.00%           432300         CS CPR Center         Madelyn Arballo         106,591         0.04%           440100         CS Rec-Dance         Madelyn Arballo         565         0.00%           440300         CS Rec-Sports         Madelyn Arballo         5,325         0.00%           440400         CS Rec-Swim         Madelyn Arballo         11,214         0.00%           450200         CS Rec-Wellness Center         Madelyn Arballo         12,134 <td></td> <td></td> <td></td> <td></td> <td></td> <td></td>						
430900         CS Financial Planning         Madelyn Arballo         1,695         0.00%           431100         CS Foreign Languages         Madelyn Arballo         599         0.00%           431300         CS Home Economics/Home Arts         Madelyn Arballo         2,962         0.00%           431400         CS Medical/Dental Billing         Madelyn Arballo         11,300         0.00%           431500         CS Motorcycle Safety         Madelyn Arballo         403,290         0.14%           431800         CS Personal Development         Madelyn Arballo         1,164         0.00%           431800         CS Personal Development         Madelyn Arballo         106,591         0.04%           432300         CS CPR Center         Madelyn Arballo         106,591         0.04%           440100         CS Rec-Dance         Madelyn Arballo         565         0.00%           440200         CS Rec-Martial Arts         Madelyn Arballo         5,325         0.00%           440300         CS Rec-Sports         Madelyn Arballo         5,325         0.00%           440400         CS Rec-Swim         Madelyn Arballo         11,214         0.00%           450200         CS Rec-Wellness Center         Madelyn Arballo         1,000			•		· ·	
431100         CS Foreign Languages         Madelyn Arballo         599         0.00%           431300         CS Home Economics/Home Arts         Madelyn Arballo         2,962         0.00%           431400         CS Medical/Dental Billing         Madelyn Arballo         11,300         0.00%           431500         CS Motorcycle Safety         Madelyn Arballo         403,290         0.14%           431800         CS Personal Development         Madelyn Arballo         1,164         0.00%           432300         CS CPR Center         Madelyn Arballo         106,591         0.04%           440100         CS Rec-Dance         Madelyn Arballo         565         0.00%           440200         CS Rec-Martial Arts         Madelyn Arballo         599         0.00%           440300         CS Rec-Sports         Madelyn Arballo         5,325         0.00%           440400         CS Rec-Swim         Madelyn Arballo         11,214         0.00%           440600         CS Rec-Wellness Center         Madelyn Arballo         12,134         0.00%           450200         CS Tours-Wildlife Sanctuary         Madelyn Arballo         1,000         0.00%           460000         CS Mt SAC Children Choir         Paulo Madrigal         304,565			•			
431300         CS Home Economics/Home Arts         Madelyn Arballo         2,962         0.00%           431400         CS Medical/Dental Billing         Madelyn Arballo         11,300         0.00%           431500         CS Motorcycle Safety         Madelyn Arballo         403,290         0.14%           431800         CS Personal Development         Madelyn Arballo         1,164         0.00%           432300         CS CPR Center         Madelyn Arballo         106,591         0.04%           440100         CS Rec-Dance         Madelyn Arballo         565         0.00%           440200         CS Rec-Martial Arts         Madelyn Arballo         599         0.00%           440300         CS Rec-Sports         Madelyn Arballo         5,325         0.00%           440400         CS Rec-Swim         Madelyn Arballo         11,214         0.00%           440600         CS Rec-Wellness Center         Madelyn Arballo         12,134         0.00%           450200         CS Tours-Wildlife Sanctuary         Madelyn Arballo         1,000         0.00%           460000         CS Mt SAC Children Choir         Paulo Madrigal         31,447         0.01%           470800         CT T Easting Services         Paulo Madrigal         1,205 <td></td> <td></td> <td>•</td> <td></td> <td>· ·</td> <td></td>			•		· ·	
431400       CS Medical/Dental Billing       Madelyn Arballo       11,300       0.00%         431500       CS Motorcycle Safety       Madelyn Arballo       403,290       0.14%         431800       CS Personal Development       Madelyn Arballo       1,164       0.00%         432300       CS CPR Center       Madelyn Arballo       106,591       0.04%         440100       CS Rec-Dance       Madelyn Arballo       565       0.00%         440200       CS Rec-Borts       Madelyn Arballo       599       0.00%         440300       CS Rec-Sports       Madelyn Arballo       5,325       0.00%         440400       CS Rec-Swim       Madelyn Arballo       11,214       0.00%         440600       CS Rec-Wellness Center       Madelyn Arballo       12,134       0.00%         450200       CS Tours-Wildlife Sanctuary       Madelyn Arballo       1,000       0.00%         450200       CS Mt SAC Children Choir       Paulo Madrigal       31,447       0.01%         470000       CT Testing Services       Paulo Madrigal       304,565       0.10%         470800       CT CA Early Childhood Mentor       Paulo Madrigal       715,372       0.24%         481325       CAEP Consortium       Madelyn Arballo <td></td> <td></td> <td>•</td> <td></td> <td></td> <td></td>			•			
431500       CS Motorcycle Safety       Madelyn Arballo       403,290       0.14%         431800       CS Personal Development       Madelyn Arballo       1,164       0.00%         432300       CS CPR Center       Madelyn Arballo       106,591       0.04%         440100       CS Rec-Dance       Madelyn Arballo       565       0.00%         440200       CS Rec-Martial Arts       Madelyn Arballo       599       0.00%         440300       CS Rec-Sports       Madelyn Arballo       5,325       0.00%         440400       CS Rec-Swim       Madelyn Arballo       11,214       0.00%         440600       CS Rec-Wellness Center       Madelyn Arballo       12,134       0.00%         450200       CS Tours-Wildlife Sanctuary       Madelyn Arballo       1,000       0.00%         450200       CS Mt SAC Children Choir       Paulo Madrigal       31,447       0.01%         470000       CT Testing Services       Paulo Madrigal       304,565       0.10%         470800       CT CA Early Childhood Mentor       Paulo Madrigal       1,205       0.00%         470300       CT Other Corporate Contracts       Paulo Madrigal       715,372       0.24%         481325       CAEP Consortium       Madelyn Ar						
431800       CS Personal Development       Madelyn Arballo       1,164       0.00%         432300       CS CPR Center       Madelyn Arballo       106,591       0.04%         440100       CS Rec-Dance       Madelyn Arballo       565       0.00%         440200       CS Rec-Martial Arts       Madelyn Arballo       599       0.00%         440300       CS Rec-Sports       Madelyn Arballo       5,325       0.00%         440400       CS Rec-Swim       Madelyn Arballo       11,214       0.00%         440600       CS Rec-Wellness Center       Madelyn Arballo       12,134       0.00%         450200       CS Tours-Wildlife Sanctuary       Madelyn Arballo       1,000       0.00%         460000       CS Mt SAC Children Choir       Paulo Madrigal       31,447       0.01%         470000       CT Testing Services       Paulo Madrigal       304,565       0.10%         470800       CT CA Early Childhood Mentor       Paulo Madrigal       1,205       0.00%         470300       CT Other Corporate Contracts       Paulo Madrigal       715,372       0.24%         481325       CAEP Consortium       Madelyn Arballo       5,181       0.00%         481360       Non-Cred College & Career Readiness       <		· · · · · · · · · · · · · · · · · · ·				
432300       CS CPR Center       Madelyn Arballo       106,591       0.04%         440100       CS Rec-Dance       Madelyn Arballo       565       0.00%         440200       CS Rec-Martial Arts       Madelyn Arballo       599       0.00%         440300       CS Rec-Sports       Madelyn Arballo       5,325       0.00%         440400       CS Rec-Swim       Madelyn Arballo       11,214       0.00%         440600       CS Rec-Wellness Center       Madelyn Arballo       12,134       0.00%         450200       CS Tours-Wildlife Sanctuary       Madelyn Arballo       1,000       0.00%         460000       CS Mt SAC Children Choir       Paulo Madrigal       31,447       0.01%         470000       CT Testing Services       Paulo Madrigal       304,565       0.10%         470300       CT CA Early Childhood Mentor       Paulo Madrigal       1,205       0.00%         470300       CT Other Corporate Contracts       Paulo Madrigal       715,372       0.24%         481325       CAEP Consortium       Madelyn Arballo       2,000       0.00%         481350       TAP - Contract Education       Madelyn Arballo       5,181       0.00%         481360       Non-Cred College & Career Readiness		· · · · · · · · · · · · · · · · · · ·				
440100       CS Rec-Dance       Madelyn Arballo       565       0.00%         440200       CS Rec-Martial Arts       Madelyn Arballo       599       0.00%         440300       CS Rec-Sports       Madelyn Arballo       5,325       0.00%         440400       CS Rec-Swim       Madelyn Arballo       11,214       0.00%         440600       CS Rec-Wellness Center       Madelyn Arballo       12,134       0.00%         450200       CS Tours-Wildlife Sanctuary       Madelyn Arballo       1,000       0.00%         460000       CS Mt SAC Children Choir       Paulo Madrigal       31,447       0.01%         470000       CT Testing Services       Paulo Madrigal       304,565       0.10%         470300       CT CA Early Childhood Mentor       Paulo Madrigal       1,205       0.00%         470300       CT Other Corporate Contracts       Paulo Madrigal       715,372       0.24%         481325       CAEP Consortium       Madelyn Arballo       2,000       0.00%         481350       TAP - Contract Education       Madelyn Arballo       5,181       0.00%         481360       Non-Cred College & Career Readiness       Madelyn Arballo       2,000       0.00%		•	•		· ·	
440200       CS Rec-Martial Arts       Madelyn Arballo       599       0.00%         440300       CS Rec-Sports       Madelyn Arballo       5,325       0.00%         440400       CS Rec-Swim       Madelyn Arballo       11,214       0.00%         440600       CS Rec-Wellness Center       Madelyn Arballo       12,134       0.00%         450200       CS Tours-Wildlife Sanctuary       Madelyn Arballo       1,000       0.00%         460000       CS Mt SAC Children Choir       Paulo Madrigal       31,447       0.01%         470000       CT Testing Services       Paulo Madrigal       304,565       0.10%         470800       CT CA Early Childhood Mentor       Paulo Madrigal       1,205       0.00%         470300       CT Other Corporate Contracts       Paulo Madrigal       715,372       0.24%         481325       CAEP Consortium       Madelyn Arballo       2,000       0.00%         481350       TAP - Contract Education       Madelyn Arballo       5,181       0.00%         481360       Non-Cred College & Career Readiness       Madelyn Arballo       2,000       0.00%			•		·	
440300       CS Rec-Sports       Madelyn Arballo       5,325       0.00%         440400       CS Rec-Swim       Madelyn Arballo       11,214       0.00%         440600       CS Rec-Wellness Center       Madelyn Arballo       12,134       0.00%         450200       CS Tours-Wildlife Sanctuary       Madelyn Arballo       1,000       0.00%         460000       CS Mt SAC Children Choir       Paulo Madrigal       31,447       0.01%         470000       CT Testing Services       Paulo Madrigal       304,565       0.10%         470800       CT CA Early Childhood Mentor       Paulo Madrigal       1,205       0.00%         470300       CT Other Corporate Contracts       Paulo Madrigal       715,372       0.24%         481325       CAEP Consortium       Madelyn Arballo       2,000       0.00%         481350       TAP - Contract Education       Madelyn Arballo       5,181       0.00%         481360       Non-Cred College & Career Readiness       Madelyn Arballo       2,000       0.00%			•			
440400       CS Rec-Swim       Madelyn Arballo       11,214       0.00%         440600       CS Rec-Wellness Center       Madelyn Arballo       12,134       0.00%         450200       CS Tours-Wildlife Sanctuary       Madelyn Arballo       1,000       0.00%         460000       CS Mt SAC Children Choir       Paulo Madrigal       31,447       0.01%         470000       CT Testing Services       Paulo Madrigal       304,565       0.10%         470800       CT CA Early Childhood Mentor       Paulo Madrigal       1,205       0.00%         470300       CT Other Corporate Contracts       Paulo Madrigal       715,372       0.24%         481325       CAEP Consortium       Madelyn Arballo       2,000       0.00%         481350       TAP - Contract Education       Madelyn Arballo       5,181       0.00%         481360       Non-Cred College & Career Readiness       Madelyn Arballo       2,000       0.00%			•			
440600       CS Rec-Wellness Center       Madelyn Arballo       12,134       0.00%         450200       CS Tours-Wildlife Sanctuary       Madelyn Arballo       1,000       0.00%         460000       CS Mt SAC Children Choir       Paulo Madrigal       31,447       0.01%         470000       CT Testing Services       Paulo Madrigal       304,565       0.10%         470800       CT CA Early Childhood Mentor       Paulo Madrigal       1,205       0.00%         470300       CT Other Corporate Contracts       Paulo Madrigal       715,372       0.24%         481325       CAEP Consortium       Madelyn Arballo       2,000       0.00%         481350       TAP - Contract Education       Madelyn Arballo       5,181       0.00%         481360       Non-Cred College & Career Readiness       Madelyn Arballo       2,000       0.00%		•	•			
450200       CS Tours-Wildlife Sanctuary       Madelyn Arballo       1,000       0.00%         460000       CS Mt SAC Children Choir       Paulo Madrigal       31,447       0.01%         470000       CT Testing Services       Paulo Madrigal       304,565       0.10%         470800       CT CA Early Childhood Mentor       Paulo Madrigal       1,205       0.00%         470300       CT Other Corporate Contracts       Paulo Madrigal       715,372       0.24%         481325       CAEP Consortium       Madelyn Arballo       2,000       0.00%         481350       TAP - Contract Education       Madelyn Arballo       5,181       0.00%         481360       Non-Cred College & Career Readiness       Madelyn Arballo       2,000       0.00%			•		·	
460000       CS Mt SAC Children Choir       Paulo Madrigal       31,447       0.01%         470000       CT Testing Services       Paulo Madrigal       304,565       0.10%         470800       CT CA Early Childhood Mentor       Paulo Madrigal       1,205       0.00%         470300       CT Other Corporate Contracts       Paulo Madrigal       715,372       0.24%         481325       CAEP Consortium       Madelyn Arballo       2,000       0.00%         481350       TAP - Contract Education       Madelyn Arballo       5,181       0.00%         481360       Non-Cred College & Career Readiness       Madelyn Arballo       2,000       0.00%			•		,	
470000       CT Testing Services       Paulo Madrigal       304,565       0.10%         470800       CT CA Early Childhood Mentor       Paulo Madrigal       1,205       0.00%         470300       CT Other Corporate Contracts       Paulo Madrigal       715,372       0.24%         481325       CAEP Consortium       Madelyn Arballo       2,000       0.00%         481350       TAP - Contract Education       Madelyn Arballo       5,181       0.00%         481360       Non-Cred College & Career Readiness       Madelyn Arballo       2,000       0.00%			•			
470800         CT CA Early Childhood Mentor         Paulo Madrigal         1,205         0.00%           470300         CT Other Corporate Contracts         Paulo Madrigal         715,372         0.24%           481325         CAEP Consortium         Madelyn Arballo         2,000         0.00%           481350         TAP - Contract Education         Madelyn Arballo         5,181         0.00%           481360         Non-Cred College & Career Readiness         Madelyn Arballo         2,000         0.00%			S .		·	
470300       CT Other Corporate Contracts       Paulo Madrigal       715,372       0.24%         481325       CAEP Consortium       Madelyn Arballo       2,000       0.00%         481350       TAP - Contract Education       Madelyn Arballo       5,181       0.00%         481360       Non-Cred College & Career Readiness       Madelyn Arballo       2,000       0.00%		S .	S .			
481325       CAEP Consortium       Madelyn Arballo       2,000       0.00%         481350       TAP - Contract Education       Madelyn Arballo       5,181       0.00%         481360       Non-Cred College & Career Readiness       Madelyn Arballo       2,000       0.00%		· · · · · · · · · · · · · · · · · · ·				
481350       TAP - Contract Education       Madelyn Arballo       5,181       0.00%         481360       Non-Cred College & Career Readiness       Madelyn Arballo       2,000       0.00%		•			· ·	
481360         Non-Cred College & Career Readiness         Madelyn Arballo         2,000         0.00%						
			•			
SUB-TOTAL INSTRUCTION \$ 102,905,969 35,15%	.0.000		SUB-TOTAL INSTRUCTION	\$	102,905,969	35.15%

ORG NUM	REP	BUDGET MANAGER		ADOPTED BUDGET 2021-22	% OF TOTAL BUDGET
ORO NOW	BLK	BODGET MANAGER		2021-22	<u> </u>
STUDENT	SERVICES				
500000	Vice President Student Services	Audrey Yamagata-Noji	\$	1,069,890	0.37%
500015	Reconnect and Engage	Audrey Yamagata-Noji	Ψ	2,000	0.00%
500400	AANAPISI	Aida Cuenza		200,157	0.07%
500450	California College Promise	Tannia Robles		2,840	0.00%
501000	Career Center	Francisco Dorame		168,380	0.06%
501500	Transfer Center	Francisco Dorame		176,131	0.06%
502000	Admissions and Records	George Bradshaw		2,523,596	0.86%
502100	International Student Program	Christopher Dickson		4,008,750	1.37%
502200	CA eTranscript	George Bradshaw		17,907	0.01%
503000	Assessment and Matriculation	George Bradshaw		523,205	0.18%
504000	Financial Aid	Manuel Cerda		1,924,681	0.66%
504100	Veteran's Services	Manuel Cerda		130,501	0.04%
504120	Scholarship Ceremony	Manuel Cerda		25,000	0.01%
504150	Foster Youth/REACH Program	Jeze Lopez		57,836	0.02%
504200	BFAP	Manuel Cerda		2,000	0.00%
510000	Counseling and Guidance	Francisco Dorame		4,823,613	1.65%
510010	Equity Center SEAP	Eric Lara		34,174	0.01%
510100	Special Programs	Francisco Dorame		2,967	0.00%
512000	High School Outreach	Tannia Robles		455,110	0.16%
513000	Bridge Program	Francisco Dorame		482,726	0.16%
513200	Dream Program	Dario Fernandez		22,000	0.01%
513400	Aspire Program	Francisco Dorame		3,740	0.00%
514000	Upward Bound	Victor Rojas		201,696	0.07%
514900	TRIO High School Activities Prgrm	Victor Rojas		12,037	0.00%
520000	Student Services Division	Koji Uesugi		384,935	0.13%
521000	Student Life	Andrea Sims		823,834	0.28%
521100	Lead Program, Student Life	Andrea Sims		500	0.00%
522000	DSPS	Malia Flood		1,316,462	0.45%
522010	Disabled Student Services Program	Malia Flood		1,733	0.00%
522100	DSPS-DHH Services	Malia Flood		812,220	0.28%
522150	DSPS-DHH/Vision Access Fund	Malia Flood		12,500	0.00%
522200	DSPS-Tram Service	Malia Flood		6,280	0.00%
523000	EOPS	Julieta Marquez		683,655	0.23%
523100	CARE	Julieta Marquez		123,264	0.04%
523400	CalWORKS	LaTesha Hagler		2,200	0.00%
534000	Health Services	Marguerite Whitford		179,506	0.06%
		SUB-TOTAL STUDENT SERVICES	\$	21,218,026	7.25%
	2.4 TU / 2.5 DV / 2.5 C				
	RATIVE SERVICES	Mauria Dadriana	•	F70.050	0.000/
600000	VP Administrative Services	Morris Rodrigue	\$	572,350	0.20%
610000	Fiscal Services	Douglas Jenson		2,416,854	0.83%
611000	Budget/Categorical Programs/Audit	Douglas Jenson		1,574,180	0.54%
612000	Accounting/Accounts Payable	Douglas Jenson		1,009,281	0.34%
613000 614000	Payroll Cashier's Office	Douglas Jenson		969,910	0.33%
		Douglas Jenson		223,671	0.08%
620000	Design and Construction	Gary Nellesen		1,359,499	0.46%
620010	Fountain Maintenance	Gary Nellesen		4,607	0.00%
620020	Habitat Mitigation Monitoring	Gary Nellesen		16,400 807 600	0.01%
620110	Energy Services Maintenance and Operations	Gary Nellesen		807,600	0.28%
620200	•	Gary Nellesen		107,010	0.04%
621000 621100	Maintenance Maintenance-Carpentry	Gary Nellesen Gary Nellesen		1,172,329 147,691	0.40% 0.05%
021100	waintenance-Carpentry	Gary Nellesell		147,091	0.03%

ORG NUM	BER	BUDGET MANAGER		ADOPTED BUDGET 2021-22	% OF TOTAL BUDGET
			_		
621200	Maintenance-HVAC	Gary Nellesen	\$	418,989	0.14%
621300	Maintenance-Locksmith	Gary Nellesen		156,369	0.05%
621400	Maintenance-Painting	Gary Nellesen		161,172	0.06%
621500	Maintenance-Plumbing	Gary Nellesen		295,491	0.10%
621600	Maintenance-Skilled Craft	Gary Nellesen		339,358	0.12%
621800	Maintenance-Electrical	Gary Nellesen		279,837	0.10%
622000	Grounds	Gary Nellesen		2,022,874	0.69%
622200	Grounds-Irrigation	Gary Nellesen		347,968	0.12%
623000	Transportation	Gary Nellesen		836,107	0.29%
624000	Warehouse	Gary Nellesen		402,155	0.14%
625000	Custodial	Gary Nellesen		6,002,350	2.05%
630000	Public Safety	Michael Williams		755,423	0.26%
631000	Parking Services	Michael Williams		807,882	0.28%
640000	Purchasing	Douglas Jenson		856,296	0.29%
641000	Mail Services	Douglas Jenson		351,459	0.12%
642000	Switchboard	Anthony Moore		5,000	0.00%
650000	Safety and Risk Management	Duetta Langevin		482,535	0.16%
650150	Env Safety/Emergency Services	Sayeed Wadud		165,498	0.06%
650200	Rideshare Program	Duetta Langevin		42,219	0.01%
650500	Employee Health and Wellness	Duetta Langevin		259,763	0.09%
660000	Office of Information Technology	Anthony Moore		473,347	0.16%
661000	Information Technology	Anthony Moore		9,653,001	3.30%
662000	Academic Technology	Anthony Moore		2,630,496	0.90%
663000	Printing Services	Douglas Jenson		887,266	0.30%
664000	Enterprise Application Systems	Anthony Moore		1,529,437	0.52%
665000	Information Tech-Institutional	Anthony Moore		294,570	0.10%
670000	Event Services	Kevin Owen		728,071	0.25%
671000	Performing Arts Operations	Kevin Owen		1,131,572	0.39%
672000	Broadcast Services	Kevin Owen		724,956	0.25%
672500	Audio Visual Services	Kevin Owen		738,718	0.25%
674000	Campus Facility Rentals	Kevin Owen		536,555	0.18%
675000	Box Office	Kevin Owen		72,584	0.02%
675950	Box Office-Concessions	Kevin Owen		6,213	0.00%
676000	Video Production	Kevin Owen		217,569	0.07%
		SUB-TOTAL ADMINISTRATIVE SERVICES	\$	44,994,482	15.37%
INSTITUTI	ONAL				
900000	President-Institutional	William Scroggins	\$	220,668	0.08%
900100	Memberships	William Scroggins	,	357,071	0.12%
900200	Stars of Excellence	Kelly Fowler		217,450	0.07%
900205	Special Activities and Events	William Scroggins		60,000	0.02%
900210	Institutional Advance Foundation	William Scroggins		86,100	0.03%
900215		Kelly Fowler		82,238	0.03%
900220	Confer/Travel President's Office	William Scroggins		20,000	0.01%
900240	Conf/Supv Staff Development	William Scroggins		15,000	0.01%
900242	Management-Staff Development	William Scroggins		689,541	0.24%
900300	Human Resources-Institutional	Ibrahim Ali		192,863	0.07%
900310	Recruitment	Ibrahim Ali		74,000	0.03%
900320	Employment	Ibrahim Ali		27,500	0.01%
900331	Great Classified Retreat	Ibrahim Ali		121,506	0.04%
900350	CSEA-Unit A Staff Development	Ibrahim Ali		14,000	0.00%
900360	CSEA-Unit B Staff Development	Ibrahim Ali		9,000	0.00%
900610	Instruction-Institutional	Kelly Fowler		31,741,879	10.84%
900620	Classified Senate	William Scroggins		5,411	0.00%
000020	J.EJSIIIOG GOIIGIG	Timani Cologgino		0,711	0.0070

				ADOPTED BUDGET	% OF TOTAL
ORG NUM	BER	BUDGET MANAGER		2021-22	BUDGET
000000	A dia -4:	Kally Faudan	Φ.	27.000	0.040/
900630	Accreditation	Kelly Fowler	\$	37,200	0.01%
900640	Instructional Equipment	Kelly Fowler		1,621,370	0.55%
900660	Academic Senate	Kelly Fowler		33,430	0.01%
900670	Faculty Association	Kelly Fowler		480,215	0.16%
900700	Student Services-Institutional	Audrey Yamagata-Noji		60,000	0.02%
900710	Commencement-Admissions and Records	George Bradshaw		15,059	0.01%
900720	Behavior & Wellness Team	Malia Flood		8,904	0.00%
900800	Admin Services-Institutional	Morris Rodrigue		383,869	0.13%
900810	Cashier's Office Bank Card Fees	Douglas Jenson		432,756	0.15%
900820	Commencement-Event Services	Kevin Owen		81,584	0.03%
900830	Computer Replacement Program	Anthony Moore		250,000	0.09%
900840	Medi-Cal Admin Activities Program	Rosa Royce		50,666	0.02%
900850	Fiscal Services-Institutional	Douglas Jenson		371,441	0.13%
900855	Reasonable ADA/Ergonomics	Duetta Langevin		307,498	0.11%
900860	Photo ID	Douglas Jenson		22,978	0.01%
901000	Financial Aid Accounting	Rosa Royce		10,000	0.00%
902000	FSEOG	Rosa Royce		323,878	0.11%
902500	Federal Work Study	Rosa Royce		294,163	0.10%
903510	CARES Act Emergency Grant	Morris Rodrigue		1,962,216	0.67%
960000	Employer Paid Benefits	Rosa Royce		8,355,332	2.85%
960100	Retiree Benefit Premiums	Rosa Royce		2,006,442	0.69%
960120	Retiree Benefits-Dist Contribution	Rosa Royce		3,500,000	1.20%
960200	Utilities	Rosa Royce		3,327,497	1.14%
960300	Property/Liability Insurance	Duetta Langevin		1,886,627	0.64%
960310	Insurance Deductible Losses	Duetta Langevin		500,976	0.17%
960400	Warehouse-Stores	Bill Asher		465,050	0.16%
990000	Fund Balances	Rosa Royce		40,669,275	13.89%
999920	Vacant Positions	Rosa Royce		5,947,237	2.03%
999990	Placeholder	Rosa Royce		8,392,013	2.87%
		SUB-TOTAL INSTITUTIONAL	\$	115,731,903	39.54%
		TOTAL GENERAL FUND	\$	292,721,825	100.00%

# MT. SAN ANTONIO COLLEGE 11 - UNRESTRICTED GENERAL FUND, 13 - UNRESTR GEN FUND REVENUE GENERATED REVENUES

ACCOUNT DESCRIPTION	ADOPTED BUDGET 2020-21	 ACTUAL INCOME 2020-21	ADOPTED BUDGET 2021-22
CURRENT ASSETS	\$ 83,200,749	\$ 83,200,749	\$ 87,839,805
CURRECT LIABILITIES	21,240,533	21,240,533	22,659,138
TOTAL NET BEGINNING BALANCE	\$ 61,960,216	\$ 61,960,216	\$ 65,180,667
CLASSIFICATION OF REVENUES			
8100 - FEDERAL REVENUES	\$ 100,000	\$ 151,955	\$ 140,000
8600 - STATE REVENUES	137,650,907	145,718,120	147,551,387
8800 - LOCAL REVENUES	74,438,832	79,300,362	79,438,208
TOTAL REVENUES	\$ 212,189,739	\$ 225,170,437	\$ 227,129,595
8900 - OTHER FINANCING SOURCES	\$ 277,476	3,348,878	\$ 411,563
TOTAL OTHER FINANCING SOURCES	\$ 277,476	\$ 3,348,878	\$ 411,563
TOTAL REVENUES & OTHER FINANCING SOURCES	\$ 212,467,215	\$ 228,519,315	\$ 227,541,158
TOTAL REVENUES, OTHER FINANCING SOURCES, & NET BEGINNING BALANCE	\$ 274,427,431	\$ 290,479,531	\$ 292,721,825

MT. SAN ANTONIO COLLEGE 11 - UNRESTRICTED GENERAL FUND, 13 - UNRESTR GEN FUND REVENUE GENERATED EXPENDITURES

DESCRIPTION OF EXPENDITURE	ADOPTED BUDGET 2020-21	ACTUAL EXPENDITURES 2020-21	ADOPTED BUDGET 2021-22	IFFERENCE BETWEEN URR-PREV)
1000 - ACADEMIC SALARIES	\$ 97,416,553	\$ 96,256,624	\$ 99,049,577	\$ 1,633,024
2000 - CLASSIFIED-OTH NON ACAD SALARIES	54,356,401	47,609,924	52,554,536	(1,801,865)
3000 - EMPLOYEE BENEFITS	46,132,044	60,274,323	55,450,442	9,318,398
4000 - SUPPLIES AND MATERIALS	3,157,297	2,051,475	2,960,563	(196,734)
5000 - OTHER OPERATING EXPENSES AND SRVS	21,114,556	17,218,255	27,198,519	6,083,963
6000 - CAPITAL OUTLAY	2,830,403	1,506,287	3,264,610	434,207
7000 - OTHER OUTGO	2,078,960	381,976	851,941	(1,227,019)
1000 - 7000 TOTAL EXPENDITURES	\$ 227,086,214	\$ 225,298,864	\$ 241,330,188	\$ 14,243,974
FUND BALANCE				
794001 - Assigned Fund Bal-Revenue Generated	\$ 6,081,021	\$ 12,228,058	\$ 10,722,362	\$ 4,641,341
794007 - Assigned Fund Bal-New Resources	-	1,942,588	-	-
794009 - Assigned Fund Bal-Carryover	-	2,986,322	-	-
794010 - Assigned Fund Bal 2021-22 One-Time	-	7,354,424	-	-
795001 - Unassigned Fd Bal-10% Board Policy	22,708,621	22,529,886	24,133,019	1,424,398
795002 - Unassigned Fund Balance	18,551,575	18,139,389	16,536,256	(2,015,319)
7900 TOTAL FUND BALANCE	\$ 47,341,217	\$ 65,180,667	\$ 51,391,637	\$ 4,050,420
TOTAL EXPENDITURES PLUS FUND BALANCE	\$ 274,427,431	\$ 290,479,531	\$ 292,721,825	\$ 18,294,394

#### MT. SAN ANTONIO COLLEGE 11 - UNRESTRICTED GENERAL FUND REVENUES

	ACCOUNT DESCRIPTION	į	ADOPTED BUDGET 2020-21	ACTUAL INCOME 2020-21	ı	ADOPTED BUDGET 2021-22
CURRENT ASSETS						
11000-000000-9110-000000 11000-000000-9130-000000 11000-000000-9200-000000 11000-000000-9220-000000 11000-000000-9310-000000 11000-000000-9330-000000	Cash and Cash Equivalent Revolving Cash Fund Accounts Receivable Accounts Receivable-Student Fees Due From Other Funds Prepaid Expenditures	\$	61,722,540 100,000 11,131,217 687,012 324,564 1,962	\$ 61,722,540 100,000 11,131,217 687,012 324,564 1,962	\$	28,596,126 100,000 40,565,150 163,476 6,072,797
TOTAL CURRENT ASSETS		\$	73,967,295	\$ 73,967,295	\$	75,497,549
CURRENT LIABILITIES						
11000-000000-9500-000000 11000-000000-9552-000000 11000-000000-9542-000000 11000-000000-9546-000000 11000-000000-9650-000000 11000-000000-9651-000000	Accounts Payable Use Tax Payable Accrued Vacation Liability Accrued Load Banking Liability Deferred Revenue Deferred Revenue-Student Fees	\$	7,859,871 18,257 4,533,500 5,628,984 1,646,090 1,502,210	\$ 7,859,871 18,257 4,533,500 5,628,984 1,646,090 1,502,210	\$	9,710,266 28,436 4,421,250 6,379,071 367,404 1,638,513
TOTAL CURRENT LIABILITIE	S	\$	21,188,912	\$ 21,188,912	\$	22,544,940
TOTAL NET BEGINNING BAL	ANCE	\$	52,778,383	\$ 52,778,383	\$	52,952,609
	CLASSIFICATION OF REVENUES					
8100 - FEDERAL REVENUES						
11000-820901-815000-000000 11749-901500-815000-732000 11750-901500-815000-732000 11751-901500-815000-732000 11751-902000-815001-732000	Student Financial Aid Administrative Allowance-SFA 18/19 Administrative Allowance-SFA 19/20 Administrative Allowance-SFA 10/11 Administrative Allowance-SFA 10/11	\$	100,000	\$ 105 7,745 48,415 86,394	\$	140,000 - - - -
TOTAL 8100 - FEDERAL REV	ENUES	\$	100,000	\$ 142,659	\$	140,000
8600 - STATE REVENUES						
11000-800100-861100-000000 11000-800200-861100-000000 11000-810000-861100-000000 11900-811000-861101-000000 11000-820000-861902-000000 11000-820000-861903-000000 11000-820200-861904-000000	Administrative Allow 2% Enrollment BOG Fee Waiver Administration Apportionment Revenue-Current Yr Apportionment Revenue-Prior Yr PT Faculty Office Hrs-Current Yr PT Faculty Health Ins-Current Yr	\$	177,773 368,515 91,993,813 - 374,961 - 11,935	\$ 190,125 368,515 73,110,269 8,623,335 344,246 93,740 17,973	\$	190,125 334,229 92,211,096 - 344,246 - 17,973
11000-820300-861905-000000 11000-800220-861906-000000 11000-820901-861911-732000 11000-810000-863000-000000 11900-811000-863001-000000 11000-810000-867200-000000 11000-810000-867900-000000	PT Faculty Health Ins-Prior Yr Full-time Faculty Hiring Student Financial Aid-Return to Title IV Education Protection Account Education Protection Account Prior Yr Homeowners' Prop Tax Relief Other State Tax Subventions		1,453,372 10,000 36,441,888 - 107,088 16	1,453,372 24,906 53,034,296 (7,589,794) 103,430 15		3,981,669 24,906 42,973,985 - 103,430 15

#### MT. SAN ANTONIO COLLEGE 11 - UNRESTRICTED GENERAL FUND REVENUES

	ACCOUNT DESCRIPTION		ADOPTED BUDGET 2020-21		ACTUAL INCOME 2020-21		ADOPTED BUDGET 2021-22
8600 - STATE REVENUES (conf	tinued)						
11800-820600-868501-000000 11800-820600-868502-000000	State Lottery Current Yr State Lottery Prior Yr	\$	5,018,850	\$	5,775,911 (15,544)	\$	5,532,872
11000-820000-868800-000000	State Mandated Block Grant		993,800		993,800		1,009,417
11000-800222-869000-000000	PT Faculty Compensation		698,896		827,424		827,424
11890-960140-869001-000000	CalSTRS On-behalf Payments		-		8,361,441		-
TOTAL 8600 - STATE REVEN	UES	\$	137,650,907	\$	145,718,120	\$	147,551,387
8800 - LOCAL REVENUES							
11000-810000-881100-000000	Tax Allocation, Secured Roll	\$	20,376,187	\$	21,424,840	\$	21,424,840
11000-810000-881200-000000	Tax Allocation, Supp. Roll	Ψ	641,644	*	674,793	Ψ.	674,793
11000-810000-881300-000000	Tax Allocation, Unsecured Roll		460,035		468,450		468,450
11000-810000-881600-000000	Prior Years Taxes		495,213		601,843		601,843
11000-810000-881700-000000	ERAF		31,341,972		34,083,614		34,083,614
11000-810000-881800-000000	Redevelop Agency Funds-Pass-Through		1,008,552		1,138,677		1,138,677
11000-810000-881900-000000	Redevelop Agency Funds-Residual		2,261,048		4,168,478		4,168,478
11000-810000-881950-000000	RDA-Asset Liquidation		1,144,768		66,554		66,554
11000-820324-885000-683000	Rentals and Leases		10,000		10,000		10,000
11000-000000-886000-000000	Interest and Investment Income		1,020,000		560,333		700,000
11000-000000-886200-000000	Fair Value Investment Income		-		(235,143)		-
11000-810000-887410-000000	Enrollment-CY		8,888,649		-		9,506,266
11000-810000-887411-000000	Enrollment-Summer		-		2,737,504		-
11000-810000-887412-000000	Enrollment-Fall		-		13,100,869		-
11000-810000-887413-000000	Enrollment-Winter		-		3,345,281		-
11000-810000-887414-000000	Enrollment-Spring		-		12,180,892		-
11000-810000-887415-000000	Enrollment-Contra Revenue COVID-19		-		(5,260,790)		-
11000-811000-887420-000000	Enrollment-PY		-		(38,962)		-
11000-810000-887431-000000	CC Promise Grant Waivers-Summer CC Promise Grant Waivers-Fall		-		(1,689,879)		-
11000-810000-887432-000000 11000-810000-887433-000000	CC Promise Grant Waivers-Pail CC Promise Grant Waivers-Winter		-		(8,312,108)		-
11000-810000-887433-000000	CC Promise Grant Waivers-Winter		-		(2,125,499) (7,854,086)		-
11000-810000-887435-000000	CC Prom Waiv-Contra Rev-COVID-19		_		3,384,082		_
11000-811000-887440-00000	CC Promise Grant Waivers-PY				17,227		_
11000-960600-887490-672000	Enrollment-Bad Debt		_		(1,516,983)		_
11000-800000-887900-000000	Student Records		20,000		35,540		35,000
11000-800000-888010-000000	Nonresident Tuition Intl-CY		3,230,000		-		2,830,000
11000-800000-888011-000000	Nonresident Tuition Intl-Summer		-		240,412		-
11000-800000-888012-000000	Nonresident Tuition Intl-Fall		-		1,217,675		-
11000-800000-888013-000000	Nonresident Tuition Intl-Winter		-		244,325		-
11000-800000-888014-000000	Nonresident Tuition Intl-Spring		-		1,134,335		-
11000-800000-888020-000000	Nonresident Tuition Intl-PY		-		(6,890)		-
11000-800000-888050-000000	Nonresident Tuition Out/State-CY		1,150,000		-		1,570,000
11000-800000-888051-000000	Nonresident Tuition Out/Stat-Summer		-		40,175		-
11000-800000-888052-000000	Nonresident Tuition Out/Stat-Fall		-		734,447		-
11000-800000-888053-000000	Nonresident Tuition Out/Stat-Winter		-		162,690		-
11000-800000-888054-000000	Nonresident Tuition Out/Stat-Spring		-		665,115		-
11000-800000-888060-000000	Nonresident Tuition Out/Stat-PY		-		(28,550)		-
11000-820325-888500-620000	Other Stud Fees-Admissions/Records		7,600		8,150		7,600
11000-000000-889000-000000	Other Local Revenues		22,000		(12,701)		10,000
11000-820326-889000-672000	Other Revenues-Fiscal Services		5,000		2,906		5,000

#### MT. SAN ANTONIO COLLEGE 11 - UNRESTRICTED GENERAL FUND REVENUES

	ACCOUNT DESCRIPTION	ADOPTED BUDGET 2020-21	ACTUAL INCOME 2020-21	ADOPTED BUDGET 2021-22
8800 - LOCAL REVENUES (cont	inued)			
11000-820327-889000-672000 11000-820328-889000-695000 11000-820570-889000-000000 11000-820953-889000-000000 11000-900854-889000-000000	Other Revenues-Cashier's Office Other Revenues- Parking Services Other Local Rev-JPA Prop Tax Delinq PCARD US Bank Rebate PCARD Citibank Rebate	\$ 200 441,000 23,800 26,800	\$ 137,818 23,389 22,656 27	\$ 200 341,000 23,800 22,800
TOTAL 8800 - LOCAL REVEN	JES	\$ 72,574,468	\$ 75,551,506	\$ 77,688,915
TOTAL REVENUES		\$ 210,325,375	\$ 221,412,285	\$ 225,380,302
8900 - OTHER FINANCING SOU	RCES			
11000-800000-891002-000000 11000-800000-898001-000000 11000-810000-898001-000000	Sales of Equipment and Supplies Revenue Loss Recovery Student Intl Fees Revenue Loss Recovery Enrollment Fees	\$ 2,500 - -	\$ 6,456 596,995 911,559	\$ 2,500 - -
TOTAL 8900 - OTHER FINANC	ING SOURCES	\$ 2,500	\$ 1,515,010	\$ 2,500
TOTAL REVENUES & OTHER	FINANCING SOURCES	\$ 210,327,875	\$ 222,927,295	\$ 225,382,802
TOTAL REVENUES, OTHER F & NET BEGINNING BALANCE	•	\$ 263,106,258	\$ 275,705,678	\$ 278,335,411

# MT. SAN ANTONIO COLLEGE 11 - UNRESTRICTED GENERAL FUND EXPENDITURES

DESCRIPTION OF EXPENDITURE	ADOPTED BUDGET 2020-21	ACTUAL EXPENDITURES 2020-21		ADOPTED BUDGET 2021-22	ı	FFERENCE BETWEEN URR-PREV)
ACADEMIC SALARIES						
<ul><li>1100 - Instr Salaries, Contract/Regular</li><li>1200 - Noninstr Salaries, Contract/Regular</li><li>1300 - Instructional Salaries, Hourly</li><li>1400 - Noninstructional Salaries, Hourly</li></ul>	\$ 45,270,462 12,586,143 37,411,806 2,008,606	\$	40,933,537 14,538,171 38,139,866 2,512,347	\$ 44,344,742 13,279,861 38,810,021 2,470,326	\$	(925,720) 693,718 1,398,215 461,720
1000 TOTAL ACADEMIC SALARIES	\$ 97,277,017	\$	96,123,921	\$ 98,904,950	\$	1,627,933
CLASSIFIED-OTH NON ACAD SALARIES						
2100 - Noninstructional Salaries, Regular 2200 - Instructional Aides, Regular 2300 - Short-Term, Hourly, Noninstr 2400 - Instr Aides, Hourly, Direct Instr 2500 - Instr Aides, Reg, Non Direct Instr 2600 - Instr Aides, Hrly, Non-Direct Instr	\$ 42,685,111 2,229,493 6,071,091 1,315,463 861,636	\$	40,594,151 2,074,777 2,370,601 949,727 752,942 5,275	\$ 44,331,486 2,333,286 2,640,198 1,333,625 871,063	\$	1,646,375 103,793 (3,430,893) 18,162 9,427
2000 TOTAL CLASSIFIED-OTH NON ACAD SALARIES	\$ 53,162,794	\$	46,747,473	\$ 51,509,658	\$	(1,653,136)
EMPLOYEE BENEFITS						
3100 - STRS 3200 - PERS 3300 - OASDI/Medicare 3400 - Health and Welfare Benefits 3500 - State Unemployment Insurance 3600 - Workers' Compensation Insurance 3700 - Cash-In-Lieu of Benefits 3800 - Alternative Retirement Plan 3900 - Retiree Benefits	\$ 12,139,016 9,689,438 5,030,291 15,328,031 96,951 2,249,209 809,135 385,030 3,402	\$	21,264,855 9,377,135 4,861,703 14,620,679 91,332 2,207,885 738,903 261,315 6,503,402	\$ 15,096,519 11,159,818 5,216,518 16,335,277 98,971 2,373,104 834,135 397,820 3,503,522	\$	2,957,503 1,470,380 186,227 1,007,246 2,020 123,895 25,000 12,790 3,500,120
3000 TOTAL EMPLOYEE BENEFITS	\$ 45,730,503	\$	59,927,209	\$ 55,015,684	\$	9,285,181
SUPPLIES AND MATERIALS						
4100 - Textbooks 4200 - Books, Magazines and Periodicals 4300 - Instr Supplies and Materials 4400 - Software 4500 - Noninstr Supplies and Materials 4600 - Transportation and Vehicle Supplies 4700 - Food Supplies	\$ 38,800 9,695 1,046,567 3,000 1,574,280 178,387 7,306	\$	167,083 10,509 625,834 583 967,248 70,519 1,095	\$ 41,149 9,695 988,022 3,000 1,634,038 178,387 7,306	\$	2,349 - (58,545) - 59,758 -
4000 TOTAL SUPPLIES AND MATERIALS	\$ 2,858,035	\$	1,842,871	\$ 2,861,597	\$	3,562

#### MT. SAN ANTONIO COLLEGE 11 - UNRESTRICTED GENERAL FUND EXPENDITURES

DESCRIPTION OF EXPENDITURE	ADOPTED BUDGET 2020-21	EXI	ACTUAL PENDITURES 2020-21	ADOPTED BUDGET 2021-22	E	FFERENCE BETWEEN URR-PREV)
OTHER OPERATING EXPENSES AND SRVS						
5100 - Contracts for Personal Services 5200 - Travel and Conference Expenses 5300 - Dues and Memberships 5400 - Insurance 5500 - Utilities and Housekeeping Services 5600 - Contracts, Rents, Leases, Repairs 5700 - Legal, Elections and Audit Expenses 5800 - Other Services and Expenses	\$ 93,404 1,194,367 341,853 1,527,033 3,353,879 4,833,660 422,534 7,403,107	\$	127,211 140,505 291,558 1,681,530 3,065,472 4,145,655 940,205 5,914,890	\$ 85,401 1,216,537 358,271 1,816,627 3,401,794 5,202,485 271,898 13,080,307	\$	(8,003) 22,170 16,418 289,594 47,915 368,825 (150,636) 5,677,200
5000 TOTAL OTHER OPERATING EXPENSES AND SRVS	\$ 19,169,837	\$	16,307,026	\$ 25,433,320	\$	6,263,483
CAPITAL OUTLAY						
6300 - Library Books 6400 - Equipment	\$ 20,000 2,670,567	\$	14,311 1,453,782	\$ 20,000 3,118,986	\$	- 448,419
6000 TOTAL CAPITAL OUTLAY	\$ 2,690,567	\$	1,468,093	\$ 3,138,986	\$	448,419
OTHER OUTGO						
7200 - Intrafund Transfers-Out 7300 - Interfund Transfers-Out 7500 - Student Financial Aid 7600 - Other Student Aid	\$ 254,976 662,333 10,000 30,000	\$	254,976 81,500 - -	\$ 359,063 402,878 10,000 30,000	\$	104,087 (259,455) -
7000 TOTAL OTHER OUTGO	\$ 957,309	\$	336,476	\$ 801,941	\$	(155,368)
1000 - 7000 TOTAL EXPENDITURES	\$ 221,846,062	\$	222,753,069	\$ 237,666,136	\$	15,820,074
FUND BALANCES						
794007 - Assigned Fund Bal-New Resources 794009 - Assigned Fund Bal-Carryover 794010 - Assigned Fund Bal 2021-22 One-Time 795001 - Unassigned Fd Bal-10% Board Policy 795002 - Unassigned Fund Balance	\$ - - 22,708,621 18,551,575	\$	1,942,588 2,986,322 7,354,424 22,529,886 18,139,389	\$ - - - 24,133,019 16,536,256	\$	- - - 1,424,398 (2,015,319)
7900 TOTAL FUND BALANCES	\$ 41,260,196	\$	52,952,609	\$ 40,669,275	\$	(590,921)
TOTAL EXPENDITURES PLUS FUND BALANCE	\$ 263,106,258	\$	275,705,678	\$ 278,335,411	\$	15,229,153

## MT. SAN ANTONIO COLLEGE 13 - UNRESTR GEN FUND REVENUE GENERATED REVENUES

	ACCOUNT DESCRIPTION	ADOPTED BUDGET 2020-21	ACTUAL INCOME 2020-21	ADOPTED BUDGET 2021-22
CURRENT ASSETS				
13000-000000-9110-000000 13000-000000-9200-000000 13000-000000-9229-000000	Cash and Cash Equivalents Accounts Receivable Accounts Receivable-Student Fees	\$ 9,157,855 67,372 8,227	\$ 9,157,855 67,372 8,227	\$ 12,261,529 78,634 2,093
TOTAL CURRENT ASSETS		\$ 9,233,454	\$ 9,233,454	\$ 12,342,256
CURRENT LIABILITIES				
13000-000000-9500-000000 13000-000000-9650-000000	Accounts Payable Deferred Revenue	\$ 38,396 13,225	\$ 38,396 13,225	\$ 87,746 26,452
TOTAL CURRENT LIABILITIE	es .	\$ 51,621	\$ 51,621	\$ 114,198
TOTAL NET BEGINNING BAI	ANCE	\$ 9,181,833	\$ 9,181,833	\$ 12,228,058
	CLASSIFICATION OF REVENUES			
8100 - FEDERAL REVENUES				
13504-504100-816000-648000	Veterans Education-Veteran's Services	\$ -	\$ 9,296	\$ -
TOTAL 8100 - FEDERAL REV	/ENUES	\$ 	\$ 9,296	\$ 
8800 - LOCAL REVENUES				
13314-355000-882001-213300 13834-364000-882001-696000 13851-364030-882001-696000 13849-364040-882001-696000 13845-364080-882001-696000 13836-364120-882001-696000	Contr. Mt. SAC Foundation, Pub Safety Prog Contr. Mt. SAC Foundation, Athetics Genl Contr. Mt. SAC Foundation, Baseball Prog. Contr. Mt. SAC Foundation, Basketball Contr. Mt. SAC Foundation, Football Prog Contr. Mt. SAC Foundation, Men's Soccer	\$ - - - -	\$ 10,000 300 27,299 300 8,959 3,250	\$ - - - -
13835-364130-882001-696000 13854-364140-882001-696000 13839-364220-882001-696000 13838-364250-882001-696000 13367-367100-882001-696000	Contr. Mt. SAC Foundation, Women's Soc Contr. Mt. SAC Foundation, Softball Contr. Mt. SAC Foundation, Women's Vball Contr. Mt. SAC Foundation, Wrestling Contr. Mt. SAC Foundation, Aquatics Prog	- - -	225 6,196 250 3,100 5,800	- - - -
13833-368010-882001-696000 13314-421000-882001-493000 13314-504150-882001-645000 13851-364030-882003-696000	Contr. Mt. SAC Foundation, Track and Field Contr Mt. SAC Foundation, AE ABE Contr. Mt. SAC Foundation-Foster Yth/RH Contr. to College Program-Baseball	- - -	4,050 2,500 30,633 3,461	- - -
13836-364120-882003-696000 13833-368010-882003-696000 13500-470300-883100-701000 13336-336100-883900-684000 13500-470000-883900-701000	Contr. to College Program-Men's Soccer Contr. to College Program-Track and Field Contr Instr Serv-Training Source Other Other Contr Serv-Center of Excellence Other Contr Serv-Training Source-Cont Instr	- - - -	507 904 73,260 28,700 9,824	- - -
13302-301010-884007-681000 13675-675000-884008-683000 13335-336041-884010-130710 13857-371060-884024-696000 13110-100100-885000-601000	Sales-Planetarium-Natural Sciences Sales-Box Office Sales-Restaurant Business Division Sales-Advertising, Mountaineer Rentals and Leases-College Improvements	- - - 109,025	75 1,466 1 700 112,020	- - - 110,624
13674-674000-885000-683000 13430-430200-887200-682000	Rentals and Leases-Campus Facility Rent CS Academies and Camps	10,000	11,806	10,000

## MT. SAN ANTONIO COLLEGE 13 - UNRESTR GEN FUND REVENUE GENERATED REVENUES

	ACCOUNT DESCRIPTION		ADOPTED BUDGET 2020-21		ACTUAL INCOME 2020-21		ADOPTED BUDGET 2021-22
-	ACCOUNT DESCRIPTION		2020-21		2020-21		2021-22
8800 - LOCAL REVENUES (cor	ntinued)						
13430-430300-887200-682000	CS The Arts	\$	4,000	\$	322	\$	4,000
13430-430400-887200-682000	CS Business/Prof Dev/Certificates	Ψ	114,000	*	15,844	*	114,000
13430-430600-887200-682000	CS College for Kids		169,000		25,715		169,000
13430-430700-887200-682000	CS Computers		12,000		11,303		12,000
13430-430900-887200-682000	CS Financial Planning		6,000		344		6,000
13430-431100-887200-682000	CS Foreign Languages		1,500		-		1,500
13430-431300-887200-682000	CS Home Economics/Home Arts		5,000		287		5,000
13430-431400-887200-682000	CS Medical/Dental Billing		34,000		18,115		34,000
13430-431500-887200-682000	CS Motorcycle Safety		489,747		829		489,747
13430-431700-887200-682000	CS Processing Fee		5,000		636		5,000
13430-431800-887200-682000	CS Personal Development		6,000		82		6,000
13430-432300-887200-682000	CS CPR Center		120,000		55,872		120,000
13430-440100-887200-681000	CS Recreation-Dance		1,000		55,672		1,000
13430-440200-887200-681000	CS Recreation-Martial Arts		1,000		_		1,000
13430-440300-887200-681000	CS Recreation-Sports		9,000		_		9,000
13430-440400-887200-681000	CS Recreation-Swim		18,000		_		18,000
13430-440600-887200-681000	CS Recreation-Wellness Center		13,000		(40)		13,000
13460-460000-887200-682000	CS Recreation-Weilness Center CS Recreation-Mt SAC Children Choir		10,000		(40)		13,000
13355-355100-887712-213350	Instructional Material Fees, Fire Acad-Fall		10,000		6,766		_
13355-355150-887714-213350	Instructional Material Fees, Fire Acad-Spr		_		31,685		_
13712-360000-887730-083500	Sales Materials, Kinesiology Division		-		3,820		-
13701-371000-887730-003300	Sales Materials, Kinesiology Division Sales Materials, Ceramics, Clay Fees		-		6,908		-
13705-371000-887730-100100	Sales Materials, Arts Materials Fees		-		20		-
13708-371000-887730-100100	Sales Materials, Arts, Print Making Fees		-		1,179		-
13736-413100-887750-010920	Intr Materials Fees-Noncredit, Floral Design		-				-
13508-502100-887811-620000	Insurance Fee International-Summer		8,085		(822) 1,861		2,120
13508-502100-887812-620000	Insurance Fee International-Summer		250,705		120,960		150,000
13508-502100-887814-620000			•		103,152		•
	Insurance Fee International-Spring Insurance Fee International-PY		234,465				234,465
13508-502100-887820-620000			-		(507)		-
13742-502000-887900-620000 13832-352000-888500-699000	Student Records-Expedited Transcript Fee Other Student Fees-Flight Training Stud Fees		-		52,291 233,219		-
	9		-				-
13872-364110-888500-696000	Other Student Fees-Pep Dance		-		(2,154)		-
13741-900860-888500-672000	Other Student Fees-Charges, Bursar's Off ID		-		400		-
13737-351510-888545-095000	Exam Fees, Aircraft Maintenance		-		5,705		-
13734-353520-888545-095650	Exam Fees, Welding Certification		-		8,000		-
13733-356000-888545-121000	Exam Fees, Respiratory Technology		-		82		-
13864-312050-889000-696000	Other Local Rev-Agricultural Club Council		-		5,000		-
13506-504000-889000-646000	Other Local Rev-Cash for College		-		2,600		-
13621-625000-889000-653000	Other Local Rev-Custodial-Recycling		-		1,002		-
13651-650100-889000-677000	Other Local Rev-Risk Mgmt-Safety Credits		-		36,698		-
13655-650500-889000-677000	Other Local Rev-Employee Health&Wellnes		-		87,894		-
13630-663000-889000-677000	Other Local Rev-Printing Services		-		22,488		-
13656-960310-889000-000000	Other Local Rev-Insurance Deduct/Losses		-		295,186		-
13367-367100-889005-696000	Registration/Entry Fees, Aquatics		-		575		-
13840-372010-889005-696000	Registration/Entry Fees, Music-Choral		-		(225)		-
13611-610000-889010-672000	Indirect Cost Recovery		233,837		287,962		233,837
13907-903510-889010-672000	Indirect Cost Recovery-HEERF		-		1,962,216		-
TOTAL 8800 - LOCAL REVEN	IUES	\$	1,864,364	\$	3,748,856	\$	1,749,293
TOTAL REVENUES		\$	1,864,364	\$	3,758,152	\$	1,749,293
		<u>*</u>	.,		J,. JJ, IJZ	Ť	.,,=00

## MT. SAN ANTONIO COLLEGE 13 - UNRESTR GEN FUND REVENUE GENERATED REVENUES

	ACCOUNT DESCRIPTION	ADOPTED BUDGET 2020-21	ACTUAL INCOME 2020-21	ADOPTED BUDGET 2021-22
8900 - OTHER FINANCING				
13656-314610-891001-693000	Comp for Loss of Fixed Ass-Ins Ded./Loss	\$ -	\$ 1,742	\$ _
13656-631000-891001-695000	Comp for Loss of Fixed Ass-Ins Ded./Loss	-	11,952	-
13656-960310-891001-677000	Comp for Loss of Fixed Ass-Ins Ded./Loss	-	988	-
13656-352000-891005-699000	Proceeds for Insurance Settlements	-	5,179	-
13430-430000-898001-731000	Interfund Transfers-In Community Services	-	935,116	-
13500-470300-898001-731000	Interfund Transfers In-Training Source-Cont Inst	-	77,673	-
13674-674000-898001-731000	Interfund Transfers In-Campus Facility Rent	-	349,180	-
13675-675000-898001-731000	Interfund Transfers In-Box Office	-	34,256	-
13676-676000-898001-731000	Interfund Transfers In-Video Production	-	139,806	-
13111-371040-898002-060400	Intrafund Transfers-In-Radio, Television	-	1,500	-
13460-460000-898002-682000	Intrafund Transfers-In-Mt SAC Children Choir	20,000	20,000	-
13111-501000-898002-647000	Intrafund Transfers-In-Career Placement Svs	-	1,500	-
13905-900242-898002-675000	Intrafund Transfers-In-Mgmt. Travel & Conf.	160,506	160,506	243,703
13906-900330-898002-675000	Intrafund Transfers-In-Faculty Prof. Developt	63,260	63,260	85,360
13656-960310-898002-677000	Insurance Deductible Losses	-	-	50,000
13904-900331-898002-675000	Intrafund Transfers-In-Great Classified Ret	31,210	31,210	30,000
TOTAL 8900 - OTHER FINAN	CING SOURCES	\$ 274,976	\$ 1,833,868	\$ 409,063
TOTAL REVENUES & OTHER	FINANCING SOURCES	\$ 2,139,340	\$ 5,592,020	\$ 2,158,356
TOTAL REVENUES, OTHER I & NET BEGINNING BALANC	•	\$ 11,321,173	\$ 14,773,853	\$ 14,386,414

# MT. SAN ANTONIO COLLEGE 13 - UNRESTR GEN FUND REVENUE GENERATED EXPENDITURES

		ADOPTED BUDGET	ACTUAL EXPENDITURES		ADOPTED BUDGET		DIFFERENCE BETWEEN		
DESCRIPTION OF EXPENDITURE		2020-21		2020-21		2021-22	(Cl	JRR-PREV)	
ACADEMIC SALARIES									
1100 - Instr Salaries, Contract/Regular	\$	-	\$	1,000	\$	-	\$	-	
1200 - Noninstr Salaries, Contract/Regular		125,836		126,825		130,539		4,703	
1400 - Noninstructional Salaries, Hourly		13,700		4,878		14,088		388	
1000 TOTAL ACADEMIC SALARIES	\$	139,536	\$	132,703	\$	144,627	\$	5,091	
CLASSIFIED-OTH NON ACAD SALARIES									
2100 - Noninstructional Salaries, Regular	\$	748,740	\$	645,273	\$	735,499	\$	(13,241)	
2300 - Short-Term, Hourly, Noninstr		440,867		216,372		305,379		(135,488)	
2400 - Instr Aides, Hourly, Direct Instr		4,000		806		4,000		-	
2000 TOTAL CLASSIFIED-OTH NON ACAD SALARIES	\$	1,193,607	\$	862,451	\$	1,044,878	\$	(148,729)	
EMPLOYEE BENEFITS									
3100 - STRS	\$	39,230	\$	21,185	\$	18,764	\$	(20,466)	
3200 - PERS	Ψ	130,315	Ψ	126,211	Ψ	173,028	Ψ	42,713	
3300 - OASDI/Medicare		65,750		50,826		63,923		(1,827)	
3400 - Health and Welfare Benefits		135,802		130,758		153,947		18,145	
3500 - State Unemployment Insurance		673		484		556		(117)	
3600 - Workers' Compensation Insurance		19,767		14,858		17,989		(1,778)	
3800 - Alternative Retirement Plan		10,004		2,792		6,551		(3,453)	
3000 TOTAL EMPLOYEE BENEFITS	\$	401,541	\$	347,114	\$	434,758	\$	33,217	
SUPPLIES AND MATERIALS									
4100 - Textbooks	\$	500	\$	_	\$	_	\$	(500)	
4200 - Books, Magazines and Periodicals	•	-	,	865	,	_	•	-	
4300 - Instr Supplies and Materials		156,951		150,591		71,796		(85,155)	
4400 - Software		500		-		-		(500)	
4500 - Noninstr Supplies and Materials		130,065		55,668		26,170		(103,895)	
4600 - Transportation and Vehicle Supplies		1,440		-		-		(1,440)	
4700 - Food Supplies		9,806		1,480		1,000		(8,806)	
4000 TOTAL SUPPLIES AND MATERIALS	\$	299,262	\$	208,604	\$	98,966	\$	(200,296)	
OTHER OPERATING EXPENSES AND SRVS									
5100 - Contracts for Personal Services	\$	58,587	\$	7,790	\$	26,350	\$	(32,237)	
5200 - Travel and Conference Expenses	•	234,442		10,142		171,636		(62,806)	
5300 - Dues and Memberships		850		75		-		(850)	
5400 - Insurance		503,370		432,466		395,200		(108,170)	
5500 - Utilities and Housekeeping Services		1,968		1,373		500		(1,468)	
5600 - Contracts, Rents, Leases, Repairs		641,811		308,096		511,032		(130,779)	
5700 - Legal, Elections and Audit Expenses		-		7,285		-		-	
5800 - Other Services and Expenses		314,235		72,182		504,833		190,598	
5900 - Indirect Costs		189,456		71,820		155,648		(33,808)	
5000 TOTAL OTHER OPERATING EXPENSES	\$	1,944,719	\$	911,229	\$	1,765,199	\$	(179,520)	
AND SRVS									

## MT. SAN ANTONIO COLLEGE 13 - UNRESTR GEN FUND REVENUE GENERATED EXPENDITURES

DESCRIPTION OF EXPENDITURE	ADOPTED BUDGET 2020-21		ACTUAL EXPENDITURES 2020-21		ADOPTED BUDGET 2021-22		DIFFERENCE BETWEEN (CURR-PREV)	
CAPITAL OUTLAY								
6400 - Equipment	\$	139,836	\$	38,194	\$	125,624	\$	(14,212)
6000 TOTAL CAPITAL OUTLAY	\$	139,836	\$	38,194	\$	125,624	\$	(14,212)
OTHER OUTGO								
7200 - Intrafund Transfers-Out 7300 - Interfund Transfers-Out 7500 - Student Financial Aid	\$	20,000 1,100,708 943	\$	23,000 22,500	\$	50,000 - -	\$	30,000 (1,100,708) (943)
7000 TOTAL OTHER OUTGO	\$	1,121,651	\$	45,500	\$	50,000	\$	(1,071,651)
1000 - 7000 TOTAL EXPENDITURES	\$	5,240,152	\$	2,545,795	\$	3,664,052	\$	(1,576,100)
FUND BALANCES								
794001 - Assigned Fund Bal-Revenue Generated	\$	6,081,021	\$	12,228,058	\$	10,722,362	\$	4,641,341
7900 TOTAL FUND BALANCES	\$	6,081,021	\$	12,228,058	\$	10,722,362	\$	4,641,341
TOTAL EXPENDITURES PLUS FUND BALANCE	\$	11,321,173	\$	14,773,853	\$	14,386,414	\$	3,065,241

	ACCOUNT DESCRIPTION	ADOPTED BUDGET 2020-21	ACTUAL INCOME 2020-21	ADOPTED BUDGET 2021-22
CURRENT ASSETS				
17000-000000-9110-000000 17000-000000-9200-000000	Cash and Cash Equivalents Accounts Receivable	\$ 10,802,440 6,390,441	\$ 10,802,440 6,390,441	\$ 1 24,104,488
TOTAL CURRENT ASSETS		\$ 17,192,881	\$ 17,192,881	\$ 24,104,489
CURRENT LIABILITIES				
17000-000000-9500-000000	Accounts Payable	\$ 2,129,361	\$ 2,129,361	\$ 2,634,611
17000-000000-9610-000000 17000-000000-9650-000000	Due to Other Funds Deferred Revenue	- 11,699,118	- 11,699,118	6,072,797 9,021,289
TOTAL CURRENT LIABILITII	ES	\$ 13,828,479	\$ 13,828,479	\$ 17,728,697
TOTAL NET BEGINNING BA	LANCE	\$ 3,364,402	\$ 3,364,402	\$ 6,375,792
	CLASSIFICATION OF REVENUES			
8100 - FEDERAL REVENUES				
17150-380718-812000-701000	Project RAISE - Begins 10/1/19	\$ 7,368	\$ 7,368	\$ -
17151-380718-812000-701000	Project RAISE - Begins 10/1/20	20,000	3,783	16,217
17170-380728-812000-619000	Equity Minded Camp Cltr-Beg 10/1/19	473,282	301,266	172,016
17171-380728-812000-619000	Equity Minded Camp Cltr-Beg 10/1/20	599,952	227,915	372,037
17172-380728-812000-619000	Equity Minded Camp Cltr-Beg 10/1/21	-	-	599,927
17128-500400-812000-701000	AANAPISI - Begins 10/1/17	18,875	18,875	-
17129-500400-812000-701000	AANAPISI - Begins 10/1/18	75,482	75,482	400 440
17130-500400-812000-701000	AANAPISI - Begins 10/1/19	162,030	61,618	100,412
17131-500400-812000-701000	AANAPISI - Begins 10/1/20	350,000	114,817	235,183
17530-514000-812000-701000	Upward Bound - Ends 8/31/20	155,219	155,219 242,780	- 04 609
17531-514000-812000-701000 17532-514000-812000-701000	Upward Bound - Ends 8/31/21 Upward Bound - Ends 8/31/22	337,478	242,700	94,698 337,478
17661-902500-812001-000000	Federal Work Study 20/21	868,701	-	337,470
17662-902500-812001-000000	Federal Work Study 21/22	000,701	_	882,490
17380-514510-812003-701000	ACES 19/20	71,859	49,094	-
17381-514510-812003-701000	ACES 20/21	261,888	181,643	80,245
17382-514510-812003-701000	ACES 21/22	-	-	261,888
17240-903510-812004-000000	CARES Act Emergency Grant-Institutional	6,348,112	6,348,112	, -
17241-940355-812004-000000	HEERF - Institutional Portion	-	13,089,020	42,258,275
17451-940360-812005-000000	COVID 19 Response BG-Federal 20/21	1,597,955	1,597,955	-
17471-940370-812006-000000	HEERF-Minority Serving Institutions	1,186,193	3,197,508	3,406,902
17571-523300-814000-649000	TANF 20/21	106,041	106,041	-
17572-523300-814000-649000	TANF 21/22	-	-	110,384
17591-523400-814000-701000	LA County DPSS-CalWORKS 20/21	127,000	127,000	-
17592-523400-814000-701000	LA County DPSS-CalWORKS 21/22	-	-	119,376
17331-392000-817000-000000	Perkins Title 1-C 20/21	1,121,996	1,063,911	44,348
17332-392000-817000-000000	Perkins Title 1-C 21/22	-	-	1,156,188
17006-380101-819000-191400	NSF-Pathways in Geoscience	30,819	30,818	-
17040-380120-819000-130500	Child Dev Trng Cons-Ends 7/30/20	841	841	-
17041-380120-819000-130500	Child Dev Trng Cons-Ends 7/31/11	-	13,800	-

	ACCOUNT DESCRIPTION	ADOPTED BUDGET 2020-21		ACTUAL INCOME 2020-21	ADOPTED BUDGET 2021-22
8100 - FEDERAL REVENUES (	continued)				
17038-380180-819000-191400	Geodesy Collaborative 17/18	\$ 26,387	7 \$	101	\$ 26,287
17321-380220-819000-090100	NSF-Dev Engineering Tech Careers	594,293	3	85,903	494,390
17062-380250-819000-191400	NSF-Geoscience and Digital		-	-	67,559
17181-380731-819000-701000	NSF-Undergraduate Research	953,432	2	26,417	927,015
17052-380737-819000-499900	NSF-SUNI Project 21/22	,	-	-	35,000
17420-410500-819000-493087	WIOA Grant 19/20	38,507	7	38,508	-
17421-410500-819000-493087	WIOA Grant 20/21	506,688	3	530,582	-
17422-410500-819000-493087	WIOA Grant 21/22		-	-	545,675
17420-410505-819000-493087	WIOA Grant 19/20	9,848	3	9,248	-
17421-410505-819000-493087	WIOA Grant 20/21	42,879	)	84,330	-
17422-410505-819000-493087	WIOA Grant 21/22		-	-	84,330
17420-410507-819000-493087	WIOA Grant 19/20			587	-
17421-410507-819000-493087	WIOA Grant 20/21	249,199	)	250,096	-
17422-410507-819000-493087	WIOA Grant 21/22	,		-	252,840
17420-410508-819000-493087	WIOA Grant 19/20	34,833	3	34,833	-
17421-410508-819000-493087	WIOA Grant 20/21	33,678		92,120	-
17422-410508-819000-493087	WIOA Grant 21/22			-	92,120
17420-420000-819000-493000	WIOA Grant 19/20	1,121		1,121	· -
17421-420000-819000-493000	WIOA Grant 20/21	240,635		212,865	-
17422-420000-819000-493000	WIOA Grant 21/22			-	209,232
17420-420100-819000-493000	WIOA Grant 19/20	684	ļ	696	-
17421-420100-819000-493000	WIOA Grant 20/21	102,184	ļ	167,186	-
17422-420100-819000-493000	WIOA Grant 21/22	,	-	-	167,246
17431-481400-819000-499900	Fresh Success Grant-End 9/30/21	,	-	95	147,471
17260-523700-819000-649000	CalFresh Outreach - Begins 10/1/19	20,279	)	20,280	· -
17261-523700-819000-649000	CalFresh Outreach - Begins 10/1/20	65,672		40,416	25,256
17262-523700-819000-649000	CalFresh Outreach - Begins 10/1/21	,	-	-	80,278
TOTAL 8100 - FEDERAL REV	/ENUES	\$ 16,841,410	\$	28,610,250	\$ 53,402,763
8600 - STATE REVENUES					
17540-523000-862200-643000	EOPS 19/20	\$ 63,577	7 \$	63,577	\$ -
17541-523000-862200-643000	EOPS 20/21	1,502,789	)	1,502,789	-
17542-523000-862200-643000	EOPS 21/22	•	-	-	1,749,775
17520-522000-862300-000000	DSPS 19/20	36,985		36,985	-
17521-522000-862300-000000	DSPS 20/21	3,161,357	7	2,816,253	420,526
17522-522000-862300-000000	DSPS 21/22	•	-	-	3,309,096
17221-523400-862500-647000	CalWORKS 20/21	652,549	)	652,549	-
17222-523400-862500-647000	CalWORKS 21/22		-	-	695,848
17188-293000-862900-676000	Campus Safety and Sexual Assault	18,843	3	375	18,468
17269-295200-862900-000000	Classified Professional Devlp 18/19	114,125	5	4,180	109,945
17021-380140-862900-123000	Nursing Program Support 20/21	•	-	262,448	-
17180-380721-862900-644000	CCC Mental Health Service Program	23,176	3	23,175	-
17049-380724-862900-123030	Certified Nursing Assistant Program	35,108	3	28,045	7,063
17102-481320-862900-499900	CAEP Program Reg Consort 21/22		-	-	915,463
17109-481320-862900-499900	CAEP Program Reg Consort 18/19	38,672	2	38,672	-
17110-481320-862900-499900	CAEP Program Reg Consort 19/20	767,914	ļ	652,389	141,676
17111-481320-862900-499900	CAEP Program Reg Consort 20/21	879,860	)	193,893	685,967
17371-513200-862900-649000	Dream Resource Liaison 20/21		-	-	111,373
17372-513200-862900-649000	Dream Resource Liaison 21/22		-	-	220,826

	ACCOUNT DESCRIPTION	ADOPTED BUDGET 2020-21	ACTUAL INCOME 2020-21	ADOPTED BUDGET 2021-22
8600 - STATE REVENUES (con	tinued\			·
6600 - STATE REVENUES (CON	<u>unuea)</u>			
17580-523600-862900-649000	Hunger Free Campus Support 19/20	\$ 102,972	\$ 102,972	
17581-523700-862900-649000	CalFresh Outreach State 20/21	-	-	57,548
17189-534600-862900-644000	Mental Health 18/19	75,855	75,855	-
17551-523100-862902-643000	CARE 20/21	232,370	232,369	-
17552-523100-862902-643000	CARE 21/22	-	-	269,417
17560-504200-862903-646000	BFAP 19/20	89,034	89,034	-
17561-504200-862903-646000	BFAP 20/21	1,168,324	1,066,332	101,992
17562-504200-862903-646000	BFAP 21/22	-	-	1,165,797
17560-504203-862903-646000	BFAP 19/20	135,281	135,059	-
17561-504203-862903-646000	BFAP 20/21	3,046,224	3,195,224	-
17562-504203-862903-646000	BFAP 21/22	-	-	3,855,298
17210-294000-862904-676000	Equal Employment Opportunity 19/20	17,982	17,982	-
17211-294000-862904-676000	Equal Employment Opportunity 20/21	50,000	11,483	38,517
17990-900640-862905-000000	Instructional Equipment 19/20	400,234	392,794	7,440
17600-504100-862910-648000	Veteran Resource Center 19/20	153,820	116,721	37,099
17601-504100-862910-648000	Veteran Resource Center 20/21	17,699	-	167,668
17602-504100-862910-648000	Veteran Resource Center 21/22	_	-	167,668
17601-504110-862910-648000	Veteran Resource Center 20/21	_	-	94,471
17159-392205-862912-000000	Strong Workforce Program 18/19	580,968	580,969	· -
17160-392205-862912-000000	Strong Workforce Program 19/20	1,040,268	916,159	124,109
17161-392205-862912-000000	Strong Workforce Program 20/21	1,924,391	271,611	2,099,435
17162-392205-862912-000000	Strong Workforce Program 21/22	-	,	2,133,941
17069-504204-862913-646000	Financial Aid Technology Grt 18/19	79,109	79,109	2,100,011
17070-504205-862913-646000	Financial Aid Technology Grt 19/20	53,147	53,147	_
17071-504205-862913-646000	Financial Aid Technology Grt 20/21	67,121	530	66,591
17072-504205-862913-646000	Financial Aid Technology Grt 21/22	-	-	66,993
17310-500450-862914-000000	California College Promise 19/20	1,376,877	1,376,877	00,000
17311-500450-862914-000000	California College Promise 20/21	1,457,600	223,118	1,234,482
17312-500450-862914-000000	California College Promise 21/22	1,407,000	220,110	1,298,857
17230-940380-862915-000000	SEAP 19/20	4,716,850	4,716,850	1,290,007
17231-940380-862915-000000	SEAP 20/21	13,083,183		- 7,065,754
	SEAP 21/22	13,003,103	6,017,429	
17232-940380-862915-000000		1 061 510	700 636	13,746,500
17461-940360-862916-000000	COVID 19 Response BG-State 20/21	1,961,510	700,636	1,260,874
17611-940390-862917-000000	Student Retention/Outreach 20/21	400,000	400.000	484,183
17351-336100-865900-684000	Center of Excellence 20/21	400,000	400,000	400.000
17352-336100-865900-684000	Center of Excellence 21/22	-	-	400,000
17021-380140-865900-123000	Nursing Program Support 20/21	262,448	-	-
17022-380140-865900-123000	Nursing Program Support 21/22	-	-	262,448
17100-380700-865900-123010	Song-Brown Reg Nurse Ends 8/15/21	48,080	48,080	-
17101-380700-865900-123010	Song-Brown Reg Nurse Ends 8/15/22	160,000	54,445	105,555
17120-380723-865900-684000	Deputy Sector Nav Health-Ends 19/20	69,824	51,081	-
17121-380723-865900-684000	Deputy Sector Nav Health 20/21	200,000	139,370	110,630
17051-380725-865900-684000	Career Pathways Special (DSN) 19/20	71,740	30,061	-
17030-380726-865900-615000	Promoting Success Online Stud/Fac	72,914	72,914	-
17140-380727-865900-615000	Exp Online Pathways, Incrs CTE Comp	84,992	79,668	-
17191-380729-865900-701000	College and Career Bridge Prg 19/20	300,000	92,559	207,441
17141-380730-865900-190500	Improving Learning Outcomes-Chem 20/21	1,000,000	138,498	861,502
17291-380733-865900-090100	Improving Learning Outcomes-Engineering	119,979	40,359	79,620
17279-393020-865900-701000	Strong Workforce Regional 18/19	16,567	16,567	· -
17280-393020-865900-701000	Strong Workforce Regional 19/20	150,000	71,240	78,760
	Strong Workforce Regional 20/21	•	•	150,000

	ACCOUNT DESCRIPTION	•	ADOPTED BUDGET 2020-21		ACTUAL INCOME 2020-21		ADOPTED BUDGET 2021-22
8600 - STATE REVENUES (con	itinued)						
17279-393060-865900-684000	Strong Workforce Regional 18/19	\$	13,880	\$	13,880	\$	-
17280-393060-865900-684000	Strong Workforce Regional 19/20		365,000		358,827		6,173
17279-393070-865900-020100	Strong Workforce Regional 18/19		16,299		40,232		-
17279-393080-865900-050100	Strong Workforce Regional 18/19		1,588		1,588		-
17279-393090-865900-701000	Strong Workforce Regional 18/19		36,598		36,466		-
17281-393090-865900-701000	Strong Workforce Regional 20/21		-		-		75,000
17280-393100-865900-701000	Strong Workforce Regional 19/20		68,000		1,403		66,597
17280-393110-865900-123000	Strong Workforce Regional 19/20		37,500		26,840		10,660
17281-393110-865900-123000	Strong Workforce Regional 20/21		-		-		40,000
17280-393120-865900-079900	Strong Workforce Regional 19/20		50,000		39,933		10,067
17281-393120-865900-079900	Strong Workforce Regional 20/21		-		-		20,000
17281-393130-865900-121000	Strong Workforce Regional 20/21		-		-		150,000
17281-393140-865900-093400	Strong Workforce Regional 20/21		-		-		50,000
17281-393150-865900-080200	Strong Workforce Regional 20/21		-		-		20,000
17278-393160-865900-701000	Strong Workforce Regional 17/18		-		-		5,000
17390-481350-865900-684000	TAP - Contract Education 19/20		116,209		116,209		-
17391-481350-865900-684000	TAP - Contract Education 20/21		-		193,073		44,927
17392-481350-865900-684000	TAP - Contract Education 21/22		-		-		238,000
17279-481360-865900-499900	Strong Workforce Regional 18/19		263,389		263,389		-
17280-481360-865900-499900	Strong Workforce Regional 19/20		427,800		214,009		213,791
17281-481360-865900-499900	Strong Workforce Regional 20/21		-		-		300,000
17811-820600-868501-000000	Lottery-Restricted 20/21		1,639,491		2,505,776		-
17812-820600-868501-000000	Lottery-Restricted 21/22		-		-		2,206,360
17810-820600-868502-000000	Lottery-Restricted 19/20		-		(24,124)		-
17811-820600-868502-000000	Lottery-Restricted 20/21		-		-		-
17198-380720-869000-493000	Guided Pathways 17/18		177,849		177,849		-
17199-380720-869000-493000	Guided Pathways 18/19		589,956		471,708		118,248
17200-380720-869000-493000	Guided Pathways 19/20		784,129		52,214		731,915
17201-380720-869000-493000	Guided Pathways 20/21		313,651		-		313,651
17202-380720-869000-493000	Guided Pathways 21/22		-		-		313,651
17890-960140-869001-000000	CalSTRS On-behalf Payments		-		637,718		-
TOTAL 8600 - STATE REVEN	IUES	\$	46,983,657	\$	33,009,422	\$	51,120,656
8800 - LOCAL REVENUES							
17308-380130-882000-123000	Pomona Valley Hosp Med Center	\$	30,400	\$	_	\$	30,400
17058-380260-882000-123000	Citrus Valley Health Partners 07/08	Ψ	37,961	Ψ	_	Ψ	37,961
17271-380530-882000-701000	LA84/Mt. SAC Relays Youth 20/21		-		42,454		257,546
17300-380715-882000-123030	Dorothy Rupe Caregiver Program 18/19		8,252		8,252		207,040
17301-380715-882000-123030	Dorothy Rupe Caregiver Program 20/21		25,000		3,623		21,377
17302-380715-882000-123030	Dorothy Rupe Caregiver Program 21/22		20,000		0,020		15,000
17031-380734-882000-110800	Japanese Teaching Mat Special Grant		_		1,000		10,000
17441-380735-882000-490300	Art-Feminism Wikipedia Spr Events		_		1,996		_
17621-380736-882000-499900	CTE Academy Participation 20/21		-		1,330		3,500
17358-430400-882000-682000	Water Education 17/18		1,670		-		1,670
17359-430400-882000-682000	Water Education 17/16 Water Education 18/19		2,000		-		2,000
17481-513400-882000-649000	UMOJA Grant 20/21		2,000		-		6,000
17401-523710-882000-649000	John Burton Basic Needs 20/21		-		3,919		16,081
17428-481000-883900-000000	WIA Individual Referrals		38,612		4,920		47,333
17631-631000-888104-695000	Parking Services-Campus Meters		-		102		174,886

	ACCOUNT DESCRIPTION	,	ADOPTED BUDGET 2020-21	ACTUAL INCOME 2020-21	ADOPTED BUDGET 2021-22
8800 - LOCAL REVENUES (cor	ntinued)				
17631-631000-888105-695000	Parking Services-NorthTemple Meters	\$	-	\$ 47	\$ 1,599
17631-631000-888106-695000	Parking Services-One Day Permit		-	-	192,627
17631-631000-888108-695000	Parking Serv-1 Day Permit-Paylot A		-	-	86,138
17631-631000-888109-695000	Parking Serv-1 Day Permit-Paylot B		-	-	90,245
17631-631000-888120-695000	Parking Services-Public Transp PY		-	1,975	-
17630-631000-888130-695000	Parking Services-SouthTemple Meters		-	45	-
17900-900852-888150-699000	Student Transportation Fee - CY		50,000	-	-
17901-900852-888150-699000	Student Transportation Fee - PY		6,303	(49)	5,152
17901-000000-889000-000000	Student Transportation Fee - PY		-	49	-
17361-380240-889000-490200	Process Oriented Guided Inq Learn		5,000	-	5,000
TOTAL 8800 - LOCAL REVEN	NUES	\$	205,198	\$ 68,333	\$ 994,515
TOTAL REVENUES		\$	64,030,265	\$ 61,688,005	\$ 105,517,934
8900 - OTHER FINANCING					
17631-631000-898001-731000	Interfund Transfers-In Parking-Rev Generated	\$	1,100,708	\$ -	\$ _
17631-631000-898001-731000	Interfund Transfers-In Parking-New Res Alloc		250,000	-	-
17631-631000-898002-731000	Intrafund Transfers-In Parking-CARES Act		1,186,193	-	-
17631-631000-898002-731000	Intrafund Transfers-In-Parking Services		-	2,911,382	2,050,616
17900-900852-898002-731000	Intrafund Transfers-In-Student Transp Fee CY		-	-	500,000
TOTAL 8900 - OTHER FINAN	CING SOURCES	\$	2,536,901	\$ 2,911,382	\$ 2,550,616
TOTAL REVENUES & OTHER	R FINANCING SOURCES	\$	66,567,166	\$ 64,599,387	\$ 108,068,550
TOTAL REVENUES, OTHER & NET BEGINNING BALANC	· · · · · · · · · · · · · · · · · · ·	\$	69,931,568	\$ 67,963,789	\$ 114,444,342

DESCRIPTION OF EXPENDITURE	ADOPTED BUDGET 2020-21	EXI	ACTUAL PENDITURES 2020-21	ADOPTED BUDGET 2021-22	DIFFERENCE BETWEEN (CURR-PREV)		
ACADEMIC SALARIES							
1100 - Instr Salaries, Contract/Regular 1200 - Noninstr Salaries, Contract/Regular 1300 - Instructional Salaries, Hourly 1400 - Noninstructional Salaries, Hourly	\$ 392,463 4,358,032 92,250 3,822,875	\$	319,572 4,152,825 447,849 2,603,946	\$ 349,585 4,542,699 6,455,320 3,203,583	\$	(42,878) 184,667 6,363,070 (619,292)	
1000 TOTAL ACADEMIC SALARIES	\$ 8,665,620	\$	7,524,192	\$ 14,551,187	\$	5,885,567	
CLASSIFIED-OTH NON ACAD SALARIES							
2100 - Noninstructional Salaries, Regular 2200 - Instructional Aides, Regular 2300 - Short-Term, Hourly, Noninstr 2400 - Instr Aides, Hourly, Direct Instr 2500 - Instr Aides, Reg, Non Direct Instr 2600 - Instr Aides, Hrly, Non-Direct Instr	\$ 10,077,495 891,747 3,668,024 2,136,318 32,356	\$	9,160,582 768,940 5,835,924 1,744,253 31,740 45,053	\$ 11,409,824 841,018 4,751,571 2,537,616 33,327	\$	1,332,329 (50,729) 1,083,547 401,298 971	
2000 TOTAL CLASSIFIED-OTH NON ACAD SALARIES	\$ 16,805,940	\$	17,586,492	\$ 19,573,356	\$	2,767,416	
EMPLOYEE BENEFITS							
3100 - STRS 3200 - PERS 3300 - OASDI/Medicare 3400 - Health and Welfare Benefits 3500 - State Unemployment Insurance 3600 - Workers' Compensation Insurance 3700 - Cash-In-Lieu of Benefits 3800 - Alternative Retirement Plan	\$ 1,244,002 2,331,072 1,088,452 2,229,678 13,295 361,375 84,746 172,624	\$	1,658,674 2,159,321 1,251,555 1,957,238 41,790 374,459 13 107,368	\$ 1,958,760 2,985,059 1,334,172 2,544,922 880,898 498,780 10,142 228,028	\$	714,758 653,987 245,720 315,244 867,603 137,405 (74,604) 55,404	
3000 TOTAL EMPLOYEE BENEFITS	\$ 7,525,244	\$	7,550,418	\$ 10,440,761	\$	2,915,517	
SUPPLIES AND MATERIALS							
4100 - Textbooks 4200 - Books, Magazines and Periodicals 4300 - Instr Supplies and Materials 4400 - Software 4500 - Noninstr Supplies and Materials 4700 - Food Supplies	\$ 46,974 65,820 6,074,473 24,012 900,383 124,299	\$	53,903 58,317 1,409,016 11,880 1,250,792 74,154	\$ 77,872 57,600 6,970,111 12,857 734,689 550,536	\$	30,898 (8,220) 895,638 (11,155) (165,694) 426,237	
4000 TOTAL SUPPLIES AND MATERIALS	\$ 7,235,961	\$	2,858,062	\$ 8,403,665	\$	1,167,704	

DESCRIPTION OF EXPENDITURE	ADOPTED BUDGET 2020-21	EX	ACTUAL PENDITURES 2020-21	ADOPTED BUDGET 2021-22	Ī	FFERENCE BETWEEN URR-PREV)
OTHER OPERATING EXPENSES AND SRVS						
5100 - Contracts for Personal Services 5200 - Travel and Conference Expenses 5300 - Dues and Memberships	\$ 385,236 705,914 6,000	\$	50,770 128,345 6,305	\$ 336,157 624,803 -	\$	(49,079) (81,111) (6,000)
5400 - Insurance 5500 - Utilities and Housekeeping Services 5600 - Contracts, Rents, Leases, Repairs 5800 - Other Services and Expenses 5900 - Indirect Costs	2,000 549,059 1,598,846 16,444,610 500,524		914,770 1,518,660 3,424,519 2,178,358	2,000 785,775 5,052,270 38,224,981 4,358,562		236,716 3,453,424 21,780,371 3,858,038
5000 TOTAL OTHER OPERATING EXPENSES AND SRVS	\$ 20,192,189	\$	8,221,727	\$ 49,384,548	\$	29,192,359
CAPITAL OUTLAY						
6200 - Buildings 6300 - Library Books	\$ 147,115 110,365	\$	582,987 55,004	\$ 185,085 110,365	\$	37,970 -
6400 - Equipment	2,118,125		3,613,115	2,647,122		528,997
6000 TOTAL CAPITAL OUTLAY	\$ 2,375,605	\$	4,251,106	\$ 2,942,572	\$	566,967
OTHER OUTGO						
7200 - Intrafund Transfers-Out 7300 - Interfund Transfers-Out 7500 - Student Financial Aid 7600 - Other Student Aid	\$ 1,186,193 3,231,505 1,592,918 1,120,393	\$	2,911,382 8,310,612 1,959,970 414,036	\$ 2,550,616 3,855,298 1,389,130 1,353,209	\$	1,364,423 623,793 (203,788) 232,816
7000 TOTAL OTHER OUTGO	\$ 7,131,009	\$	13,596,000	\$ 9,148,253	\$	2,017,244
1000 - 7000 TOTAL EXPENDITURES	\$ 69,931,568	\$	61,587,997	\$ 114,444,342	\$	44,512,774
FUND BALANCES						
792001 - Restricted Fund Balance - Parking 792002 - Restricted Fund Balance - Lottery	\$ -	\$	650,449 5,725,343	\$ -	\$	-
7900 TOTAL FUND BALANCES	\$ 	\$	6,375,792	\$ -	\$	-
TOTAL EXPENDITURES PLUS FUND BALANCE	\$ 69,931,568	\$	67,963,789	\$ 114,444,342	\$	44,520,329

## MT. SAN ANTONIO COLLEGE 33 - CHILD DEVELOPMENT FUND REVENUES

	ACCOUNT DESCRIPTION	ADOPTED BUDGET 2020-21	ACTUAL INCOME 2020-21	ADOPTED BUDGET 2021-22
CURRENT ASSETS				
33000-000000-9110-000000 33000-000000-9200-000000	Cash and Cash Equivalent Accounts Receivable	\$ 754,276 307,688	\$ 754,276 307,688	\$ 1,289,168 62,404
TOTAL CURRENT ASSETS		\$ 1,061,964	\$ 1,061,964	\$ 1,351,572
CURRENT LIABILITIES				
33000-000000-9500-000000 33000-000000-9650-000000	Accounts Payable Deferred Revenue	\$ 60,405 24,397	\$ 60,405 24,397	\$ 49,421 81,727
TOTAL CURRENT LIABILITIE	s	\$ 84,802	\$ 84,802	\$ 131,148
TOTAL NET BEGINNING BAL	ANCE	\$ 977,162	\$ 977,162	\$ 1,220,424
	CLASSIFICATION OF REVENUES			
8100 - FEDERAL REVENUES				
33550-336080-812000-692000 33551-336080-812000-692000 33552-336080-812000-692000 33579-336080-812000-692000 33530-336080-819000-692000 33610-336080-812000-692000	Parent in School Program 19/20 Parent in School Program 20/21 Parent in School Program 21/22 Early Head Start CC Federal and State Food Prog Child Development Center	\$ 39,961 357,686 - 91,800 -	\$ 39,961 317,680 - 91,800 -	\$ 40,006 357,686 92,920 109,943 57,330
TOTAL 8100 - FEDERAL REV	ENUES	\$ 489,447	\$ 449,441	\$ 657,885
8600 - STATE REVENUES				
33400-336080-862900-692000 33590-336080-862900-692000 33600-336080-862900-692000 33500-336080-865900-692000 33501-336080-865900-692000 33520-336080-865900-692000	Child Care Tax Bailout LA Universal Preschool/QRIS Child 360 CSPP Block Grant California State Preschool Program CA State Presch Prog-Prior Year General Child Care and Dev Programs	\$ 100,907 24,397 - 600,268 - 1,077,593	\$ 100,907 - 11,984 615,506 - 1,091,925	\$ 100,907 24,397 - 600,268 - 1,077,593
33521-336080-865900-692000 33530-336080-865900-692000 33890-960140-869001-692000	Gen Child Care Prog-Prior Year CC Federal and State Food Prog CalSTRS On-behalf Payments	-	- - 19,503	- 5,057 -
TOTAL 8600 - STATE REVEN	JES	\$ 1,803,165	\$ 1,839,825	\$ 1,808,222
8800 - LOCAL REVENUES				
33000-000000-886000-000000 33000-000000-886200-000000 33000-336080-887100-692000	Interest and Investment Income Fair Value Invesment Income Child Development Services	\$ 10,859 - 145,000	\$ 4,629 (7,274) 500	\$ 5,000 - 200,000
TOTAL 8800 - LOCAL REVEN	UES	\$ 155,859	\$ (2,145)	\$ 205,000

## MT. SAN ANTONIO COLLEGE 33 - CHILD DEVELOPMENT FUND REVENUES

	ACCOUNT DESCRIPTION	-	ADOPTED BUDGET 2020-21	ACTUAL INCOME 2020-21	-	ADOPTED BUDGET 2021-22
8900 - OTHER FINANCING SOU	RCES					
33000-336080-898001-731000 33000-336080-898001-731000	Interfund Transfers-In - HEERF-Inst Interfund Transfers-In - HEERF-MIS	\$	-	\$ 8,888 286,126	\$	-
TOTAL 8900 - OTHER FINANC	CING SOURCES	\$		\$ 295,014	\$	
TOTAL REVENUES & OTHER	FINANCING SOURCES	\$	2,448,471	\$ 2,582,135	\$	2,671,107
TOTAL REVENUES, OTHER F & NET BEGINNING BALANCE		\$	3,425,633	\$ 3,559,297	\$	3,891,531

## MT. SAN ANTONIO COLLEGE 33 - CHILD DEVELOPMENT FUND EXPENDITURES

	ADOPTED BUDGET	EXI	ACTUAL PENDITURES	ADOPTED BUDGET	DIFFERENCE BETWEEN		
DESCRIPTION OF EXPENDITURE	2020-21		2020-21	2021-22	(CU	RR-PREV)	
CLASSIFIED-OTH NON ACAD SALARIES							
2100 - Noninstructional Salaries, Regular 2300 - Short-Term, Hourly, Noninstr	\$ 1,123,242 604,645	\$	1,068,569 614,480	\$ 1,151,197 557,162	\$	27,955 (47,483)	
2000 TOTAL CLASSIFIED-OTH NON ACAD SALARIES	\$ 1,727,887	\$	1,683,049	\$ 1,708,359	\$	(19,528)	
EMPLOYEE BENEFITS							
3100 - STRS 3200 - PERS 3300 - OASDI/Medicare 3400 - Health and Welfare Benefits 3500 - State Unemployment Insurance 3600 - Workers' Compensation Insurance 3800 - Alternative Retirement Plan	\$ 32,546 190,433 82,376 259,634 867 25,785 18,219	\$	51,867 195,441 80,364 251,787 804 25,151 13,800	\$ 34,098 217,163 91,870 258,330 850 25,716 16,660	\$	1,552 26,730 9,494 (1,304) (17) (69) (1,559)	
3000 TOTAL EMPLOYEE BENEFITS	\$ 609,860	\$	619,214	\$ 644,687	\$	34,827	
SUPPLIES AND MATERIALS							
4300 - Instr Supplies and Materials 4500 - Noninstr Supplies and Materials	\$ - 46,096	\$	6,237 1,782	\$ 46,090	\$	(6)	
4000 TOTAL SUPPLIES AND MATERIALS	\$ 46,096	\$	8,019	\$ 46,090	\$	(6)	
OTHER OPERATING EXPENSES AND SRVS							
5200 - Travel and Conference Expenses 5400 - Insurance 5600 - Contracts, Rents, Leases, Repairs 5800 - Other Services and Expenses	\$ 4,000 530 2,335 42,126	\$	(2,091) - 3,299 11,922	\$ 4,000 530 2,335 505,556	\$	- - - 463,430	
5000 TOTAL OTHER OPERATING EXPENSES AND SRVS	\$ 48,991	\$	13,130	\$ 512,421	\$	463,430	
CAPITAL OUTLAY							
6400 - Equipment	\$ 15,637	\$	15,461	\$ 20,968	\$	5,331	
6000 TOTAL CAPITAL OUTLAY	\$ 15,637	\$	15,461	\$ 20,968	\$	5,331	
1000 - 7000 TOTAL EXPENDITURES	\$ 2,448,471	\$	2,338,873	\$ 2,932,525	\$	484,054	
FUND BALANCES							
792003 - Restr Fund Bal-Child Development 794003 - Assigned Fund Bal-Child Development	\$ 27,145 950,017	\$	27,145 1,193,279	\$ 27,288 931,718	\$	143 (18,299)	
7900 TOTAL FUND BALANCES	\$ 977,162	\$	1,220,424	\$ 959,006	\$	(18,156)	
TOTAL EXPENDITURES PLUS FUND BALANCE	\$ 3,425,633	\$	3,559,297	\$ 3,891,531	\$	465,898	

## MT. SAN ANTONIO COLLEGE 34 - FARM OPERATIONS FUND REVENUES

	ACCOUNT DESCRIPTION	В	DOPTED BUDGET 2020-21	ACTUAL INCOME 2020-21	В	DOPTED BUDGET 2021-22
CURRENT ASSETS						
34000-000000-9110-000000 34000-000000-9200-000000	Cash and Cash Equivalent Accounts Receivable	\$	133,828 1,261	\$ 133,828 1,261	\$	212,589 2,596
TOTAL CURRENT ASSETS		\$	135,089	\$ 135,089	\$	215,185
CURRENT LIABILITIES						
34000-000000-9520-000000 34000-000000-9551-000000	Accounts Payable Sales Tax Payable	\$	4,719 920	\$ 4,719 920	\$	3,876 2,169
TOTAL CURRENT LIABILITIE	s	\$	5,639	\$ 5,639	\$	6,045
TOTAL NET BEGINNING BAL	ANCE	\$	129,450	\$ 129,450	\$	209,140
	CLASSIFICATION OF REVENUES					
8800 - LOCAL REVENUES						
34000-314610-884300-693000 34000-314610-884400-693000 34000-314610-884500-693000 34000-314610-884600-693000 34000-314690-884700-693000 34000-000000-886000-000000 34000-000000-886200-000000 34000-314610-889003-693000	Sales-Farm Operations/Beef Sales-Farm Operations/Horse Sales-Farm Operations/Sheep Sales-Farm Operations/Swine Sales-Farm Operations/Horticulture Interest and Investment Income Fair Value Investment Income Salvaged Materials	\$	14,000 8,000 13,000 4,000 75,000 3,000 - 1,300	\$ 21,086 10,330 15,499 4,529 53,341 874 (1,179) 688	\$	14,000 8,000 13,000 4,000 75,000 1,000
TOTAL 8800 - LOCAL REVEN	UES	\$	118,300	\$ 105,168	\$	116,300
TOTAL REVENUES		\$	118,300	\$ 105,168	\$	116,300
8900 - OTHER FINANCING SOU	RCES_					
34000-314610-898001-693000 34000-314610-898001-731000	Interfund Transfers-In - Farm Operations Interfund Transfers-In - HEERF-Inst	\$	79,000 -	\$ 79,000 97,446	\$	79,000 -
TOTAL 8900 - OTHER FINANC	CING SOURCES	\$	79,000	\$ 176,446	\$	79,000
TOTAL REVENUES & OTHER	FINANCING SOURCES	\$	197,300	\$ 281,614	\$	195,300
TOTAL REVENUES, OTHER F & NET BEGINNING BALANCE	•	\$	326,750	\$ 411,064	\$	404,440

## MT. SAN ANTONIO COLLEGE 34 - FARM OPERATIONS FUND EXPENDITURES

DESCRIPTION OF EXPENDITURE	ADOPTED BUDGET 2020-21	EXF	ACTUAL PENDITURES 2020-21	ADOPTED BUDGET 2021-22	В	FERENCE ETWEEN RR-PREV)
CLASSIFIED-OTH NON ACAD SALARIES						
2300 - Short-Term, Hourly, Noninstr	\$ 5,761	\$	5,760	\$ -	\$	(5,761)
2000 TOTAL CLASSIFIED-OTH NON ACAD SALARIES	\$ 5,761	\$	5,760	\$ <del>-</del>	\$	(5,761)
EMPLOYEE BENEFITS						
3300 - OASDI/Medicare 3500 - State Unemployment Insurance 3600 - Workers' Compensation Insurance 3800 - Alternative Retirement Plan	\$ 86 3 86 173	\$	86 3 86 173	\$ - - - -	\$	(86) (3) (86) (173)
3000 TOTAL EMPLOYEE BENEFITS	\$ 348	\$	348	\$ -	\$	(348)
SUPPLIES AND MATERIALS						
4500 - Noninstr Supplies and Materials	\$ 225,641	\$	172,132	\$ 178,700	\$	(46,941)
4000 TOTAL SUPPLIES AND MATERIALS	\$ 225,641	\$	172,132	\$ 178,700	\$	(46,941)
OTHER OPERATING EXPENSES AND SRVS						
5500 - Utilities and Housekeeping Services 5600 - Contracts, Rents, Leases, Repairs 5800 - Other Services and Expenses	\$ 500 3,350 16,000	\$	418 7,368 15,898	\$ 100 1,500 90,869	\$	(400) (1,850) 74,869
5000 TOTAL OTHER OPERATING EXPENSES AND SRVS	\$ 19,850	\$	23,684	\$ 92,469	\$	72,619
CAPITAL OUTLAY						
6400 - Equipment	\$ 14,400	\$	-	\$ 5,000	\$	(9,400)
6000 TOTAL CAPITAL OUTLAY	\$ 14,400	\$	<del>-</del>	\$ 5,000	\$	(9,400)
1000 - 7000 TOTAL EXPENDITURES	\$ 266,000	\$	201,924	\$ 276,169	\$	10,169
FUND BALANCES						
794004 - Assigned Fund Bal-Farm Operation	\$ 60,750	\$	209,140	\$ 128,271	\$	67,521
7900 TOTAL FUND BALANCES	\$ 60,750	\$	209,140	\$ 128,271	\$	67,521
TOTAL EXPENDITURES PLUS FUND BALANCE	\$ 326,750	\$	411,064	\$ 404,440	\$	77,690

## MT. SAN ANTONIO COLLEGE 39 - HEALTH SERVICES FUND REVENUES

	ACCOUNT DESCRIPTION	ADOPTED BUDGET 2020-21	ACTUAL INCOME 2020-21	ADOPTED BUDGET 2021-22
CURRENT ASSETS				
39000-000000-9110-000000 39000-000000-9200-000000	Cash and Cash Equivalent Accounts Receivable	\$ 1,513,475 10,100	\$ 1,513,475 10,100	\$ 1,605,720 17,641
TOTAL CURRENT ASSETS		\$ 1,523,575	\$ 1,523,575	\$ 1,623,361
<b>CURRENT LIABILITIES</b>				
39000-000000-9500-000000 39000-000000-9656-000000	Accounts Payable Deferred Revenue - Student Health Fees	\$ 5,458 191,516	\$ 5,458 191,516	\$ 2,159 199,158
TOTAL CURRENT LIABILITIES	S	\$ 196,974	\$ 196,974	\$ 201,317
TOTAL NET BEGINNING BAL	ANCE	\$ 1,326,601	\$ 1,326,601	\$ 1,422,044
	CLASSIFICATION OF REVENUES			
8800 - LOCAL REVENUES				
39000-000000-886000-000000 39000-000000-886200-000000 39000-534000-887610-644000	Interest and Investment Income Fair Value Investment Income Health Fees-CY	\$ 33,000 - 1,270,000	\$ 11,368 (9,019)	\$ 11,000 - 1,270,000
39000-534000-887611-644000 39000-534000-887612-644000 39000-534000-887613-644000	Health Fees-Summer Health Fees-Fall Health Fees-Winter	- - -	201,035 478,445 228,816	- - -
39000-534000-887614-644000 39000-534000-887620-644000 39000-534000-887631-644000	Health Fees-Spring Health Fees-PY Financial Aid Health Fees-Summer	- - -	468,669 85,077 (38,535)	- - -
39000-534000-887632-644000 39000-534000-887633-644000 39000-534000-887634-644000 39000-534000-887640-644000	Financial Aid Health Fees-Fall Financial Aid Health Fees-Winter Financial Aid Health Fees-Spring Financial Aid Health Fees-PY	-	(73,105) (46,884) (81,564) 315	- - -
39000-534000-887640-644000 39000-000000-889000-000000 39000-534000-889000-644000	Other Local Revenues Other Local Revenues	65,000	120 12,436	- - 80,000
TOTAL 8800 - LOCAL REVEN	JES	\$ 1,368,000	\$ 1,237,174	\$ 1,361,000
TOTAL REVENUES		\$ 1,368,000	\$ 1,237,174	\$ 1,361,000
8900 - OTHER FINANCING SOU	RCES			
39000-534000-898001-731000	Interfund Transfers-In - HEERF-Inst	\$ -	\$ 226,585	\$ -
TOTAL 8900 - OTHER FINANC	ING SOURCES	\$ 	\$ 226,585	\$ -
TOTAL REVENUES & OTHER	FINANCING SOURCES	\$ 1,368,000	\$ 1,463,759	\$ 1,361,000
TOTAL REVENUES, OTHER F & NET BEGINNING BALANCE	•	\$ 2,694,601	\$ 2,790,360	\$ 2,783,044

## MT. SAN ANTONIO COLLEGE 39 - HEALTH SERVICES FUND EXPENDITURES

	ADOPTED BUDGET	EXI	ACTUAL PENDITURES	ADOPTED BUDGET	В	FERENCE ETWEEN
DESCRIPTION OF EXPENDITURE	2020-21		2020-21	2021-22	(CL	IRR-PREV)
CLASSIFIED-OTH NON ACAD SALARIES						
2100 - Noninstructional Salaries, Regular 2300 - Short-Term, Hourly, Noninstr	\$ 886,207 24,000	\$	869,409 19,608	\$ 897,440 21,000	\$	11,233 (3,000)
2000 TOTAL CLASSIFIED-OTH NON ACAD SALARIES	\$ 910,207	\$	889,017	\$ 918,440	\$	8,233
EMPLOYEE BENEFITS						
3200 - PERS 3300 - OASDI/Medicare 3400 - Health and Welfare Benefits 3500 - State Unemployment Insurance 3600 - Workers' Compensation Insurance	\$ 183,239 68,155 130,136 457 13,562	\$	178,018 65,680 140,092 445 13,246	\$ 205,374 69,059 154,842 463 13,885	\$	22,135 904 24,706 6 323
3800 - Alternative Retirement Plan	720		588	 630		(90)
3000 TOTAL EMPLOYEE BENEFITS	\$ 396,269	\$	398,069	\$ 444,253	\$	47,984
SUPPLIES AND MATERIALS						
4200 - Books, Magazines and Periodicals 4500 - Noninstr Supplies and Materials 4600 - Transportation and Vehicle Supplies	\$ 800 48,764 -	\$	800 17,421 -	\$ 800 38,485 -	\$	- (10,279) -
4000 TOTAL SUPPLIES AND MATERIALS	\$ 49,564	\$	18,221	\$ 39,285	\$	(10,279)
OTHER OPERATING EXPENSES AND SRVS						
5300 - Dues and Memberships 5400 - Insurance 5600 - Contracts, Rents, Leases, Repairs 5800 - Other Services and Expenses	\$ 650 40,999 1,400 46,928	\$	600 40,999 80 20,244	\$ 650 40,999 1,400 17,825	\$	- - - (29,103)
5000 TOTAL OTHER OPERATING EXPENSES AND SRVS	\$ 89,977	\$	61,923	\$ 60,874	\$	(29,103)
CAPITAL OUTLAY						
6400 - Equipment	\$ -	\$	1,086	\$ -	\$	-
6000 TOTAL CAPITAL OUTLAY	\$ 	\$	1,086	\$ 	\$	_
1000 - 7000 TOTAL EXPENDITURES	\$ 1,446,017	\$	1,368,316	\$ 1,462,852	\$	16,835
FUND BALANCES						
792004 - Restr Fund Bal-Health Services 795003 - Unassigned Fd Bal-Misc Health Serv	\$ 1,075,788 172,796	\$	1,242,596 179,448	\$ 1,153,805 166,387	\$	78,017 (6,409)
7900 TOTAL FUND BALANCES	\$ 1,248,584	\$	1,422,044	\$ 1,320,192	\$	71,608
TOTAL EXPENDITURES PLUS FUND BALANCE	\$ 2,694,601	\$	2,790,360	\$ 2,783,044	\$	88,443

## MT. SAN ANTONIO COLLEGE 41 - CAPITAL OUTLAY PROJECTS FUND REVENUES

	ACCOUNT DESCRIPTION	ADOPTED BUDGET 2020-21	ACTUAL INCOME 2020-21	ADOPTED BUDGET 2021-22
CURRENT ASSETS				
41000-000000-9110-000000 41052-000000-9131-000000 41000-000000-9200-000000	Cash and Cash Equivalent Cash with Trustee Accounts Receivable	\$ 9,245,279 223,607 1,509,931	\$ 9,245,279 223,607 1,509,931	\$ 1,982,088 223,618 14,466,649
TOTAL CURRENT ASSETS		\$ 10,978,817	\$ 10,978,817	\$ 16,672,355
CURRENT LIABILITIES				
41000-000000-9500-000000 41000-000000-9610-000000	Accounts Payable Due To Other Funds	\$ 51,403	\$ 51,403	\$ 1,972,310 3,395,384
41000-000000-9650-000000 41000-000000-9656-000000	Deferred Revenue Deferred Revenue - Student Fees	915,672 43,524	915,672 43,524	823,771 36,552
TOTAL CURRENT LIABILITIE	s	\$ 1,010,599	\$ 1,010,599	\$ 6,228,017
TOTAL NET BEGINNING BAL	ANCE	\$ 9,968,218	\$ 9,968,218	\$ 10,444,338
	CLASSIFICATION OF REVENUES			
8600 - STATE REVENUES				
41066-700161-862900-710000 41024-940200-862906-710000 41038-940200-862906-710000 41045-940200-862906-710000 41046-940200-862906-710000 41047-940200-862906-710000 41039-940100-862907-710000	Other General Categorical Prog Block Grant-One Time Block Grant-One Time Block Grant-One Time Block Grant-One Time Block Grant-One Time Block Grant-One Time	\$ 89,792 27,217 322,987 118,283 207,711 117,539 32,142	\$ 24,831 24,614 4,250 8,202 6,299 10,805 12,900	\$ 64,961 2,603 318,737 110,081 201,412 106,734 19,242
41026-723020-865900-710000 41009-771180-865900-710000	Other Reimbursable Categorical Prog Other Reimbursable Categorical Prog	73,797	1,673,250 16,338,894	854,750 32,934,903
TOTAL 8600 - STATE REVEN	UES	\$ 989,468	\$ 18,104,045	\$ 34,613,423
8800 - LOCAL REVENUES				
41000-000000-886000-000000 41000-000000-886200-000000 41052-940330-886000-000000	Capital Outlay Projects Fund Fair Value Investment Income COPS	\$ 200,000	\$ 67,768 (11,183) 11	\$ 100,000
41001-800000-888030-000000 41001-800000-888031-000000 41001-800000-888032-000000 41001-800000-888033-000000 41001-800000-888034-000000	Nonresident Capital Outlay Fee Intl-CY NR Capital Outlay Fee Intl-Summer NR Capital Outlay Fee Intl-Fall NR Capital Outlay Fee Intl-Winter NR Capital Outlay Fee Intl-Spring	416,580 - - - -	27,399 137,850 33,700 78,230	331,929 - - - -
41001-800000-888040-000000 41001-800000-888070-000000 41001-800000-888071-000000 41001-800000-888072-000000	Nonresident Capital Outlay Fee Intl-PY NR Capital Outlay Fee Out/State-CY NR Cap Outlay Fee Out/Stat-Summer NR Cap Outlay Fee Out/Stat-Fall	- 177,240 - -	(780) - 4,680 83,145	- 152,895 - -

## MT. SAN ANTONIO COLLEGE 41 - CAPITAL OUTLAY PROJECTS FUND REVENUES

	ACCOUNT DESCRIPTION	-	ADOPTED BUDGET 2020-21	ACTUAL INCOME 2020-21	ADOPTED BUDGET 2021-22
8800 - LOCAL REVENUES (con	tinued)				
41001-800000-888073-000000 41001-800000-888074-000000 41001-800000-888080-000000 41055-700151-889000-710000	NR Cap Outlay Fee Out/Stat-Winter NR Cap Outlay Fee Out/Stat-Spring NR Capital Outlay Fee Out/State-PY Energy Projects - District	\$	- - - 150,000	\$ 22,440 45,870 (3,240) 150,000	\$ - - - -
TOTAL 8800 - LOCAL REVEN	UES	\$	943,820	\$ 635,890	\$ 584,824
TOTAL REVENUES		\$	1,933,288	\$ 18,739,935	\$ 35,198,247
8900 - OTHER FINANCING SOU	IRCES				
41123-700160-891001-710000 41126-700162-891001-710000 41127-700163-891000-710000 41126-700162-898001-731000 41127-700163-898001-731000 41001-800000-898001-000000	Emergency Repair Bldg 80 Emergency Repair Bldg 45 Chilled Water Pipe Replacmt Bldg 6 Emergency Repair Bldg 45 Chilled Water Pipe Replacmt Bldg 6 HEERF-Institutional	\$	45,114 - - - - -	\$ 8,541 - 10,000 10,000 55,530	\$ 1,242 11,445 - -
TOTAL 8900 - OTHER FINANC	CING SOURCES	\$	45,114	\$ 84,071	\$ 12,687
TOTAL REVENUES & OTHER	FINANCING SOURCES	\$	1,978,402	\$ 18,824,006	\$ 35,210,934
TOTAL REVENUES, OTHER F & NET BEGINNING BALANCE	•	\$	11,946,620	\$ 28,792,224	\$ 45,655,272

## MT. SAN ANTONIO COLLEGE 41 - CAPITAL OUTLAY PROJECTS FUND EXPENDITURES

DESCRIPTION OF EXPENDITURE	ADOPTED BUDGET 2020-21	EX	ACTUAL PENDITURES 2020-21	ADOPTED BUDGET 2021-22	ı	FFERENCE BETWEEN URR-PREV)
CLASSIFIED-OTH NON ACAD SALARIES						
2300 - Short-Term, Hourly, Noninstr	\$ 1,411	\$	-	\$ 1,411	\$	-
2000 TOTAL CLASSIFIED-OTH NON ACAD SALARIES	\$ 1,411	\$		\$ 1,411	\$	-
EMPLOYEE BENEFITS						
3300 - OASDI/Medicare 3500 - State Unemployment Insurance 3600 - Workers' Compensation Insurance	\$ 108 1 22	\$	- - -	\$ 108 1 22	\$	- - -
3000 TOTAL EMPLOYEE BENEFITS	\$ 131	\$		\$ 131	\$	
SUPPLIES AND MATERIALS						
4500 - Noninstr Supplies and Materials	\$ 113,328	\$	8,612	\$ 106,175	\$	(7,153)
4000 TOTAL SUPPLIES AND MATERIALS	\$ 113,328	\$	8,612	\$ 106,175	\$	(7,153)
OTHER OPERATING EXPENSES AND SRVS						
5600 - Contracts, Rents, Leases, Repairs	\$ 112,323	\$	94,651	\$ 85,296	\$	(27,027)
5000 TOTAL OTHER OPERATING EXPENSES AND SRVS	\$ 112,323	\$	94,651	\$ 85,296	\$	(27,027)
CAPITAL OUTLAY						
6100 - Sites and Site Improvements 6200 - Buildings 6400 - Equipment	\$ 858,676 1,897,513 7,926,113	\$	16,893 18,178,570 49,160	\$ 712,951 34,908,376 8,914,835	\$	(145,725) 33,010,863 988,722
6000 TOTAL CAPITAL OUTLAY	\$ 10,682,302	\$	18,244,623	\$ 44,536,162	\$	33,853,860
1000 - 7000 TOTAL EXPENDITURES	\$ 10,909,495	\$	18,347,886	\$ 44,729,175	\$	33,819,680
FUND BALANCES						
792005 - Restr Fund Bal-Revenue Lease Bonds 795004 - Unassigned Fund Bal-Capital Outlay	\$ 223,607 813,518	\$	223,618 10,220,720	\$ 223,618 702,479	\$	11 (111,039)
7900 TOTAL FUND BALANCES	\$ 1,037,125	\$	10,444,338	\$ 926,097	\$	(111,028)
TOTAL EXPENDITURES PLUS FUND BALANCE	\$ 11,946,620	\$	28,792,224	\$ 45,655,272	\$	33,708,652

#### MT. SAN ANTONIO COLLEGE 43 - CAPITAL OUTLAY PROJ REDEVELOP FUND REVENUES

	ACCOUNT DESCRIPTION	-	ADOPTED BUDGET 2020-21	ACTUAL INCOME 2020-21	-	ADOPTED BUDGET 2021-22
CURRENT ASSETS						
43000-000000-9110-000000 43000-000000-9200-000000 43000-000000-9310-000000	Cash and Cash Equivalent Accounts Receivable Due From Other Funds	\$	8,056,515 36,961 -	\$ 8,056,515 36,961 -	\$	6,004,361 14,463 3,395,383
TOTAL CURRENT ASSETS		\$	8,093,476	\$ 8,093,476	\$	9,414,207
CURRENT LIABILITIES						
43000-000000-9500-000000	Accounts Payable	\$	-	\$ -	\$	75,380
TOTAL CURRENT LIABILITIE	s	\$		\$ 	\$	75,380
TOTAL NET BEGINNING BAL	ANCE	\$	8,093,476	\$ 8,093,476	\$	9,338,827
	CLASSIFICATION OF REVENUES					
8800 - LOCAL REVENUES						
43000-000000-886000-000000 43000-000000-886200-000000 43016-700521-889000-710000	Interest Income Fair Value Investment Income RDA-Various	\$	100,000	\$ 55,554 (33,878) 1,439,888	\$	50,000 - -
TOTAL 8800 - LOCAL REVEN	UES	\$	100,000	\$ 1,461,564	\$	50,000
TOTAL REVENUES		\$	100,000	\$ 1,461,564	\$	50,000
TOTAL REVENUES & NET BE	GINNING BALANCE	\$	8,193,476	\$ 9,555,040	\$	9,388,827

## MT. SAN ANTONIO COLLEGE 43 - CAPITAL OUTLAY PROJ REDEVELOP FUND EXPENDITURES

DESCRIPTION OF EXPENDITURE	_	ADOPTED BUDGET 2020-21	ACTUAL EXPENDITURES 2020-21		ADOPTED BUDGET 2021-22		DIFFERENCE BETWEEN (CURR-PREV)	
SUPPLIES AND MATERIALS								
4500 - Noninstr Supplies and Materials	\$	4,624	\$	-	\$	4,624	\$	-
4000 TOTAL SUPPLIES AND MATERIALS	\$	4,624	\$	-	\$	4,624	\$	
CAPITAL OUTLAY								
6100 - Sites and Site Improvements 6200 - Buildings 6400 - Equipment	\$	101,322 8,416 13,886	\$	183,277 8,696 24,240	\$	28,045 278,182 13,184	\$	(73,277) 269,766 (702)
6000 TOTAL CAPITAL OUTLAY	\$	123,624	\$	216,213	\$	319,411	\$	195,787
1000 - 7000 TOTAL EXPENDITURES	\$	128,248	\$	216,213	\$	324,035	\$	195,787
FUND BALANCES								
792009 - Restricted Fund Bal-RDA West Covina 792010 - Restricted Fund Balance-Walnut 792011 - Restricted Fund Bal-RDA La Puente 792012 - Restricted Fund Balance-RDA Covina 792013 - Restricted Fund Bal-RDA Industry 792014 - Restricted Fund Bal-RDA La Verne 792015 - Restricted Fund Bal-RDA Irwindale 792016 - Restricted Fund Bal-RDA Glendora 792017 - Restricted Fund Balance-San Dimas 792018 - Restricted Fund Balance-Pomona 792019 - Restr Fund Bal-RDA Baldwin Park 792020 - Restricted Fund Balance-RDA Various 792021 - Restr Fund Bal-Redevelop Interest	\$	4,433 217,042 16,899 39,291 465,770 147,448 40,895 25,549 72,692 218,659 29,454 6,214,441 572,655	\$	4,433 217,042 16,899 39,291 465,770 147,448 40,895 25,549 72,692 218,659 29,454 7,566,364 494,331	\$	4,433 217,042 16,899 39,291 465,770 147,448 40,895 25,549 72,692 218,659 29,454 7,242,329 544,331	\$	- - - - - - - 1,027,888 5,554
7900 TOTAL FUND BALANCES	\$	8,065,228	\$	9,338,827	\$	9,064,792	\$	1,033,442
TOTAL EXPENDITURES PLUS FUND BALANCE	\$	8,193,476	\$	9,555,040	\$	9,388,827	\$	1,229,229

124

## MT. SAN ANTONIO COLLEGE 44 - 2010 BAN CONSTRUCTION FUND REVENUES

	ACCOUNT DESCRIPTION	Ī	DOPTED BUDGET 2020-21	ACTUAL INCOME 2020-21	,	ADOPTED BUDGET 2021-22
CURRENT ASSETS						
44000-000000-9110-000000 44000-000000-9200-000001	Cash and Cash Equivalent Accounts Receivables	\$	156,107 1,148	\$ 156,107 1,148	\$	118,893 358
TOTAL CURRENT ASSETS		\$	157,255	\$ 157,255	\$	119,251
TOTAL NET BEGINNING BAL	ANCE	\$	157,255	\$ 157,255	\$	119,251
	CLASSIFICATION OF REVENUES					
8800 - LOCAL REVENUES						
44000-000000-886000-000000 44000-000000-886200-000000	Interest Income Fair Value Investment Income	\$	4,000	\$ 1,180 (671)	\$	1,000
TOTAL 8800 - LOCAL REVEN	UES	\$	4,000	\$ 509	\$	1,000
TOTAL REVENUES		\$	4,000	\$ 509	\$	1,000
TOTAL REVENUES & NET BE	GINNING BALANCE	\$	161,255	\$ 157,764	\$	120,251

## MT. SAN ANTONIO COLLEGE 44 - 2010 BAN CONSTRUCTION FUND EXPENDITURES

DESCRIPTION OF EXPENDITURE	BUDGET EXPENDITURES BUD		ADOPTED BUDGET 2021-22	DIFFERENCE BETWEEN (CURR-PREV)			
SUPPLIES AND MATERIALS							
4500 - Noninstr Supplies and Materials	\$ 2,467	\$	2,052	\$	415	\$	(2,052)
4000 TOTAL SUPPLIES AND MATERIALS	\$ 2,467	\$	2,052	\$	415	\$	(2,052)
OTHER OPERATING EXPENSES AND SRVS							
5600 - Contracts, Rents, Leases, Repairs 5700 - Legal, Elections and Audit Expenses	\$ 1,554 67,766	\$	33,570	\$	1,554 34,196	\$	(33,570)
5000 TOTAL OTHER OPERATING EXPENSES AND SRVS	\$ 69,320	\$	33,570	\$	35,750	\$	(33,570)
CAPITAL OUTLAY							
6100 - Sites and Site Improvements 6200 - Buildings 6400 - Equipment	\$ 2,102 36,183 13,762	\$	2,607 (1,082) 1,366	\$	3,225 33,535 12,396	\$	1,123 (2,648) (1,366)
6000 TOTAL CAPITAL OUTLAY	\$ 52,047	\$	2,891	\$	49,156	\$	(2,891)
1000 - 7000 TOTAL EXPENDITURES	\$ 123,834	\$	38,513	\$	85,321	\$	(38,513)
FUND BALANCES							
792023 - Restricted Fund Bal-BAN Interest	\$ 37,421	\$	119,251	\$	34,930	\$	(2,491)
7900 TOTAL FUND BALANCES	\$ 37,421	\$	119,251	\$	34,930	\$	(2,491)
TOTAL EXPENDITURES PLUS FUND BALANCE	\$ 161,255	\$	157,764	\$	120,251	\$	(41,004)

#### MT. SAN ANTONIO COLLEGE 45 - BOND CONSTRUCTION SERIES 2013A FUND REVENUES

	ACCOUNT DESCRIPTION	-	ADOPTED BUDGET 2020-21	ACTUAL INCOME 2020-21	_	ADOPTED BUDGET 2021-22
CURRENT ASSETS						
45000-000000-9110-000000 45000-000000-9200-000000	Cash and Cash Equivalent Accounts Receivable	\$	4,623,110 26,821	\$ 4,623,110 26,821	\$	3,943,943 7,071
TOTAL CURRENT ASSETS		\$	4,649,931	\$ 4,649,931	\$	3,951,014
CURRENT LIABILITIES						
45000-000000-95000-000000	Accounts Payable	\$	185,921	\$ 185,921	\$	33,513
TOTAL CURRENT LIABILITIE	S	\$	185,921	\$ 185,921	\$	33,513
TOTAL NET BEGINNING BAL	ANCE	\$	4,464,010	\$ 4,464,010	\$	3,917,501
	CLASSIFICATION OF REVENUES					
8800 - LOCAL REVENUES						
45000-000000-886000-000000 45000-000000-886200-000000	Interest Income Fair Value Investment Income	\$	75,000 -	\$ 31,697 (22,253)	\$	30,000
TOTAL 8800 - LOCAL REVEN	UES	\$	75,000	\$ 9,444	\$	30,000
TOTAL REVENUES		\$	75,000	\$ 9,444	\$	30,000
TOTAL REVENUES & NET BE	GINNING BALANCE	\$	4,539,010	\$ 4,473,454	\$	3,947,501

## MT. SAN ANTONIO COLLEGE 45 - BOND CONSTRUCTION SERIES 2013A FUND EXPENDITURES

	ADOPTED BUDGET	EX	ACTUAL PENDITURES	ADOPTED BUDGET	В	FERENCE ETWEEN
DESCRIPTION OF EXPENDITURE	2020-21		2020-21	2021-22	(Ct	JRR-PREV)
SUPPLIES AND MATERIALS						
4500 - Noninstr Supplies and Materials	\$ 7,760	\$	1,427	\$ 2,346	\$	(5,414)
4000 TOTAL SUPPLIES AND MATERIALS	\$ 7,760	\$	1,427	\$ 2,346	\$	(5,414)
OTHER OPERATING EXPENSES AND SRVS						
5600 - Contracts, Rents, Leases, Repairs 5800 - Other Services and Expenses	\$ 81,950 15,116	\$	6,000 899	\$ 75,950 13,078	\$	(6,000) (2,038)
5000 TOTAL OTHER OPERATING EXPENSES AND SRVS	\$ 97,066	\$	6,899	\$ 89,028	\$	(8,038)
CAPITAL OUTLAY						
6100 - Sites and Site Improvements 6200 - Buildings 6400 - Equipment	\$ 370,834 3,321,932 465,307	\$	136,738 395,639 15,250	\$ 341,787 3,036,671 417,114	\$	(29,047) (285,261) (48,193)
6000 TOTAL CAPITAL OUTLAY	\$ 4,158,073	\$	547,627	\$ 3,795,572	\$	(362,501)
1000 - 7000 TOTAL EXPENDITURES	\$ 4,262,899	\$	555,953	\$ 3,886,946	\$	(375,953)
FUND BALANCES						
792006 - Restricted Fund Bal-Bond Projects 792007 - Restricted Fund Bal-Bond Interest	\$ - 276,111	\$	3,697,477 220,024	\$ 60,555	\$	- (215,556)
7900 TOTAL FUND BALANCES	\$ 276,111	\$	3,917,501	\$ 60,555	\$	(215,556)
TOTAL EXPENDITURES PLUS FUND BALANCE	\$ 4,539,010	\$	4,473,454	\$ 3,947,501	\$	(591,509)

## MT. SAN ANTONIO COLLEGE 46 - BOND CONSTRUCTION SERIES 2015C FUND REVENUES

	ACCOUNT DESCRIPTION	E	DOPTED BUDGET 2020-21	ACTUAL INCOME 2021-21	E	DOPTED BUDGET 2021-22
CURRENT ASSETS						
46000-000000-9110-000000 46000-000000-9200-000000	Cash and Cash Equivalent Accounts Receivable	\$	404,265 3,135	\$ 404,265 3,135	\$	407,540 784
TOTAL CURRENT ASSETS		\$	407,400	\$ 407,400	\$	408,324
CURRENT LIABILITIES						
46000-000000-9500-000000	Accounts Payable	\$	-	\$ -	\$	-
TOTAL CURRENT LIABILITIE	s	\$	-	\$ 	\$	
TOTAL NET BEGINNING BAL	ANCE	\$	407,400	\$ 407,400	\$	408,324
	CLASSIFICATION OF REVENUES					
8800 - LOCAL REVENUES						
46000-000000-886000-000000 46000-000000-886200-000000	Interest Income Fair Value Invesment Income	\$	10,000	\$ 3,223 (2,299)	\$	3,000
TOTAL 8800 - LOCAL REVEN	UES	\$	10,000	\$ 924	\$	3,000
TOTAL REVENUES		\$	10,000	\$ 924	\$	3,000
TOTAL REVENUES & NET BE	EGINNING BALANCE	\$	417,400	\$ 408,324	\$	411,324

## MT. SAN ANTONIO COLLEGE 46 - BOND CONSTRUCTION SERIES 2015C FUND EXPENDITURES

DESCRIPTION OF EXPENDITURE		ADOPTED ACTUAL BUDGET EXPENDITURES 2020-21 2020-21		ADOPTED BUDGET 2021-22	В	FERENCE ETWEEN JRR-PREV)	
CAPITAL OUTLAY							
6200 - Buildings	\$	136,281	\$	-	\$ 136,281	\$	-
6000 TOTAL CAPITAL OUTLAY	\$	136,281	\$	-	\$ 136,281	\$	-
1000 - 7000 TOTAL EXPENDITURES	\$	136,281	\$		\$ 136,281	\$	
FUND BALANCES							
792006 - Restricted Fund Bal-Bond Projects 792007 - Restricted Fund Bal-Bond Interest	\$	- 281,119	\$	136,281 272,043	\$ - 275,043	\$	- (6,076)
7900 TOTAL FUND BALANCES	\$	281,119	\$	408,324	\$ 275,043	\$	(6,076)
TOTAL EXPENDITURES PLUS FUND BALANCE	\$	417,400	\$	408,324	\$ 411,324	\$	(6,076)

## MT. SAN ANTONIO COLLEGE 47 - 2017 BAN CONSTRUCTION FUND REVENUES

	ACCOUNT DESCRIPTION	ADOPTED BUDGET 2020-210	ACTUAL INCOME 2020-21	ADOPTED BUDGET 2021-22
CURRENT ASSETS				
47000-000000-9110-000000 47000-000000-9200-000000	Cash and Cash Equivalent Accounts Receivable	\$ 3,952,560 25,686	\$ 3,952,560 25,686	\$ 2,361,113 6,935
TOTAL CURRENT ASSETS		\$ 3,978,246	\$ 3,978,246	\$ 2,368,048
CURRENT LIABILITIES				
47000-000000-9500-000000	Accounts Payable	\$ 191,878	\$ 191,878	\$ 52,732
TOTAL CURRENT LIABILITIE	s	\$ 191,878	\$ 191,878	\$ 52,732
TOTAL NET BEGINNING BAL	ANCE	\$ 3,786,368	\$ 3,786,368	\$ 2,315,316
	CLASSIFICATION OF REVENUES			
8800 - LOCAL REVENUES				
47000-000000-886000-000000 47000-000000-886200-000000	Interest Income Fair Value Investment Income	\$ 40,000	\$ 25,718 (13,322)	\$ 20,000
TOTAL 8800 - LOCAL REVEN	UES	\$ 40,000	\$ 12,396	\$ 20,000
TOTAL REVENUES		\$ 40,000	\$ 12,396	\$ 20,000
TOTAL REVENUES & NET BE	EGINNING BALANCE	\$ 3,826,368	\$ 3,798,764	\$ 2,335,316

#### MT. SAN ANTONIO COLLEGE 47 - 2017 BAN CONSTRUCTION FUND EXPENDITURES

2 <b>1</b> 16,805 \$	2020-21		2021-22	٠,٥	URR-PREV)
16,805 \$					
16,805 \$	500	•	40.075	•	(500)
	530	\$	16,275	\$	(530)
16,805 \$	530	\$	16,275	\$	(530)
- \$	•	\$	-	\$	-
,	•		•		(60,350)
•	39,858		•		142
5,108	-		5,108		-
11,407 \$	67,676	\$	151,199	\$	(60,208)
53,229 \$	811,444	\$	598,631	\$	(754,598)
	570,378	•	942,836	·	(664,114)
03,342	33,420		99,344		(3,998)
63,521 \$	1,415,242	\$	1,640,811	\$	(1,422,710)
91,733 \$	1,483,448	\$	1,808,285	\$	(1,483,448)
9,442 \$	1,817,727	\$	9,442	\$	_
25,193	497,589	•	517,589		(7,604)
34,635 \$	2,315,316	\$	527,031	\$	(7,604)
26,368 \$	3,798,764	\$	2,335,316	\$	(1,491,052)
	65,067 41,232 5,108 11,407 \$ 53,229 \$ 06,950 03,342 63,521 \$ 91,733 \$ 9,442 \$ 25,193 34,635 \$	- \$ 7,468 65,067 20,350 41,232 39,858 5,108 - 11,407 \$ 67,676 53,229 \$ 811,444 06,950 570,378 03,342 33,420 63,521 \$ 1,415,242 91,733 \$ 1,483,448 9,442 \$ 1,817,727 25,193 497,589 34,635 \$ 2,315,316	- \$ 7,468 \$ 20,350 41,232 39,858 5,108 - 111,407 \$ 67,676 \$ \$ 11,407 \$ 67,676 \$ \$ 11,444 \$ 66,950 570,378 03,342 33,420 \$ 63,521 \$ 1,415,242 \$ 91,733 \$ 1,483,448 \$ \$ 1,817,727 \$ 25,193 497,589 \$ 34,635 \$ 2,315,316 \$	- \$ 7,468 \$ 65,067 20,350 104,717 41,232 39,858 41,374 5,108 - 5,108  11,407 \$ 67,676 \$ 151,199  53,229 \$ 811,444 \$ 598,631 06,950 570,378 942,836 03,342 33,420 99,344  63,521 \$ 1,415,242 \$ 1,640,811  91,733 \$ 1,483,448 \$ 1,808,285  9,442 \$ 1,817,727 \$ 9,442 25,193 497,589 517,589  34,635 \$ 2,315,316 \$ 527,031	- \$ 7,468 \$ - \$ 65,067 20,350 104,717 41,232 39,858 41,374 5,108 - 5,108  11,407 \$ 67,676 \$ 151,199 \$  53,229 \$ 811,444 \$ 598,631 \$ 06,950 570,378 942,836 03,342 33,420 99,344  63,521 \$ 1,415,242 \$ 1,640,811 \$  91,733 \$ 1,483,448 \$ 1,808,285 \$  9,442 \$ 25,193 497,589 517,589  34,635 \$ 2,315,316 \$ 527,031 \$

#### MT. SAN ANTONIO COLLEGE 48 - 2019 BAN CONSTRUCTION FUND REVENUES

	ACCOUNT DESCRIPTION	ADOPTED BUDGET 2020-21	ACTUAL INCOME 2020-21	ADOPTED BUDGET 2021-22		
CURRENT ASSETS						
48000-000000-9110-000000 48000-000000-9200-000000	Cash and Cash Equivalent Accounts Receivable	\$ 1,177,871 172,368	\$ 1,177,871 172,368	\$	278,806 162,579	
TOTAL CURRENT ASSETS		\$ 1,350,239	\$ 1,350,239	\$	441,385	
CURRENT LIABILITIES						
48000-000000-9500-000000	Accounts Payable	\$ 341,809	\$ 341,809	\$	735	
TOTAL CURRENT LIABILITIE	s	\$ 341,809	\$ 341,809	\$	735	
TOTAL NET BEGINNING BAL	ANCE	\$ 1,008,430	\$ 1,008,430	\$	440,650	
	CLASSIFICATION OF REVENUES					
8800 - LOCAL REVENUES						
48000-000000-886000-000000 48000-000000-886200-000000	Interest Income Fair Value Investment Income	\$ 15,000 -	\$ 6,381 (1,573)	\$	3,000	
TOTAL 8800 - LOCAL REVEN	UES	\$ 15,000	\$ 4,808	\$	3,000	
TOTAL REVENUES		\$ 15,000	\$ 4,808	\$	3,000	
TOTAL REVENUES & NET BE	EGINNING BALANCE	\$ 1,023,430	\$ 1,013,238	\$	443,650	

## MT. SAN ANTONIO COLLEGE 48 - 2019 BAN CONSTRUCTION FUND EXPENDITURES

DESCRIPTION OF EXPENDITURE	_	ADOPTED BUDGET 2020-21	ACTUAL ENDITURES 2020-21	ADOPTED BUDGET 2021-22		DIFFERENCE BETWEEN (CURR-PREV)	
SUPPLIES AND MATERIALS							
4500 - Noninstr Supplies and Materials	\$	-	\$ 13,256	\$	-	\$	-
4000 TOTAL SUPPLIES AND MATERIALS	\$	-	\$ 13,256	\$	-	\$	-
OTHER OPERATING EXPENSES AND SRVS							
5800 - Other Services and Expenses	\$	3,117	\$ -	\$	3,117	\$	-
5000 TOTAL OTHER OPERATING EXPENSES AND SRVS	\$	3,117	\$ -	\$	3,117	\$	-
CAPITAL OUTLAY							
6100 - Sites and Site Improvements 6200 - Buildings 6400 - Equipment	\$	145,721 628,393 14,395	\$ 16,435 496,613 46,284	\$	129,286 86,636 -	\$	(16,435) (541,757) (14,395)
6000 TOTAL CAPITAL OUTLAY	\$	788,509	\$ 559,332	\$	215,922	\$	(572,587)
1000 - 7000 TOTAL EXPENDITURES	\$	791,626	\$ 572,588	\$	219,039	\$	(572,587)
FUND BALANCES							
792022 - Restricted Fund Bal-BAN Projects 792023 - Restricted Fund Bal-BAN Interest	\$	- 231,804	\$ 219,039 221,611	\$	- 224,611	\$	- (7,193)
7900 TOTAL FUND BALANCES	\$	231,804	\$ 440,650	\$	224,611	\$	(7,193)
TOTAL EXPENDITURES PLUS FUND BALANCE	\$	1,023,430	\$ 1,013,238	\$	443,650	\$	(579,780)

#### MT. SAN ANTONIO COLLEGE 49 - BONDS PROJECTS-ELEC 2018 SERIES 2019A REVENUES

	ACCOUNT DESCRIPTION	ADOPTED BUDGET 2020-21	ACTUAL INCOME 2020-21	ADOPTED BUDGET 2021-22
CURRENT ASSETS				
49000-000000-9110-000000 49000-000000-9200-000000	Cash and Cash Equivalent Accounts Receivable	\$ 200,996,723 1,001,568	\$ 200,996,723 1,001,568	\$ 120,183,358 149,630
TOTAL CURRENT ASSETS		\$ 201,998,291	\$ 201,998,291	\$ 120,332,988
CURRENT LIABILITIES				
49000-000000-9500-000000	Accounts Payable	\$ 10,729,135	\$ 10,729,135	\$ 13,909,247
TOTAL CURRENT LIABILITIE	s	\$ 10,729,135	\$ 10,729,135	\$ 13,909,247
TOTAL NET BEGINNING BAL	ANCE	\$ 191,269,156	\$ 191,269,156	\$ 106,423,741
	CLASSIFICATION OF REVENUES			
8800 - LOCAL REVENUES				
49000-000000-886000-000000 49000-000000-886200-000000	Interest Income Fair Value Invesment Income	\$ 3,000,000	\$ 1,324,581 (678,104)	\$ 1,000,000
TOTAL 8800 - LOCAL REVEN	UES	\$ 3,000,000	\$ 646,477	\$ 1,000,000
TOTAL REVENUES		\$ 3,000,000	\$ 646,477	\$ 1,000,000
TOTAL REVENUES & NET BE	EGINNING BALANCE	\$ 194,269,156	\$ 191,915,633	\$ 107,423,741

#### MT. SAN ANTONIO COLLEGE 49 - BOND CONSTRUCTION SERIES 2019A FUND EXPENDITURES

DESCRIPTION OF EXPENDITURE	ADOPTED ACTUAL BUDGET EXPENDITURES 2020-21 2020-21		EX	(PENDITURES	ADOPTED BUDGET 2021-22	DIFFERENCE BETWEEN (CURR-PREV)		
CLASSIFIED-OTH NON ACAD SALARIES								
2100 - Noninstructional Salaries, Regular 2300 - Short-Term, Hourly, Noninstr	\$	1,463,954 950,000	\$	1,477,834 1,243,498	\$ 2,899,004 592,962	\$	1,435,050 (357,038)	
2000 TOTAL CLASSIFIED-OTH NON ACAD SALARIES	\$	2,413,954	\$	2,721,332	\$ 3,491,966	\$	1,078,012	
EMPLOYEE BENEFITS								
3200 - PERS 3300 - OASDI/Medicare 3400 - Health and Welfare Benefits 3500 - State Unemployment Insurance 3600 - Workers' Compensation Insurance 3800 - Alternative Retirement Plan	\$	451,384 174,993 190,069 1,231 35,815 5,300	\$	511,339 196,784 190,051 1,363 40,616 3,712	\$ 739,069 251,487 448,377 1,747 52,731 7,453	\$	287,685 76,494 258,308 516 16,916 2,153	
3000 TOTAL EMPLOYEE BENEFITS	\$	858,792	\$	943,865	\$ 1,500,864	\$	642,072	
SUPPLIES AND MATERIALS								
4500 - Noninstr Supplies and Materials	\$	235,236	\$	60,209	\$ 111,857	\$	(123,379)	
4000 TOTAL SUPPLIES AND MATERIALS	\$	235,236	\$	60,209	\$ 111,857	\$	(123,379)	
OTHER OPERATING EXPENSES AND SRVS								
5500 - Utilities and Housekeeping Services 5600 - Contracts, Rents, Leases, Repairs 5700 - Legal, Elections and Audit Expenses 5800 - Other Services and Expenses	\$	10,000 736,076 539,378 4,230,002	\$	232,200 - 37,390	\$ 10,000 533,876 346,548 90,162	\$	(202,200) (192,830) (4,139,840)	
5000 TOTAL OTHER OPERATING EXPENSES AND SRVS	\$	5,515,456	\$	269,590	\$ 980,586	\$	(4,534,870)	
CAPITAL OUTLAY								
6100 - Sites and Site Improvements 6200 - Buildings 6400 - Equipment	\$	62,095,132 107,424,482 7,601,240	\$	48,473,386 31,705,120 1,318,390	\$ 28,216,986 65,534,414 815,727	\$	(33,878,146) (41,890,068) (6,785,513)	
6000 TOTAL CAPITAL OUTLAY	\$	177,120,854	\$	81,496,896	\$ 94,567,127	\$	(82,553,727)	
1000 - 7000 TOTAL EXPENDITURES	\$	186,144,292	\$	85,491,892	\$ 100,652,400	\$	(85,491,892)	
FUND BALANCES								
792022 - Restricted Fund Bal-BAN Project 792023 - Restricted Fund Bal-BAN Interest	\$	- 8,124,864	\$	100,652,400 5,771,341	\$ - 6,771,341	\$	(1,353,523)	
7900 TOTAL FUND BALANCES	\$	8,124,864	\$	106,423,741	\$ 6,771,341	\$	(1,353,523)	
TOTAL EXPENDITURES PLUS FUND BALANCE	\$	194,269,156	\$	191,915,633	\$ 107,423,741	\$	(86,845,415)	

## MT. SAN ANTONIO COLLEGE 71 - ASSOCIATED STUDENT TRUST FUND REVENUES

	ACCOUNT DESCRIPTION	ADOPTED BUDGET 2020-21	ACTUAL INCOME 2020-21	ADOPTED BUDGET 2021-22
CURRENT ASSETS				
71000-000000-9110-000000 71000-000000-9200-000000	Cash and Cash Equivalent Accounts Receivable	\$ 2,409,919 12,856	\$ 2,409,919 12,856	\$ 2,631,573 3,571
TOTAL CURRENT ASSETS		\$ 2,422,775	\$ 2,422,775	\$ 2,635,144
CURRENT LIABILITIES				
71000-000000-9500-000000	Accounts Payable	\$ 4,908	\$ 4,908	\$ 23,036
TOTAL CURRENT LIABILITIE	s	\$ 4,908	\$ 4,908	\$ 23,036
TOTAL NET BEGINNING BAL	ANCE	\$ 2,417,867	\$ 2,417,867	\$ 2,612,108
	CLASSIFICATION OF REVENUES			
8800 - LOCAL REVENUES				
71000-000000-886000-000000 71000-000000-886200-000000 71000-000000-888500-000000 71000-000000-888510-000000 71000-000000-888520-000000	Interest and Investment Income Fair Value Investment Income Other Student Fees and Charges Exemption-Student Activity Fee Non Payment-Student Activity Fee	\$ 46,844 - 481,598 - -	\$ 17,207 (14,848) 507,034 (2,299) (56,166)	\$ 17,207 - 452,834 - -
TOTAL 8800 - LOCAL REVEN	UES	\$ 528,442	\$ 450,928	\$ 470,041
TOTAL REVENUES		\$ 528,442	\$ 450,928	\$ 470,041
8900 - OTHER FINANCING SOU	RCES			
71000-800000-898001-000000	Interfund Transfers-In - HEERF Inst	\$ -	\$ 98,923	\$ -
TOTAL 8900 - OTHER FINANC	CING SOURCES	\$ 	\$ 98,923	\$ <u> </u>
TOTAL REVENUES & OTHER	FINANCING SOURCES	\$ 528,442	\$ 549,851	\$ 470,041
TOTAL REVENUES, OTHER F & NET BEGINNING BALANCE		\$ 2,946,309	\$ 2,967,718	\$ 3,082,149

# MT. SAN ANTONIO COLLEGE 71 - ASSOCIATED STUDENT TRUST FUND EXPENDITURES

DESCRIPTION OF EXPENDITURE	ADOPTED BUDGET 2020-21	EXP	ACTUAL ENDITURES 2020-21	ADOPTED BUDGET 2021-22	В	FERENCE ETWEEN RR-PREV)
CLASSIFIED-OTH NON ACAD SALARIES						
2100 - Noninstructional Salaries, Regular 2300 - Short-Term, Hourly, Noninstr	\$ 70,374 18,586	\$	70,374 7,250	\$ 72,206 18,586	\$	1,832 -
2000 TOTAL CLASSIFIED-OTH NON ACAD SALARIES	\$ 88,960	\$	77,624	\$ 90,792	\$	1,832
EMPLOYEE BENEFITS						
3200 - PERS 3300 - OASDI/Medicare 3400 - Health and Welfare Benefits 3500 - State Unemployment Insurance 3600 - Workers' Compensation Insurance 3800 - Alternative Retirement Plan	\$ 14,567 5,661 22,310 44 1,326 558	\$	14,567 5,320 22,321 36 1,157 53	\$ 16,542 5,802 22,367 45 1,371 558	\$	1,975 141 57 1 45
3000 TOTAL EMPLOYEE BENEFITS	\$ 44,466	\$	43,454	\$ 46,685	\$	2,219
SUPPLIES AND MATERIALS						
4500 - Noninstr Supplies and Materials 4700 - Food Supplies	\$ 35,520 20,950	\$	17,172 1,342	\$ 35,520 20,950	\$	-
4000 TOTAL SUPPLIES AND MATERIALS	\$ 56,470	\$	18,514	\$ 56,470	\$	
OTHER OPERATING EXPENSES AND SRVS						
<ul><li>5100 - Contracts for Personal Services</li><li>5200 - Travel and Conference Expenses</li><li>5300 - Dues and Memberships</li><li>5600 - Contracts, Rents, Leases, Repairs</li><li>5800 - Other Services and Expenses</li></ul>	\$ 10,050 108,450 120 6,450 210,078	\$	5,500 20,190 120 1,079 175,201	\$ 17,050 119,950 120 6,450 223,878	\$	7,000 11,500 - - 13,800
5000 TOTAL OTHER OPERATING EXPENSES AND SRVS	\$ 335,148	\$	202,090	\$ 367,448	\$	32,300
CAPITAL OUTLAY						
6300 - Library Books 6400 - Equipment	\$ 8,500 13,000	\$	4,882 9,046	\$ 8,500 13,000	\$	-
6000 TOTAL CAPITAL OUTLAY	\$ 21,500	\$	13,928	\$ 21,500	\$	-
1000 - 7000 TOTAL EXPENDITURES	\$ 546,544	\$	355,610	\$ 582,895	\$	36,351

# MT. SAN ANTONIO COLLEGE 71 - ASSOCIATED STUDENT TRUST FUND EXPENDITURES

DESCRIPTION OF EXPENDITURE	ADOPTED BUDGET 2020-21	EXPENDITURES BU		ADOPTED BUDGET 2021-22		В	FERENCE ETWEEN JRR-PREV)
FUND BALANCES							
792024 - Restr Fund Bal-Associated Students	\$ 1,830,889	\$	2,043,232	\$	1,771,744	\$	(59,145)
792025 - Restricted Fund Bal-Emergency Fund	250,000		250,000		250,000		-
792026 - Restricted Fund Bal-Student Center	318,876		318,876		477,510		158,634
7900 TOTAL FUND BALANCES	\$ 2,399,765	\$	2,612,108	\$	2,499,254	\$	99,489
TOTAL EXPENDITURES PLUS FUND BALANCE	\$ 2,946,309	\$	2,967,718	\$	3,082,149	\$	135,840

# MT. SAN ANTONIO COLLEGE 72 - STUDENT REPRESENTATION FEE TRUST FD REVENUES

	ACCOUNT DESCRIPTION	В	OOPTED UDGET 2020-21	ACTUAL INCOME 2020-21	В	DOPTED SUDGET 2021-22
CURRENT ASSETS						
72000-000000-9110-000000 72000-000000-9200-000000	Cash and Cash Equivalent Accounts Receivable	\$	78,447 313	\$ 78,447 313	\$	114,578 940
TOTAL CURRENT ASSETS		\$	78,760	\$ 78,760	\$	115,518
CURRENT LIABILITIES						
72000-000000-9500-000000	Accounts Payable	\$	360	\$ 360	\$	-
TOTAL CURRENT LIABILITIE	s	\$	360	\$ 360	\$	
TOTAL NET BEGINNING BAL	ANCE	\$	78,400	\$ 78,400	\$	115,518
	CLASSIFICATION OF REVENUES					
8800 - LOCAL REVENUES						
72000-000000-886000-000000 72000-000000-886200-000000 72000-000000-888400-000000 72000-000000-888410-000000	Interest Income Fair Value Investment Income Student Representation Fee Exemption-Stud Representation Fee	\$	1,000 - 28,000 -	\$ 637 (646) 71,276 (134)	\$	500 - 71,000 -
TOTAL 8800 - LOCAL REVEN	UES	\$	29,000	\$ 71,133	\$	71,500
TOTAL REVENUES		\$	29,000	\$ 71,133	\$	71,500
TOTAL REVENUES & NET BE	EGINNING BALANCE	\$	107,400	\$ 149,533	\$	187,018

## MT. SAN ANTONIO COLLEGE 72 - STUDENT REPRESENTATION FEE TRUST FD EXPENDITURES

DESCRIPTION OF EXPENDITURE		ADOPTED BUDGET 2020-21		BUDGET		BUDGET EXPENDITURES		BUDGET EXPENDITURES BUDGET		BUDGET		BUDGET		FERENCE ETWEEN RR-PREV)
SUPPLIES AND MATERIALS							(30							
4500 - Noninstr Supplies and Materials 4700 - Food Supplies	\$	1,000 1,000	\$	5,734 225	\$	1,000 1,000	\$	-						
4000 TOTAL SUPPLIES AND MATERIALS	\$	2,000	\$	5,959	\$	2,000	\$							
OTHER OPERATING EXPENSES AND SRVS														
5200 - Travel and Conference Expenses 5600 - Contracts, Rents, Leases, Repairs	\$	17,237 -	\$	400 5,000	\$	17,237 -	\$	-						
5800 - Other Services and Expenses		9,000		22,656		51,763		42,763						
5000 TOTAL OTHER OPERATING EXPENSES AND SRVS	\$	26,237	\$	28,056	\$	69,000	\$	42,763						
1000 - 7000 TOTAL EXPENDITURES	\$	28,237	\$	34,015	\$	71,000	\$	42,763						
FUND BALANCES														
792027 - Restr Fund Bal-Stud Representation	\$	79,163	\$	115,518	\$	116,018	\$	36,855						
7900 TOTAL FUND BALANCES	\$	79,163	\$	115,518	\$	116,018	\$	36,855						
TOTAL EXPENDITURES PLUS FUND BALANCE	\$	107,400	\$	149,533	\$	187,018	\$	79,618						

#### MT. SAN ANTONIO COLLEGE 74 - STUDENT FINANCIAL AID TRUST FUND REVENUES

ACCOUNT DESCRIPTION		ADOPTED BUDGET 2020-21		ACTUAL INCOME 2020-21	,	ADOPTED BUDGET 2021-22
Cash and Cash Equivalent Accounts Receivable	\$	64,726 324,563	\$	64,726 324,563	\$	2,278,134 -
	\$	389,289	\$	389,289	\$	2,278,134
Accounts Payable Due To Other Funds Deferred Revenue	\$	19,021 324,564 38,377	\$	19,021 324,564 38,377	\$	(118,924) - 2,391,731
s	\$	381,962	\$	381,962	\$	2,272,807
TOTAL NET BEGINNING BALANCE		7,327	\$	7,327	\$	5,327
CLASSIFICATION OF REVENUES						
CARES Act Emergency Grant 19/20 CRRSAA Emergency Stud Grant 20/21 PELL 19/20 PELL 20/21 PELL 21/22 FSEOG 19/20 FSEOG 20/21 FSEOG 21/22 Direct Loans-Subsidized 20/21 Direct Loans-Unsubsidized 20/21 Direct Loans-Unsubsidized 21/22 Direct Loans Parent Plus 20/21 Direct Loans Parent Plus 21/22	\$	380 - 3,000,000 43,000,000 - 999,999 - 800,000 - 450,000 - 80,000 - 48,330,379	\$	294,500 8,581,950 2,891,043 35,268,734 - (2,325) 1,727,886 - 356,677 - 439,826 - 10,828 -	\$ \$	31,780 30,360,121 3,000,000 42,000,000 - 971,633 - 600,000 - 400,000 - 50,000
CAL Grants 19/20 CAL Grants 20/21 CAL Grants 21/22 CAL Grants 19/20 CAL Grants 20/21 CAL Grants 21/22 CAL Grants 19/20 CAL Grants 19/20 CAL Grants 20/21 CAL Grants 20/21 CAL Grants 21/22	\$	200,000 4,500,000 - 10,000 150,000 - 2,250 5,000	\$	204,424 4,451,709 - 1,094 228,349 - 2,250 9,750	\$	250,000 4,500,000 - 10,000 200,000 - 5,000
	Cash and Cash Equivalent Accounts Receivable  Accounts Payable Due To Other Funds Deferred Revenue  S  ANCE  CLASSIFICATION OF REVENUES  CARES Act Emergency Grant 19/20 CRRSAA Emergency Stud Grant 20/21 PELL 19/20 PELL 20/21 PELL 21/22 FSEOG 19/20 FSEOG 20/21 FSEOG 20/21 FSEOG 21/22 Direct Loans-Subsidized 20/21 Direct Loans-Unsubsidized 21/22 Direct Loans-Unsubsidized 21/22 Direct Loans Parent Plus 20/21 Direct Loans Parent Plus 21/22 ENUES  CAL Grants 19/20 CAL Grants 20/21 CAL Grants 20/21 CAL Grants 21/22 CAL Grants 19/20 CAL Grants 19/20 CAL Grants 21/22 CAL Grants 19/20	Cash and Cash Equivalent Accounts Receivable  Accounts Payable Due To Other Funds Deferred Revenue  S  ANCE  CLASSIFICATION OF REVENUES  CARES Act Emergency Grant 19/20 CRRSAA Emergency Stud Grant 20/21 PELL 19/20 PELL 20/21 PELL 21/22 FSEOG 19/20 FSEOG 20/21 FSEOG 20/21 FSEOG 20/21 Direct Loans-Subsidized 20/21 Direct Loans-Unsubsidized 21/22 Direct Loans-Unsubsidized 21/22 Direct Loans Parent Plus 20/21 Direct Loans Parent Plus 20/21 Direct Loans Parent Plus 21/22 ENUES  \$  CAL Grants 19/20 CAL Grants 20/21 CAL Grants 20/21 CAL Grants 21/22 CAL Grants 19/20 CAL Grants 20/21	ACCOUNT DESCRIPTION       2020-21         Cash and Cash Equivalent Accounts Receivable       \$ 44,726         Accounts Payable Due To Other Funds Deferred Revenue       324,564         Deferred Revenue       38,377         S       \$ 381,962         ANCE       \$ 7,327         CLASSIFICATION OF REVENUES         CARES Act Emergency Grant 19/20 CRRSAA Emergency Stud Grant 20/21 PELL 19/20 3,000,000 PELL 20/21 43,000,000 PELL 20/21 999,999 PSEOG 20/21 999,999 PSEOG 20/21 999,999 PSEOG 20/21 999,999 PSEOG 20/21 999,999 PSEOG 20/22 Direct Loans-Subsidized 20/21 800,000 Direct Loans-Unsubsidized 21/22 Direct Loans-Unsubsidized 21/22 Direct Loans Parent Plus 20/21 80,000 Direct Loans Parent Plus 20/21 80,000 Direct Loans Parent Plus 20/21 80,000 CAL Grants 20/21 450,000 CAL Grants 20/21 70,000 CAL Grants 20/21 70,000 CAL Grants 20/21 70,000 CAL Grants 20/21 70,000 CAL Grants 21/22 70 CAL Grants 20/21 70 CAL Grants 20/21 70 CAL Grants 20/21 70 CAL Grants 20/21 70 CAL Grants 20/21 70 CAL Grants 20/21 70 CAL Grants 20/21 70 CAL Grants 20/21 70 CAL Grants 20/21 70 CAL Grants 20/21 70 CAL Grants 20/21 70 CAL Grants 20/21 70 CAL Grants 20/21 70 CAL Grants 20/21 70 CAL Grants 20/21 70 CAL Grants 20/21 70 CAL Grants	Cash and Cash Equivalent   \$ 64,726   \$ 324,563   \$ 389,289   \$	Accounts Payable \$ 19,021 \$ 19,021 \$ 19,021 Due To Other Funds 324,564 324,564 324,564 Deferred Revenue 38,377 38,377 \$ 38,377 \$ 383,77 \$	Cash and Cash Equivalent   \$ 64,726   \$ 64,726   \$ 324,563   \$ 324,563   \$ 324,563   \$ 324,563   \$ 324,563   \$ 324,563   \$ 389,289   \$ \$

#### MT. SAN ANTONIO COLLEGE 74 - STUDENT FINANCIAL AID TRUST FUND REVENUES

	ACCOUNT DESCRIPTION	ADOPTED BUDGET 2020-21		ACTUAL INCOME 2020-21		ADOPTED BUDGET 2021-22
8600 - STATE REVENUES (con	tinued)					
74508-906200-862900-732000 74521-906205-862900-732000 74511-906210-862900-732000	Emergency Aid Dreamers Grant 17/18 Emergency Financial Assist 20/21 Disaster Relief Emergency SFA 20/21	\$	23,252 - -	\$ 23,252 289,900 286,356	\$	- 2,213,754 -
TOTAL 8600 - STATE REVEN	UES	\$	4,890,502	\$ 5,497,084	\$	7,188,754
TOTAL REVENUES		\$	53,220,881	\$ 55,066,203	\$	84,602,288
8900 - OTHER FINANCING SOU	RCES					
74121-902000-898001-732000 74122-902000-898001-732000 74420-903510-898001-732000 74420-903511-898001-732000 74441-903512-898001-732000 74452-906550-898001-732000 74460-906550-898001-732000	Interfund Transfers-In FSEOG 20/21 Interfund Transfers-In FSEOG 21/22 Interfund Transfers-In CARES Act Interfund Transfers-In CARES-Child Dev Interfund Transfers-In HERRF Interfund Transfers-In Student Success Interfund Transfers-In Student Success	\$	333,333 - 50,000 - - - 135,281	\$ 177,065 11,616 492,600 - 135,059	\$	323,878 - - - 3,855,298 -
74461-906550-898001-732000 74854-909814-898001-732000	Interfund Transfers-In Student Success Interfund Transfers-In President		3,046,224	3,195,224 2,500		-
TOTAL 8900 - OTHER FINANC	CING SOURCES	\$	3,564,838	\$ 4,014,064	\$	4,179,176
TOTAL REVENUES & OTHER	FINANCING SOURCES	\$	56,785,719	\$ 59,080,267	\$	88,781,464
TOTAL REVENUES, OTHER F & NET BEGINNING BALANCE	•	\$	56,793,046	\$ 59,087,594	\$	88,786,791

## MT. SAN ANTONIO COLLEGE 74 - STUDENT FINANCIAL AID TRUST FUND EXPENDITURES

DESCRIPTION OF EXPENDITURE	ADOPTED BUDGET 2020-21	ACTUAL EXPENDITURES 2020-21			ADOPTED BUDGET 2021-22		IFFERENCE BETWEEN URR-PREV)
OTHER OUTGO							
7500 - Student Financial Aid	\$ 56,785,719	\$	59,080,267	\$	88,781,464	\$	31,995,745
7000 TOTAL OTHER OUTGO	\$ 56,785,719	\$	59,080,267	\$	88,781,464	\$	31,995,745
1000 - 7000 TOTAL EXPENDITURES	\$ 56,785,719	\$	59,080,267	\$	88,781,464	\$	31,995,745
FUND BALANCES							
795005 - Unassigned FB-Student Financial Aid	\$ 7,327	\$	7,327	\$	5,327	\$	(2,000)
7900 TOTAL FUND BALANCES	\$ 7,327	\$	7,327	\$	5,327	\$	(2,000)
TOTAL EXPENDITURES PLUS FUND BALANCE	\$ 56,793,046	\$	59,087,594	\$	88,786,791	\$	31,993,745

## MT. SAN ANTONIO COLLEGE 75 - SCHOLARSHIP AND LOAN TRUST FUND REVENUES

	ACCOUNT DESCRIPTION	E	DOPTED BUDGET 2020-21	ACTUAL INCOME 2020-21	1	ADOPTED BUDGET 2021-22
CURRENT ASSETS						
75000-000000-9110-000000 75000-000000-9200-000000	Cash and Cash Equivalent Accounts Receivable	\$	366,684 29,794	\$ 366,684 29,794	\$	408,863 25,929
TOTAL CURRENT ASSETS		\$	396,478	\$ 396,478	\$	434,792
CURRECT LIABILITIES						
75000-000000-9520-000000 75000-000000-9560-000000	Accounts Payable Amount Held in Trust for Loans	\$	725 104,457	\$ 725 104,457	\$	1,678 109,457
TOTAL CURRENT LIABILITIES	3	\$	105,182	\$ 105,182	\$	111,135
TOTAL NET BEGINNING BALA	ANCE	\$	291,296	\$ 291,296	\$	323,657
	CLASSIFICATION OF REVENUES					
8800 - LOCAL REVENUES						
75000-910000-882000-732000 75000-910000-882001-732000 75387-910000-882000-732000 75805-910000-882000-732000 75806-910000-882000-732000 75808-910000-882000-732000 75810-910000-882000-732000 75848-910000-882000-732000 75918-910000-882000-732000 75919-910000-882000-732000 75922-910000-882000-732000	Contrib, Gifts, Grants, Endowment Contributions Mt. SAC Foundation Contributions, AS Student Book Sch Contributions, AS Dexter MacB Leader Contributions, AS Mark Minor Memorial Contributions, AS Leadership/Svs Sch Contributions, AS Sphia B Clarke Per. Contributions, AS STEM Scholarship Contributions, AS Inter Club Council Serv Contributions, AS Music Contributions, AS Stud Distinction Sch Contributions, AS Dream Scholarship Contributions, AS Cross Cultural Scholar	\$	700,000 26,250 4,000 4,000 3,000 4,000 2,000 5,000 20,000 10,000 4,000	\$ 345,776 439,710 - - - - - - - -	\$	850,000 26,250 4,000 4,000 3,000 4,000 2,000 3,000 5,000 20,000 10,000 5,000
75990-910000-882000-732000 75000-000000-886200-732000	Contributions, AS P. Maynard Scholar Fair Value Investment Income		4,000 -	(2,307)		4,000
TOTAL 8800 - LOCAL REVENU	JES	\$	790,250	\$ 783,179	\$	940,250
TOTAL REVENUES		\$	790,250	\$ 783,179	\$	940,250
8900 - OTHER FINANCING						
75979-910000-898001-732000	Interfund Transfers-In	\$	-	\$ 2,500	\$	-
TOTAL 8900 - OTHER FINANC	ING SOURCES	\$		\$ 2,500	\$	-
TOTAL REVENUES & OTHER	FINANCING SOURCES	\$	790,250	\$ 785,679	\$	940,250
TOTAL REVENUES, OTHER FI & NET BEGINNING BALANCE	NANCING SOURCES,	\$	1,081,546	\$ 1,076,975	\$	1,263,907

## MT. SAN ANTONIO COLLEGE 75 - SCHOLARSHIP AND LOAN TRUST FUND EXPENDITURES

DESCRIPTION OF EXPENDITURE	ADOPTED BUDGET 2020-21	EX	ACTUAL PENDITURES 2020-21	ADOPTED BUDGET 2021-22	В	FERENCE ETWEEN JRR-PREV)
OTHER OUTGO						
7600 - Other Student Aid	\$ 1,081,546	\$	753,318	\$ 1,263,907	\$	182,361
7000 TOTAL OTHER OUTGO	\$ 1,081,546	\$	753,318	\$ 1,263,907	\$	182,361
1000 - 7000 TOTAL EXPENDITURES	\$ 1,081,546	\$	753,318	\$ 1,263,907	\$	182,361
FUND BALANCES						
792028 - Restricted Fund Balance- Scholarships and Loans	\$ -	\$	323,657	\$ -	\$	-
7900 TOTAL FUND BLANCE	\$ -	\$	323,657	\$ -	\$	-
TOTAL EXPENDITURES PLUS FUND BALANCE	\$ 1,081,546	\$	1,076,975	\$ 1,263,907	\$	182,361

## MT. SAN ANTONIO COLLEGE 79 - OTHER TRUST FUNDS REVENUES

	ACCOUNT DESCRIPTION	В	DOPTED SUDGET 2020-21	ACTUAL INCOME 2020-21	В	DOPTED BUDGET 2021-22
CURRENT ASSETS						
79000-000000-9110-000000 79000-000000-9200-000000	Cash and Cash Equivalent Accounts Receivable	\$	428,385 92,500	\$ 428,385 92,500	\$	612,837 -
TOTAL CURRENT ASSETS		\$	520,885	\$ 520,885	\$	612,837
CURRENT LIABILITIES						
79000-000000-9520-000000	Accounts Payable	\$	10,741	\$ 10,741	\$	12,412
TOTAL CURRENT LIABILITIE	s	\$	10,741	\$ 10,741	\$	12,412
TOTAL NET BEGINNING BAL	ANCE	\$	510,144	\$ 510,144	\$	600,425
	CLASSIFICATION OF REVENUES					
8600 - STATE REVENUES						
79890-960140-869001-709000	Other State Rev-CalSTRS On-behalf	\$	-	\$ 19,503	\$	-
TOTAL 8600 - STATE REVEN	UES	\$	-	\$ 19,503	\$	-
8800 - LOCAL REVENUES						
79301-366100-882002-709000 79301-366100-884020-709000 79301-366100-884022-709000 79301-366100-884024-709000 79301-366100-885200-709000 79401-366200-882002-709000 79401-366200-884022-709000 79401-366200-884024-709000 79401-366200-885200-709000 79000-0000000-886200-0000000	Sponsorships, Cross Country Sales-Souvenir, Cross Country Sales-Entry Fees, Cross Country Sales-Advertising, Cross Country Booth Rental, Cross Country Sponsorships, Relays Sales-Entry Fees, Relays Sales-Advertising, Relays Booth Rental, Relays Fair Value Investment Income	\$	25,751 20,000 98,360 13,351 1,000 - 50,000 1,000	\$ - - - 55,000 - - - (3,458)	\$	30,000 82,000 98,360 13,351 2,770 40,000 70,000 3,000 2,500
TOTAL 8800 - LOCAL REVEN	UES	\$	209,462	\$ 51,542	\$	341,981
TOTAL REVENUES		\$	209,462	\$ 71,045	\$	341,981
8900 - OTHER FINANCING SOU	RCES_					
79301-366100-898001-731000 79401-366200-898001-731000	Interfund Transf-In - HEERF Inst Interfund Transf-In - HEERF Inst	\$	-	\$ 200,390 280,576	\$	-
TOTAL 8900 - OTHER FINANC	CING SOURCES	\$		\$ 480,966	\$	-
TOTAL REVENUES & OTHER	FINANCING SOURCES	\$	209,462	\$ 552,011	\$	341,981
TOTAL REVENUES, OTHER F & NET BEGINNING BALANCE		\$	719,606	\$ 1,062,155	\$	942,406

#### MT. SAN ANTONIO COLLEGE 79 - OTHER TRUST FUNDS EXPENDITURES

		ADOPTED BUDGET		ACTUAL EXPENDITURES		ADOPTED BUDGET		DIFFERENCE BETWEEN	
DESCRIPTION OF EXPENDITURE		2020-21		2020-21		2021-22	(Cl	JRR-PREV)	
CLASSIFIED-OTH NON ACAD SALARIES									
2100 - Noninstructional Salaries, Regular 2300 - Short-Term, Hourly, Noninstr	\$	166,175 62,000	\$	166,172 26,063	\$	170,992 71,000	\$	4,817 9,000	
2000 TOTAL CLASSIFIED-OTH NON ACAD SALARIES	\$	228,175	\$	192,235	\$	241,992	\$	13,817	
EMPLOYEE BENEFITS									
3100 - STRS 3200 - PERS	\$	26,676	\$	46,099 216	\$	28,763	\$	2,087	
3300 - OASDI/Medicare 3400 - Health and Welfare Benefits		4,699 17,363		3,063 17,371		5,151 17,411 122		452 48 7	
3500 - State Unemployment Insurance 3600 - Workers' Compensation Insurance 3800 - Alternative Retirement Plan		115 3,400 1,860		96 2,864 609		3,655 2,130		255 270	
3000 TOTAL EMPLOYEE BENEFITS	\$	54,113	\$	70,318	\$	57,232	\$	3,119	
SUPPLIES AND MATERIALS									
4500 - Noninstr Supplies and Materials 4700 - Food Supplies	\$	6,004 -	\$	2,837 46	\$	5,716 -	\$	(288)	
4000 TOTAL SUPPLIES AND MATERIALS	\$	6,004	\$	2,883	\$	5,716	\$	(288)	
OTHER OPERATING EXPENSES AND SRVS									
5100 - Contracts for Personal Services 5200 - Travel and Conference Expenses	\$	20,600	\$	2,872	\$	22,454 4,000	\$	1,854 4,000	
5600 - Contracts, Rents, Leases, Repairs 5800 - Other Services and Expenses		48,004 146,526		104,820 65,637		48,004 464,515		317,989	
5000 TOTAL OTHER OPERATING EXPENSES AND SRVS	\$	215,130	\$	173,329	\$	538,973	\$	323,843	
CAPITAL OUTLAY									
6400 - Equipment	\$	-	\$	22,965	\$	-	\$	-	
6000 TOTAL CAPITAL OUTLAY	\$	-	\$	22,965	\$	-	\$	-	
1000 - 7000 TOTAL EXPENDITURES	\$	503,422	\$	461,730	\$	843,913	\$	340,491	
FUND BALANCES									
794005 - Assigned Fund Bal-Mt SAC Cross Country 794005 - Assigned Fund Bal-Mt SAC Relays	\$	216,184	\$	316,414 284,011	\$	96,694 1,799	\$	(119,490) 1,799	
7900 TOTAL FUND BALANCES	\$	216,184	\$	600,425	\$	98,493	\$	(117,691)	
TOTAL EXPENDITURES PLUS FUND BALANCE	\$	719,606	\$	1,062,155	\$	942,406	\$	222,800	